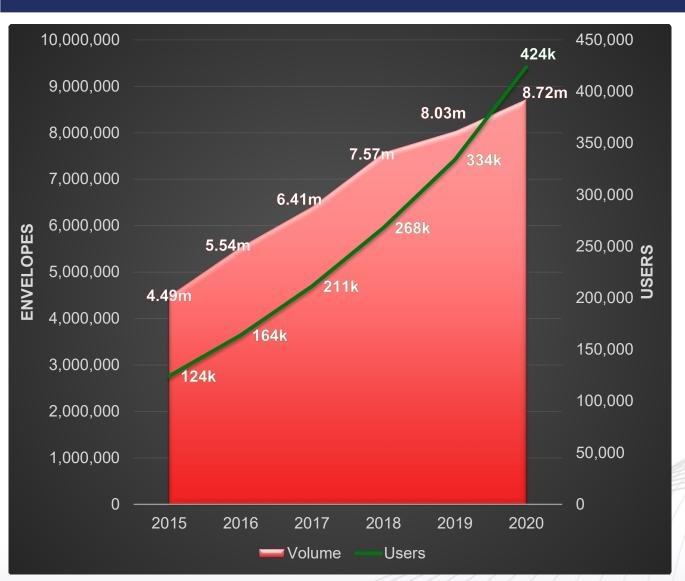


# **Status Update**

JCIT Meeting January 14, 2021

## Transaction and User Volume



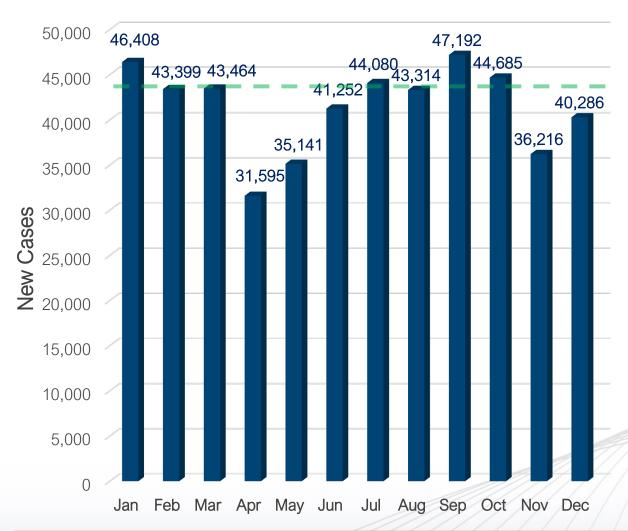


- Average user count increase is ~5k per month
- Average increase in filing volume is~100k per month
- Consistent growth in user count and filing volume contributed to criminal eFiling mandate

### Coronavirus Impact on Texas eFiling



#### **New Cases Filed**

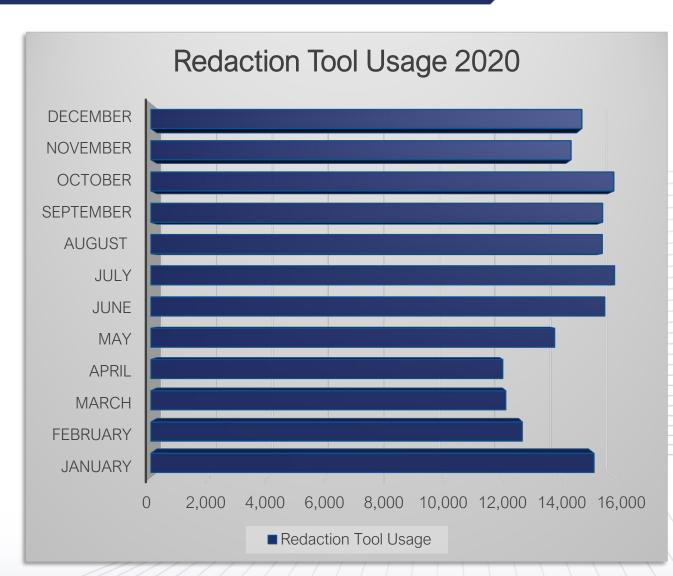


- Filing and case volume experienced a brief reduction, due to Coronavirus pandemic
- 27.3% reduction in new case filings in April
- Largest Case Volume Declines:
  - Tax Delinquency
  - Debt/Contract
  - Contract
- Case volumes recovered to pre-COVID volumes in July

## **Redaction Utilization**

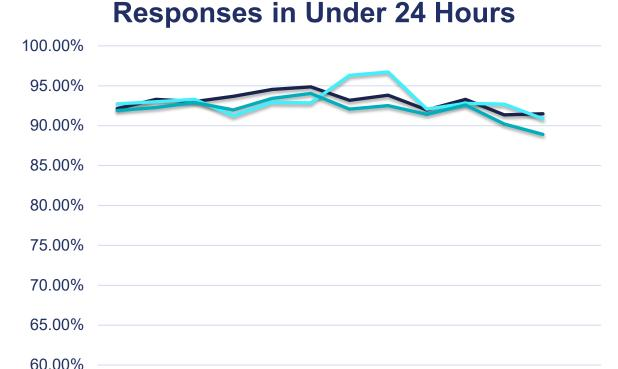


- Solution has been utilized ~350k times since launch
- Average utilization is over 14k per month
- Implemented by 3 EFSPs
  - ➢ eFileTexas
  - > FileTime
  - ➢ ProDoc



## Clerk Response Rates





Jan Feb Mar Apr May Jun Jul Aug Sep Oct Nov Dec

**—**2018 **—**2019 **—**2020

- Clerks continue to review filings in a timely manner
- 92.02% of filings are processed in under
  24 hours in 2020
- Increase of 1.5% in filings processed in under 24 hours, since 2017
- Marginal difference between integrated and non-integrated

55.00%

50.00%

## Return for Correction Rates – Last 6 Months



- Return for Correction rates under 6% across the state
  - National average is ~8%
- Filers and Clerks alike, are comfortable with the e-filing process



# TX E-Filing: JP



#### **Summary**

- 145 precincts across
  33 counties are live
- 12 active engagements
- 4 engagements pending

#### Legend



Live Not Live

Note: Not all live counties are live with all precincts

Hartley

Pecos

Brewster

Val Verde

Jeff Davis

## JP E-Filing Volume



#### 82,000 Filings Per **Month Average**

- **Active Engagements:**Dallas JP 4-1

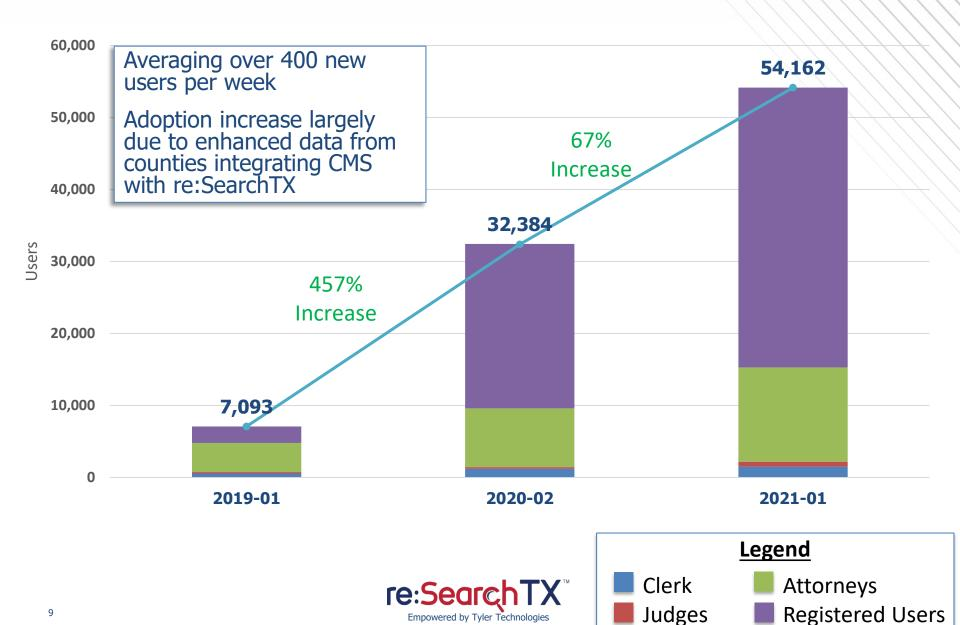
  - Hays
  - McLennan
  - Scurry JP 1 & 2
  - Bexar
  - Freestone JP1
  - Hopkins
  - Taylor JP2
  - Brázoria JP 3-2
  - Harrison JP3
  - Hunt JPs
  - Walker JP 4

### **Future Engagements:**

- Morris
- Hood
- Waller
- Medina



### re:SearchTX User Adoption



Empowered by Tyler Technologies

### **Integrations Update**

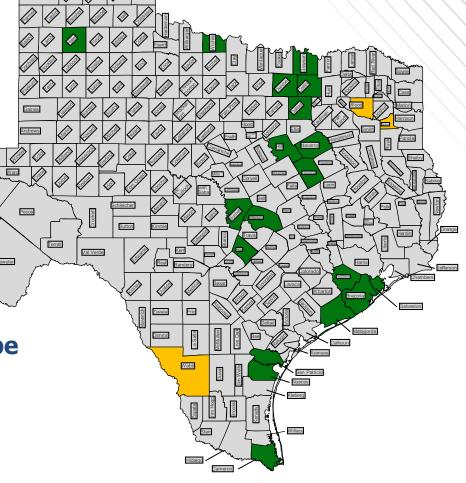
### **Summary**

- **21 counties live** with CMS integration with re:SearchTX
  - Account for over 30% of Texas population
- 3 counties working to establish the CMS integration
  - Gregg, Webb and Wood
  - Account for 1.5% of Texas population
- 2 notable verbal commitments

  - Travis County (4.4%) Bexar County (6.8%)

**Judgments and Orders continue to be** the #1 request from users

Integrations will address this challenge



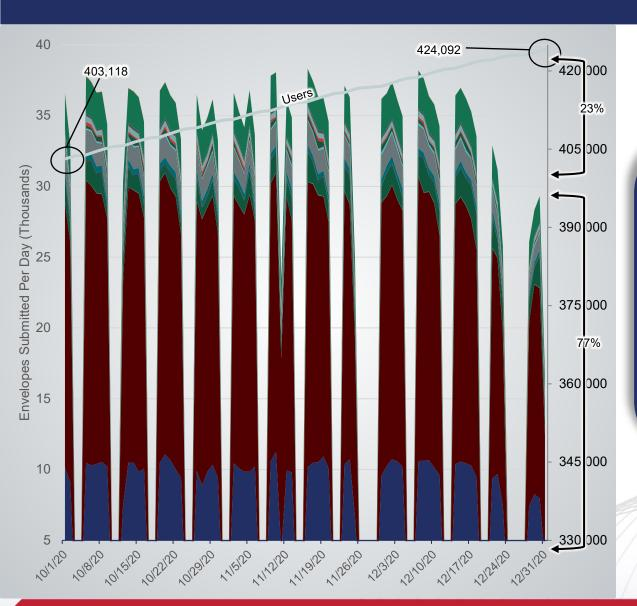




# **Appendix**

## Transaction Volume: 10/1/2020 to 12/31/2020



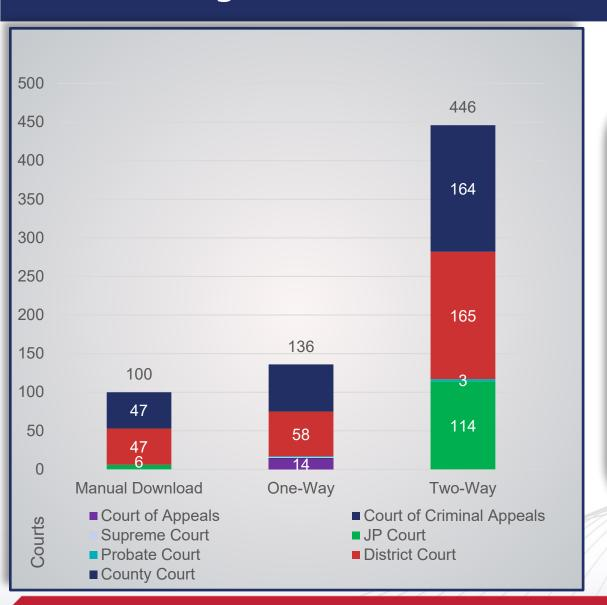


#### **Summary**

- Over 424k user accounts created to-date
- EFM currently receiving ~35,000 envelopes per day
- State filing portal accounts for 77% of transactions; remaining 223% stem from commercial EFSP submissions

## **CMS Integration Status**





#### **Summary**

- 82% of offices live on eFileTexas are integrated w/ their Case Management Systems (550 out of 673)
- Integration progress being made with CMS vendors:
  - 6 CMS vendors have established One-Way integration
  - 7 CMS vendors have established Two-Way integration

## Clerk Response Rates – Last 3 Months



### **Responses in Under 24 Hours**



- Response rates are similar between courts of different sizes
- In 2020, over 92% of all filings were accepted/returned for correction within 24 hours of submission