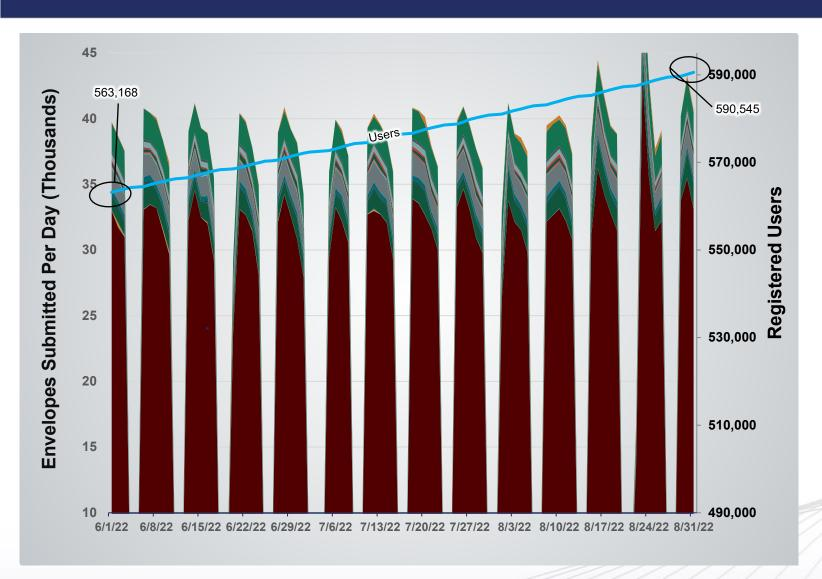


Status Update

JCIT Meeting September 09, 2022

Transaction Volume: 6/1/22 to 8/31/22



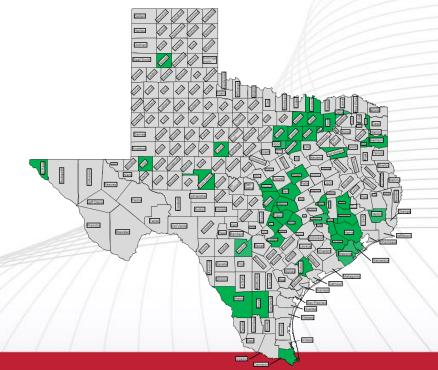


Program Continues to Thrive

- 590k+ user accounts created to date
- Avg ~48K filings and ~\$1.2M fees processed daily

JP Update

- 168 precincts across 44 counties live
- 9 active/pending engagements



Redaction Utilization

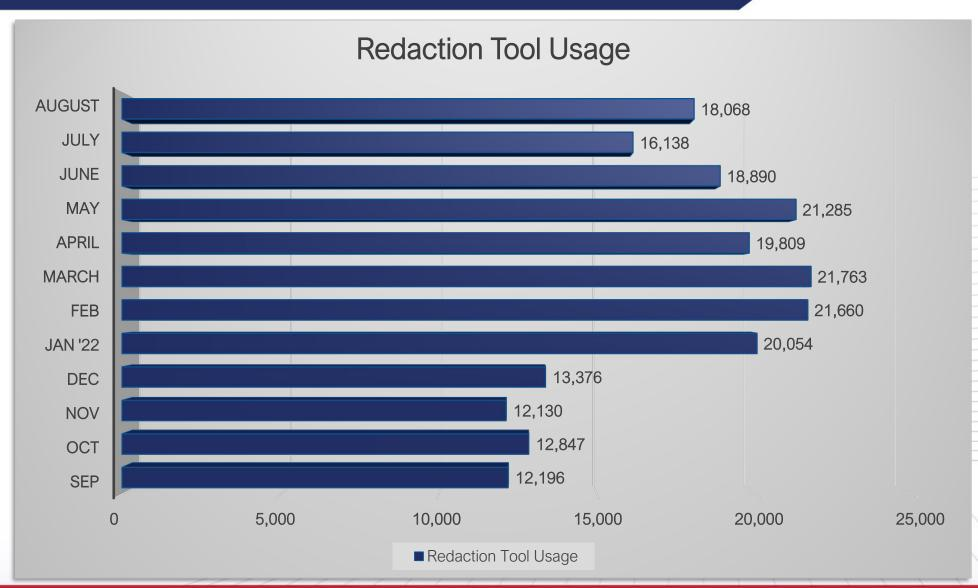


Solution has been utilized over half a million times

Over 20k monthly utilization average

> 57+% increase from 2021

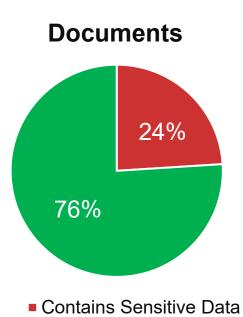
Redaction Tool **used**on only 1% of
documents in August

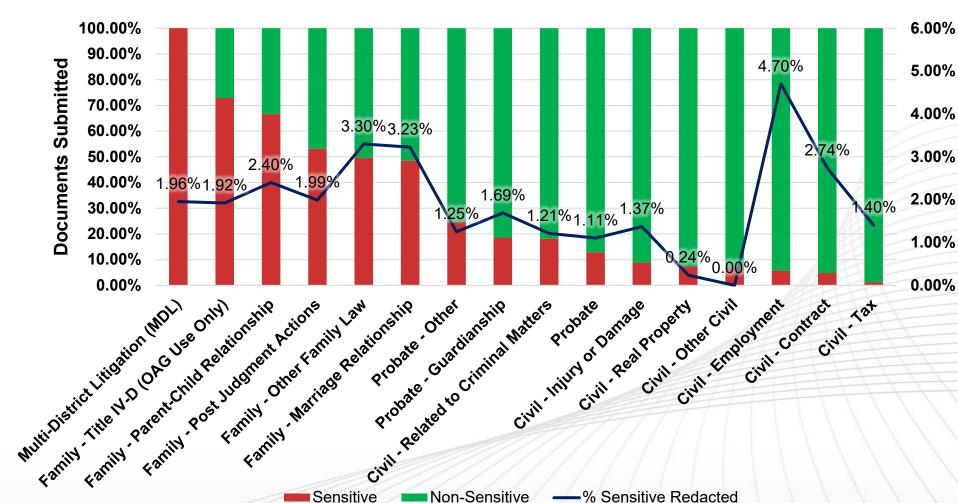


Document Security Breakdown



Anything marked as contains sensitive data is restricted in re:SearchTX





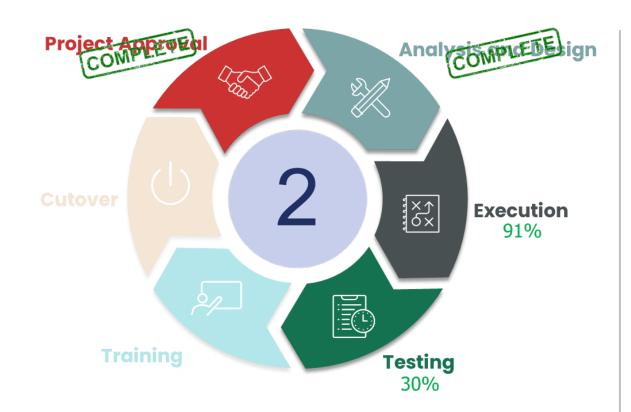
Non-Sensitive

*Does not include criminal

Sensitive

eFileTexas 2.0 – Progress Update





- * 9/15/22 Cycle 2 EFM updates (v2022.1) deployed to Stage
- **❖ 10/11/22 Begin Cycle 2 User Acceptance Testing**

General Updates

- ❖ 8/20/22 eFileTexas Production EFM successfully migrated to AWS GovCloud
- ❖ 9/1/22 new eFileTexas 2.0 contractual SLRs went into effect
- ❖ eFileTexas Service Status Dashboard is now live: Click here to check it out!
 - ❖ Future iterations will continue to build this tool out further



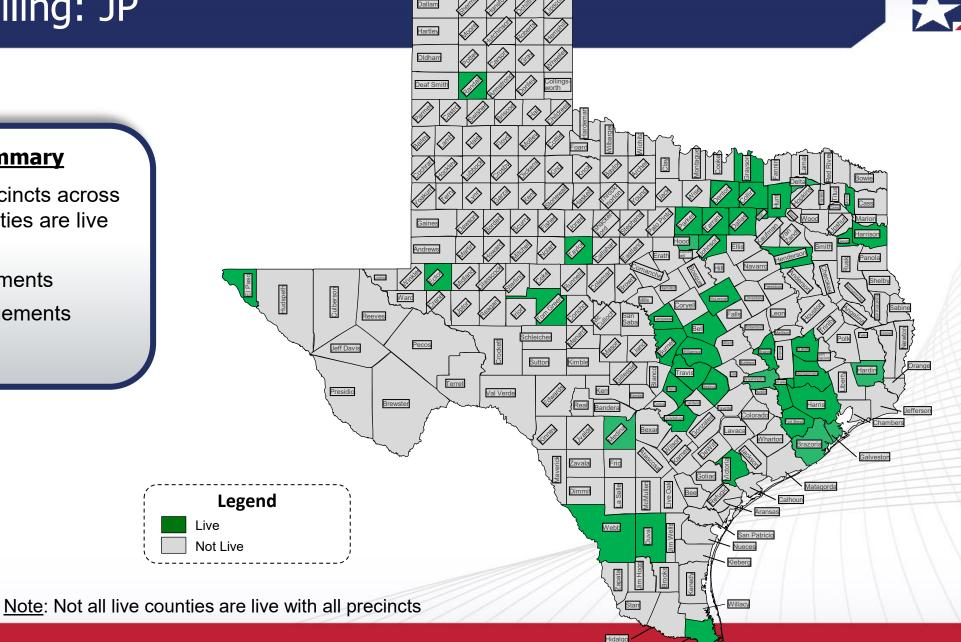
Appendix

TX E-Filing: JP



Summary

- 168 precincts across 44 counties are live
- 9 active engagements
- 2 engagements pending

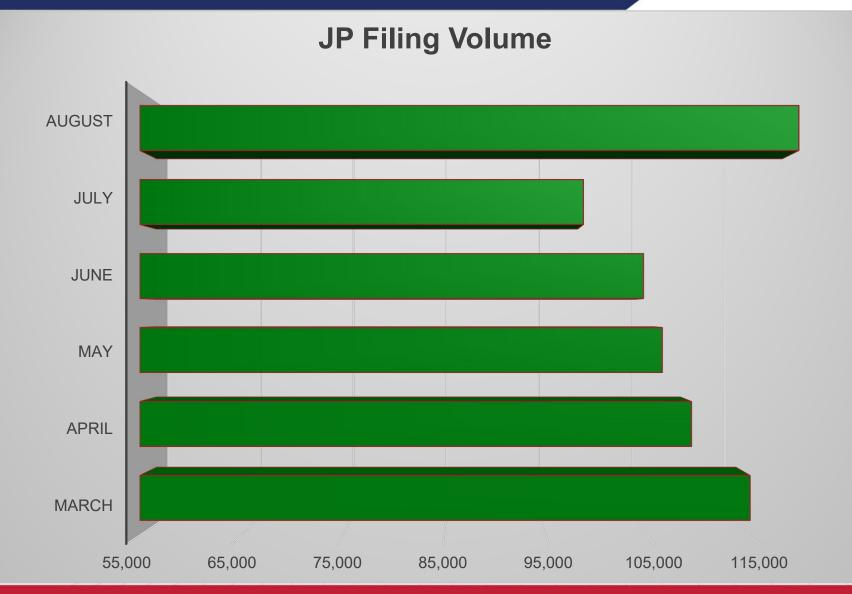


JP E-Filing Volume



Summary

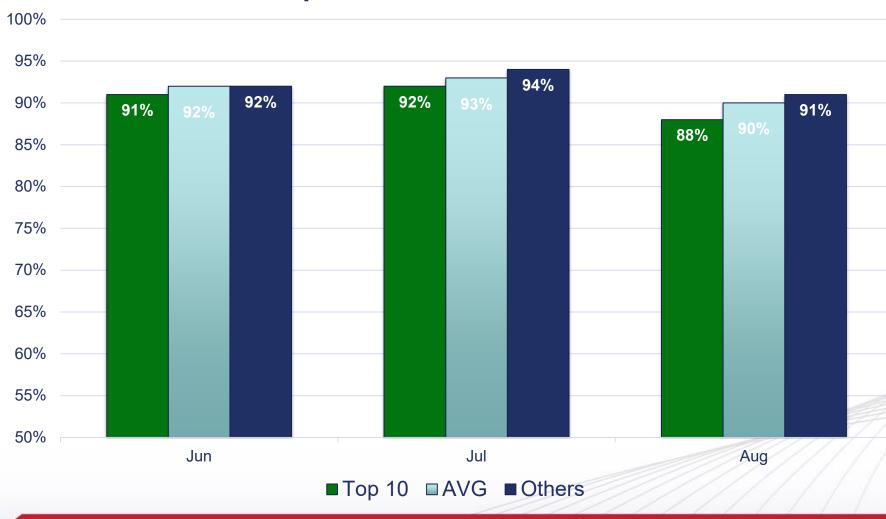
- 110,000 Filings Per Month Average
- Active Engagements:
 - Freestone JP1
 - Chambers JP
 - Bexar JP
 - Dallas JP3-2
 - Milam JP1
 - Brown JP 1-4
 - Ector JP3
 - Lamar JP 5-1, 5-2
 - Smith JP 1-5
- Future Engagements:
 - Rockwall JP 4
 - Nueces JP 2-2



Clerk Response Rates – Last 3 Months



Responses in Under 24 Hours

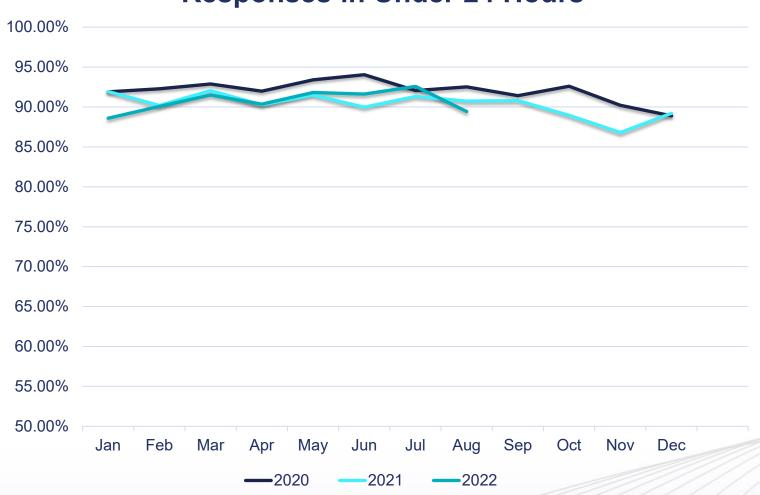


- Response rates are similar between courts of different sizes
- In 2022, 92% of all filings were accepted/returned for correction within 24 hours of submission

Clerk Response Rates



Responses in Under 24 Hours

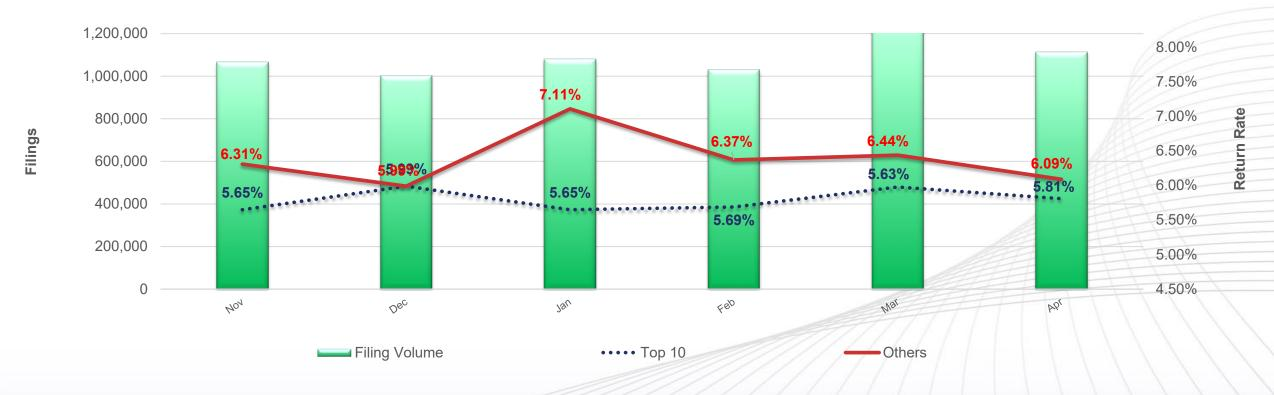


- Clerks continue to review filings in a timely manner
- 90.75% of filings are processed in under 24 hours in 2022
- Increase of 1.2% in filings processed in under 24 hours, since 2017
- Marginal difference between integrated and non-integrated

Return for Correction Rates – Last 6 Months



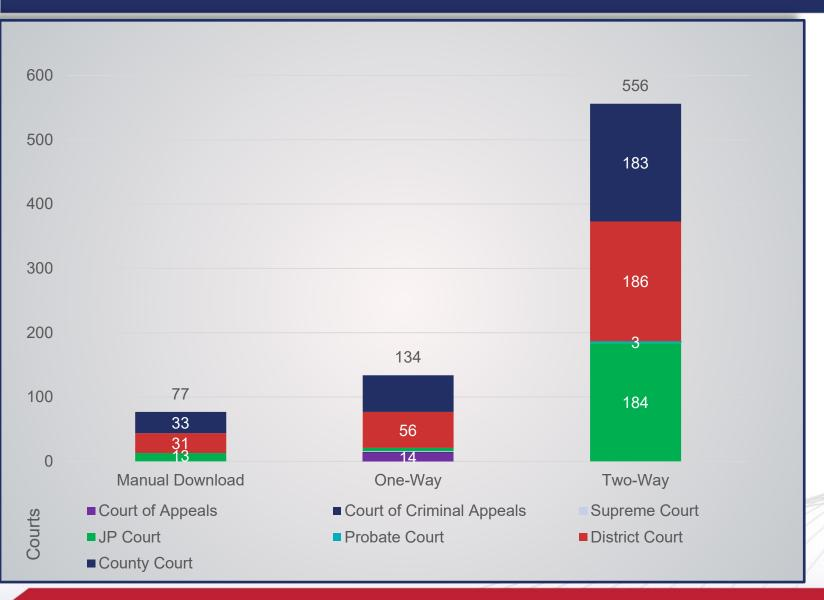
- Return for Correction rates average under 6% across the state
 - National average is ~8%
- Filers and Clerks alike, are comfortable with the e-filing process



*Tracking of top 10 counties (in population) began in September 2018

CMS Integration Status





- 83% of offices live on eFileTexas are integrated w/ their Case Management Systems (556 out of 673)
- Integration progress being made with CMS vendors:
 - 6 CMS vendors have established One-Way integration
 - 7 CMS vendors have established Two-Way integration