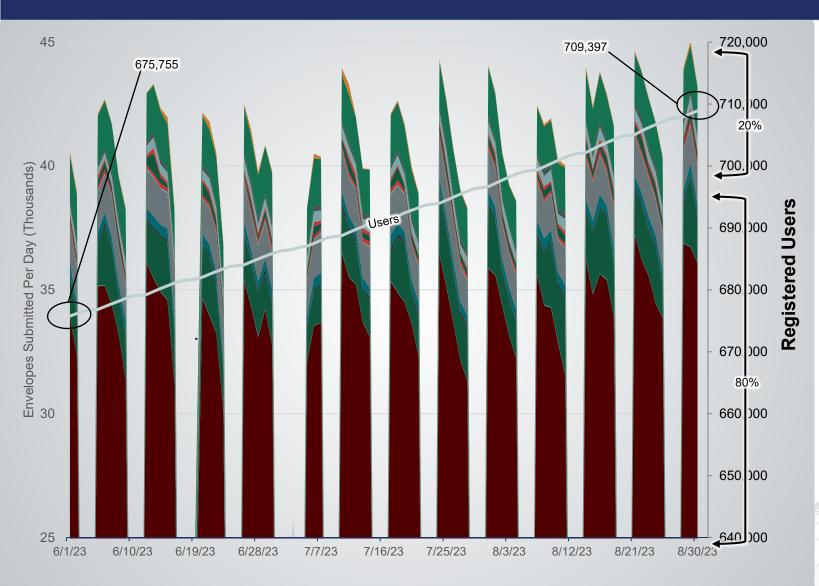


Status Update

JCIT Meeting September 22, 2023

Transaction Volume: 6/1/23 to 8/31/23



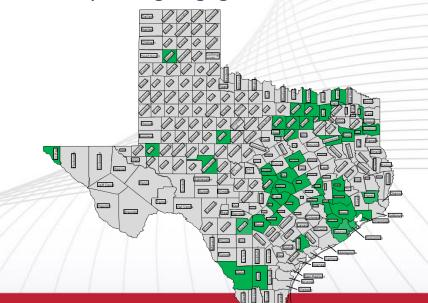


Program Continues to Thrive

- 709k+ user accounts created to date
- Avg ~43K filings and ~\$1.3M fees processed daily

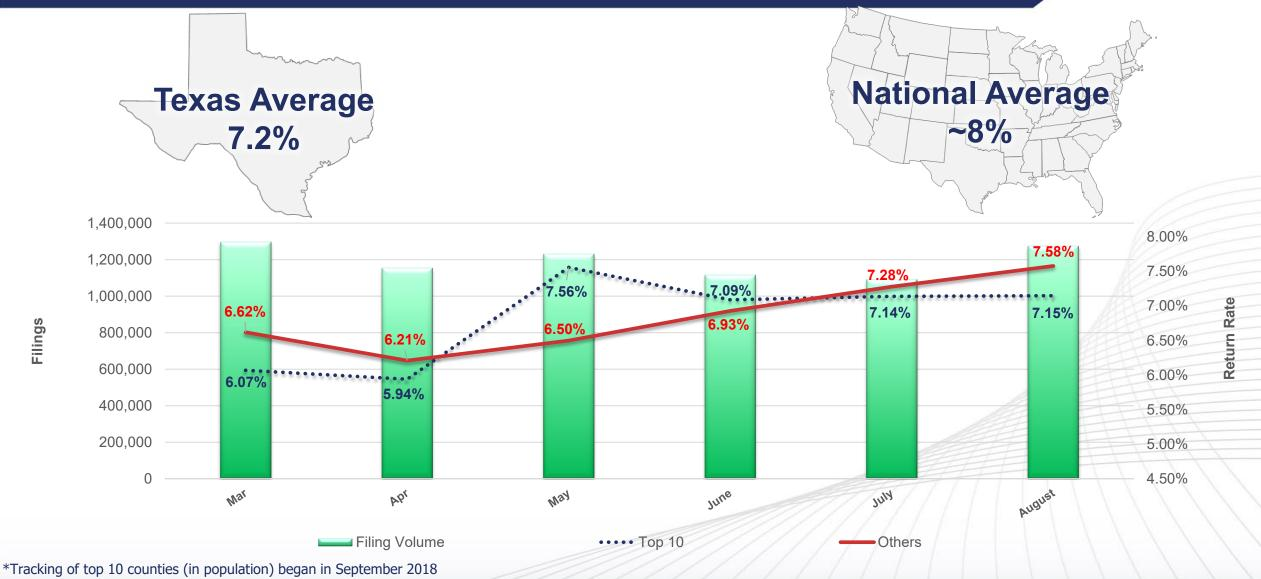
JP Update

- 190 precincts across 49 counties live
 - 20 out of "Top 22" counties live with one or more JP precinct
 - Hidalgo JP4.2 GL scheduled for Q4
- 7 active/pending engagements



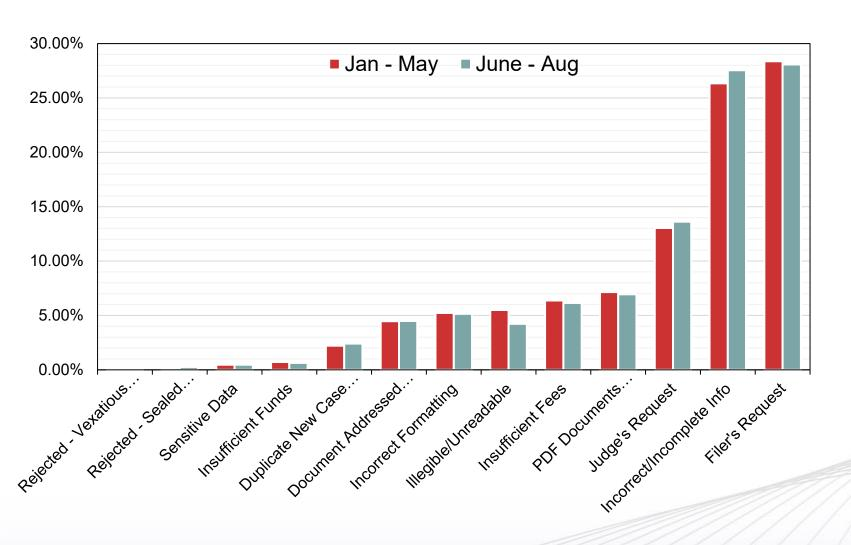
Return for Correction Rates – Last 6 Months

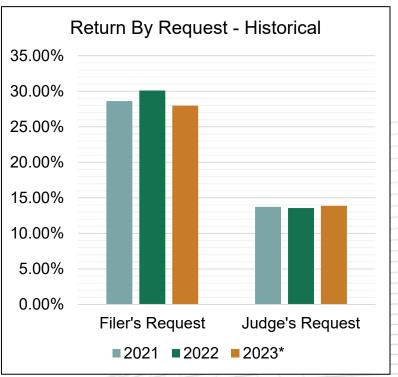




Return for Correction Rates by Return Reason





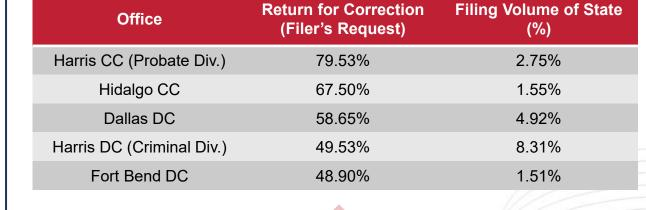


*Through August 2023

Return for Correction - Jurisdictional Outliers



Office	Return for Correction (Filer's Request)	Filing Volume of State (%)
Travis DC	5.87%	1.72%
Harris DC (Civil Div.)	5.92%	8.31%
Collin DC	8.89%	1.77%
Bexar DC	9.11%	3.83%
Dallas CC	9.48%	1.72%





Office	Return for Correction (Judge's Request)	Filing Volume of State (%)
Cameron DC	0.14%	1.16%
Harris DC (Civil Div.)	0.22%	8.31%
Fort Bend DC	0.40%	1.51%
Denton CC	0.75%	0.85%
Fort Bend CC	0.76%	0.87%

Offices with **Highest** Rates

Office	Return for Correction (Judge's Request)	Filing Volume of State (%)
Bexar DC	32.74%	3.83%
Lubbock DC	28.80%	0.78%
Collin CC	22.59%	0.75%
Bexar CC	19.99%	1.72%
Collin DC	18.45%	1.77%

Top Case Types with Sensitive Filings

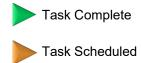


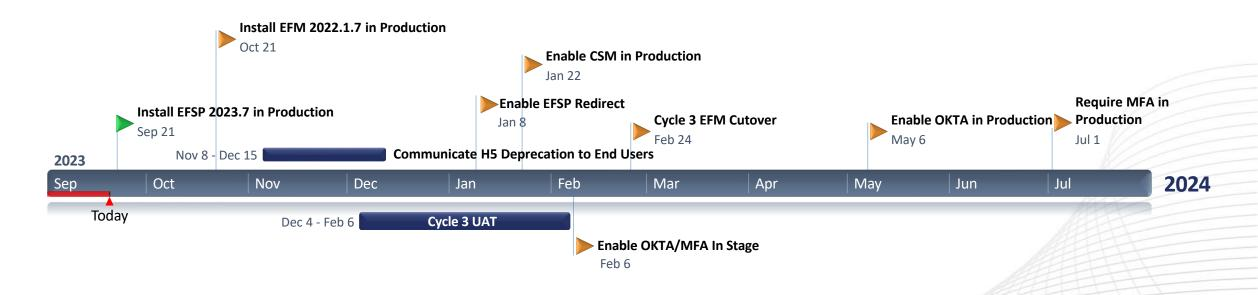
Case Type	Sensitive Documents	Rate
Termination of Parental Rights	5808	87.08%
Child Protection	29496	77.74%
Adoption/Adoption with Termination	4208	67.19%
Child Support	1273	60.30%
Other Parent-Child	9769	60.18%
Name Change	1930	58.95%
Protective Order	3993	56.48%
Divorce with Children	26193	50.81%
Custody or Visitation	5646	50.24%
Parentage/Paternity/Voluntary Legitimation	1442	49.42%
Expunction	3068	42.57%
Other Family Law	4012	39.94%
Divorce No Children	10637	39.36%
Occupational Driver's License	4060	32.32%
Non-Disclosure	1387	22.79%
Other Civil	5424	11.70%
Motor Vehicle Accident	5918	10.58%
Evictions - Residential	12721	9.28%
Other Injury or Damage	1412	9.23%
Small Claims	2772	8.84%

- > Timeframe: 01/2023 09/2023
- ➤ Top 20 Case Types by % of documents filed marked as "Contains Sensitive Data"
- Limited to case types with1,000 documents submitted

eFileTexas Event Roadmap







*All dates are tentative and may shift to maintain operational stability



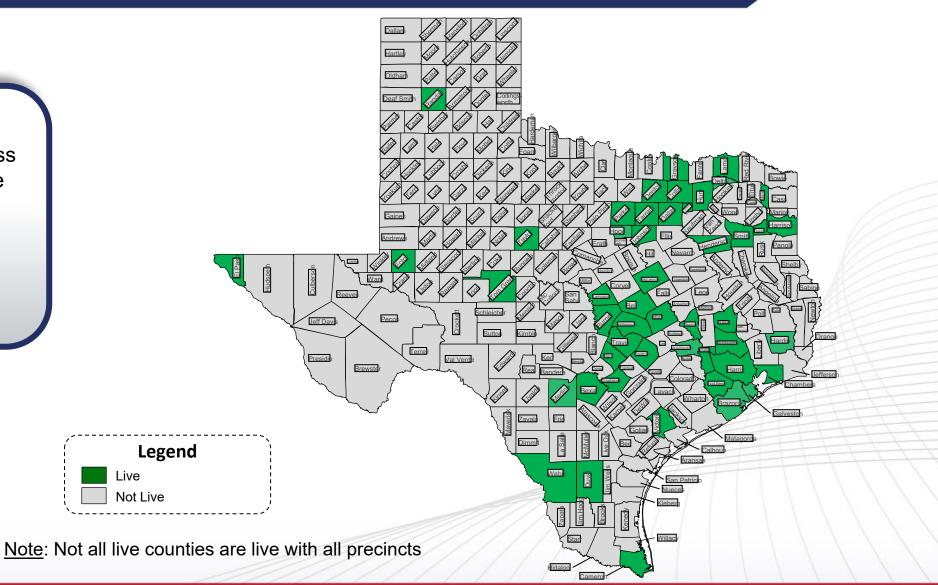
Appendix

TX E-Filing: JP



Summary

- 190 precincts across 49 counties are live
- 6 active engagements
- 1 engagement pending



Live Not Live

JP E-Filing Volume



Summary

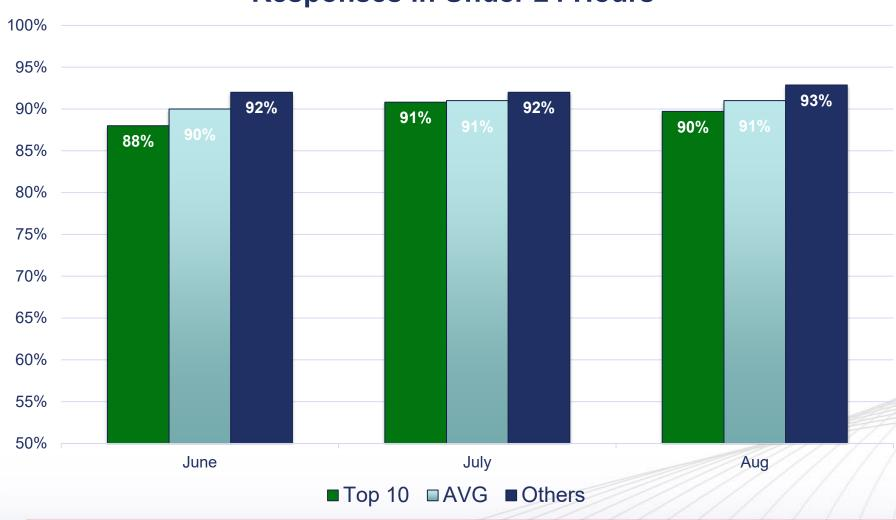
- 162,000 Filings Per Month Average over last 3 months.
- Active Engagements:
 - Lee JP2
 - Brazoria JP 1-2
 - Bowie JP2
 - Hidalgo JP 4.2
 - Ector JP1 & JP4
 - Hill JP
- Future Engagements:
 - Hardin JP



Clerk Response Rates – Last 3 Months



Responses in Under 24 Hours



- Response rates are similar between courts of different sizes
- In 2023, 90% of all filings were accepted/returned for correction within 24 hours of submission

Clerk Response Rates



Responses in Under 24 Hours

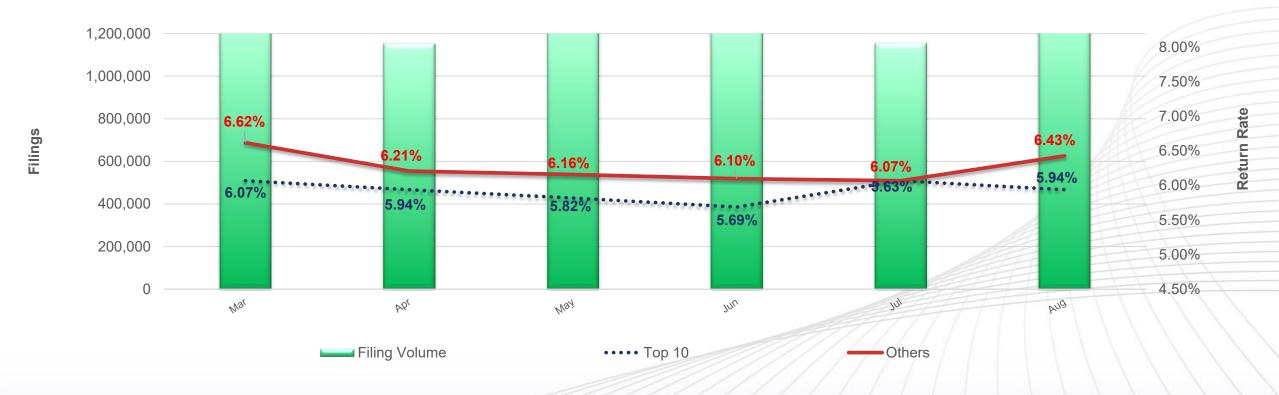


- Clerks continue to review filings in a timely manner
- 90.13% of filings are
 processed in under 24 hours in 2023
- Marginal difference between integrated and non-integrated

Return for Correction Rates – Last 6 Months



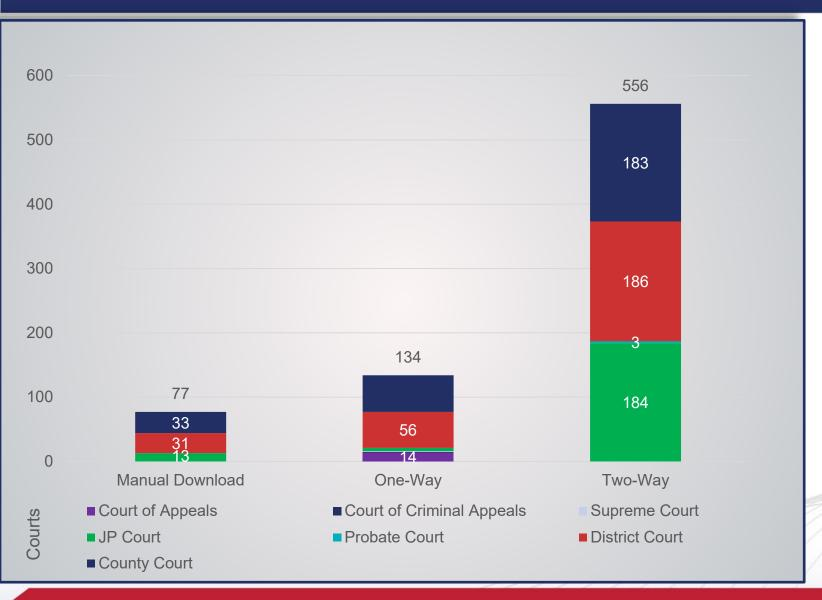
- Return for Correction rates average 6% across the state
 - National average is ~8%
- Filers and Clerks alike, are comfortable with the e-filing process



*Tracking of top 10 counties (in population) began in September 2018

CMS Integration Status





- 84% of offices live on eFileTexas are integrated w/ their Case Management Systems (556 out of 673)
- Integration progress being made with CMS vendors:
 - 6 CMS vendors have established One-Way integration
 - 7 CMS vendors have established Two-Way integration