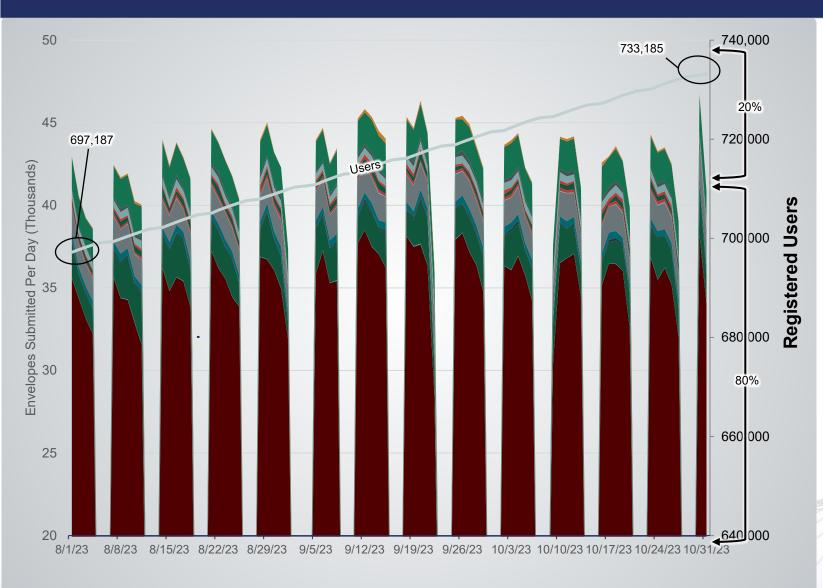


# **Status Update**

JCIT Meeting November 10, 2023

## Transaction Volume: 8/1/23 to 10/31/23



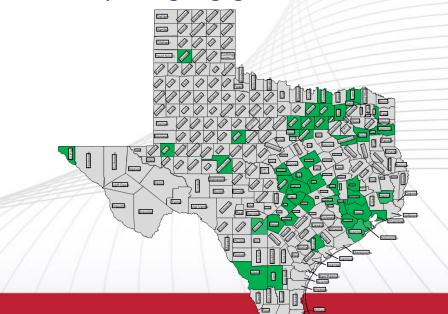


### **Program Continues to Thrive**

- 733k+ user accounts created to date
- Avg ~44K filings and ~\$1.3M fees processed daily

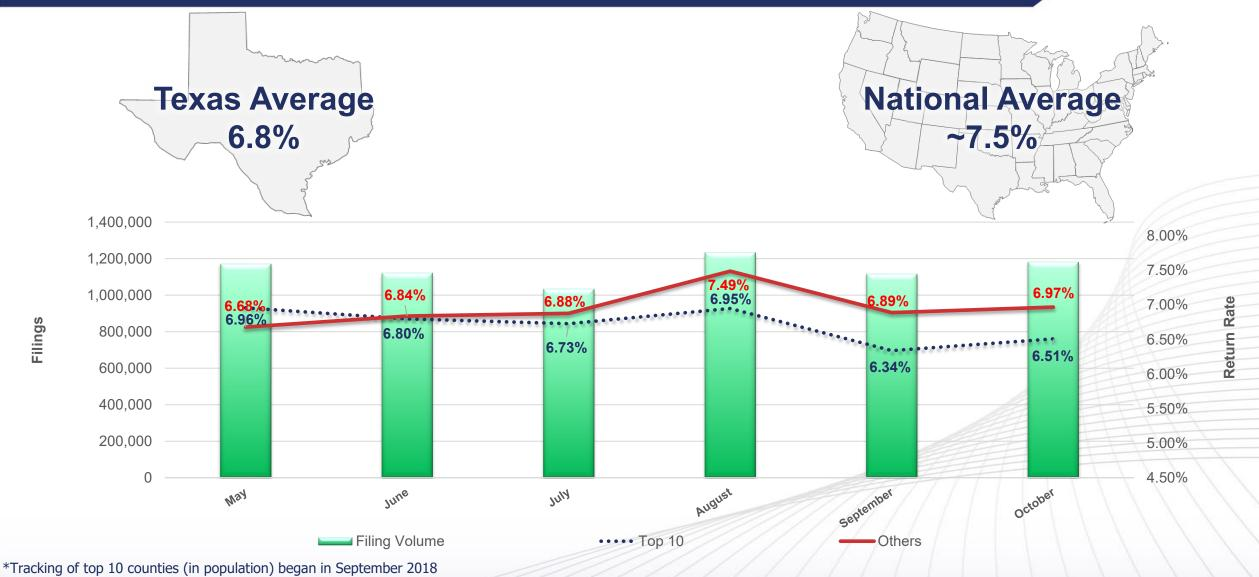
### JP Update

- 190 precincts across 49 counties live
  - 20 out of "Top 22" counties live with one or more JP precinct
  - Hidalgo JP4.2 GL scheduled for Q4
- 7 active/pending engagements



# Return for Correction Rates – Market Comparison

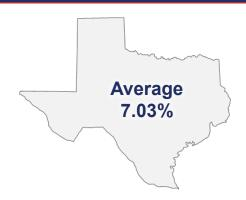




# Return for Correction Rates – Comparison



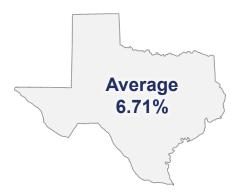
## County and District Courts



Top 10 Case Types by Return Rate\*

Case Type	Return Rate
Name Change	28.11%
Non-Disclosure	24.42%
Occupational Driver's License	23.46%
Habeas Corpus	21.21%
Small Estate Proceedings	21.05%
Annulment without Children	20.42%
Writ of Habeas Corpus - Pre-indictment	19.92%
Evictions - Residential	18.93%
Other Parent-Child	18.59%
Register Foreign Judgment	18.12%

### **Justice Courts**



Top 10 Case Types by Return Rate\*

Case Type	Return Rate	
Repair and Remedy	36.53%	
Other Civil	35.21%	
Evictions - Residential	18.90%	
Garnishment	17.80%	
Occupational Driver's License	13.78%	
Small Claims	11.54%	
Evictions - Commercial	9.57%	
Debt/Contract - Other	5.91%	
Debt/Contract - Debt Collection	5.60%	
Debt/Contract - Consumer/DTPA	3.55%	

\*Limited to case types with 500+ filings during timeframe

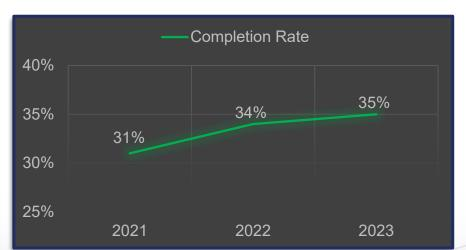
<sup>\*</sup>Limited to case types with 1,000+ filings during timeframe

# eFileTexas Self Help Progress



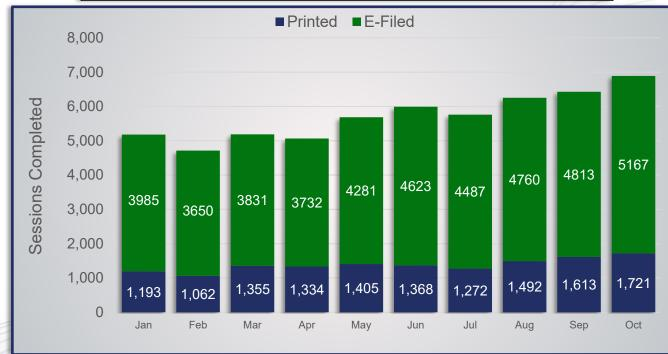
## **Summary**

- **45 interviews** currently available across Texas
- 7 interviews currently integrated with eFileTexas
- eFileTexas Self Help average completion rate steadily improving YoY:

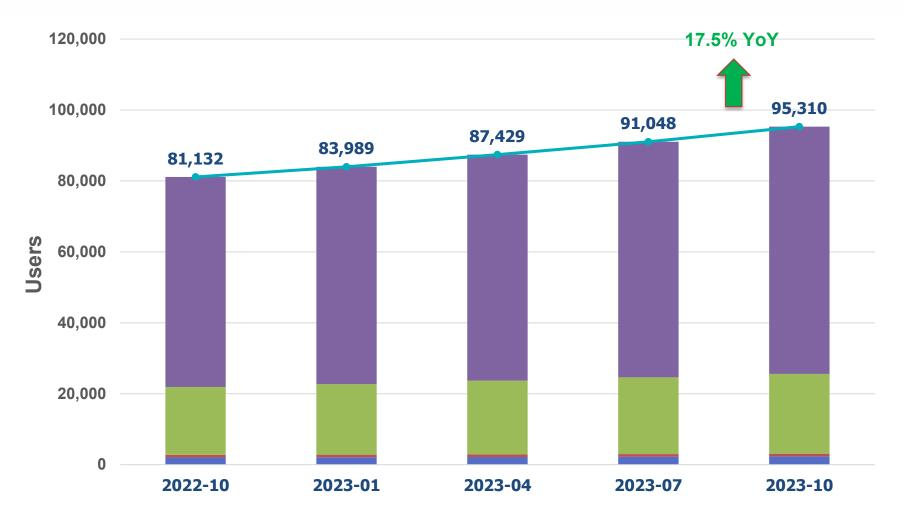


### Top Counties by Sessions Completed (YTD)

City	Sessions	City	Sessions
Tarrant	13,298	Denton	2,845
Harris	6,157	El Paso	2,576
Dallas	5,196	Williamson	2,034
Travis	5,096	Fort Bend	1,637
Collin	5,005	Bexar	1,540



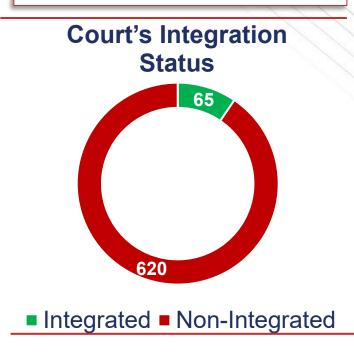
## re:SearchTX Update





### **Legal Professional Feedback**

- 1. "When will we get criminal data?"
- 2. "When will we get judgments and orders?"
- 3. "What about hearing data?"







Empowered by Tyler Technologies

### <u>Doc Purchase Revenue (9/2022 – 9/2023)</u>

- Integrated Courts \$160,089
- Non-Integrated Courts \$188,427

## Portal vs. Local reSearch Instances



Texas UCMS project coming to critical decision point regarding the Public Access solution, and where to surface publicly available criminal records

#### **Recommended Solution:**

Surface publicly available criminal information in Statewide instance of ReSearchTX

#### **Benefits:**

- Single, unified system for public access
- No additional cost burden to clerks
- Low level of effort to stand up criminal data
- Security/Rights/Roles can be adjusted to accommodate criminal

#### **Drawbacks:**

Criminal data is not permitted on ReSearchTX today



#### **Alternative Solutions:**

Local county-level instances of ReSearch or Local Portal Instances

#### **Benefits:**

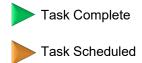
- No rule change necessary
- Security/Rights/Roles can be adjusted to accommodate Criminal

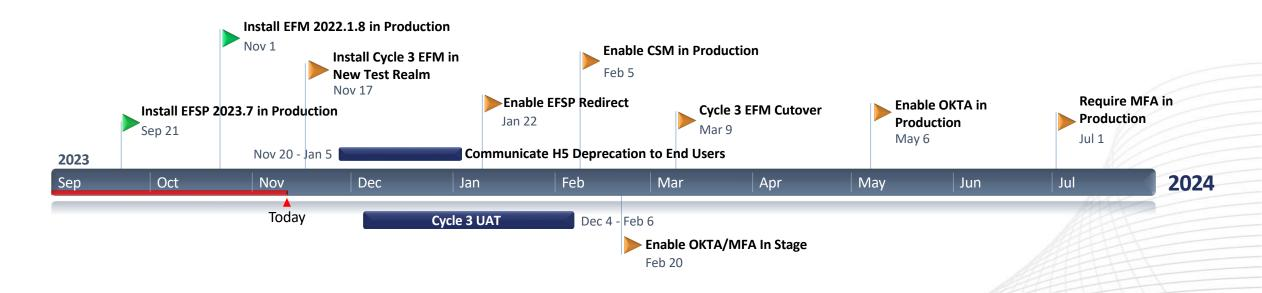
#### **Drawbacks:**

- Clerks must implement and maintain two systems (ReSearchTX and local instance) bearing the expense for the latter
- Attorneys must visit multiple systems for information
- Tyler sunsetting local Portal application by 2025

# eFileTexas Event Roadmap







\*All dates are tentative and may shift to maintain operational stability



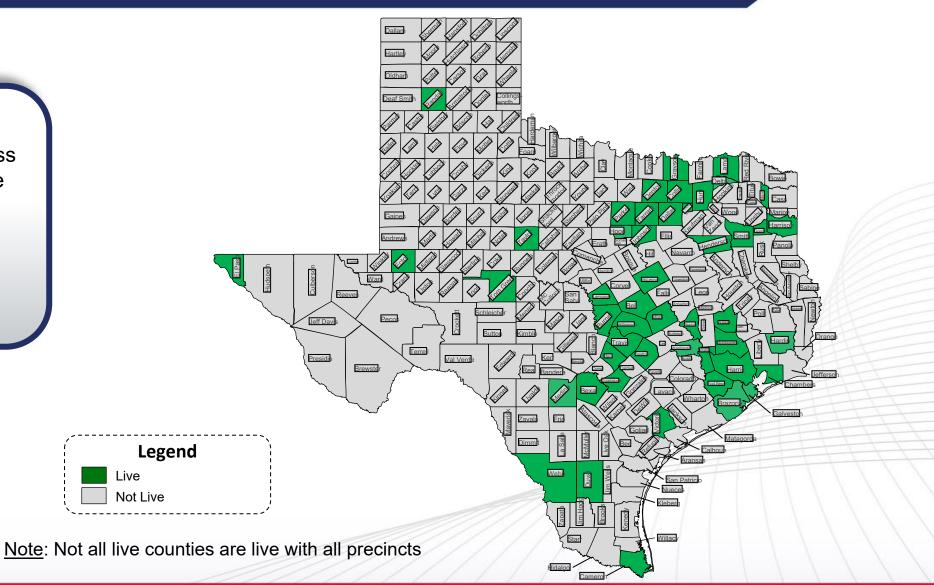
# **Appendix**

# TX E-Filing: JP



## **Summary**

- 190 precincts across 49 counties are live
- 6 active engagements
- 1 engagement pending



Live Not Live

# JP E-Filing Volume



## **Summary**

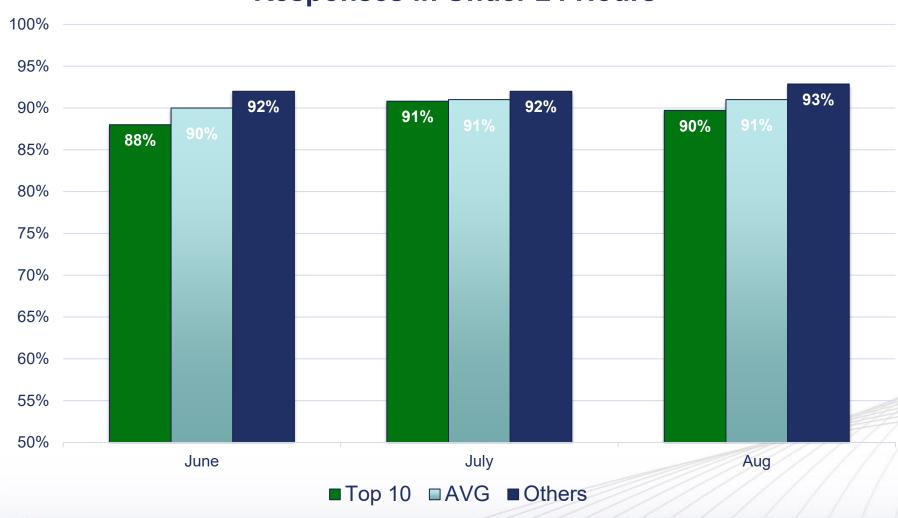
- 162,000 Filings Per Month Average over last 3 months.
- Active Engagements:
  - Lee JP2
  - Brazoria JP 1-2
  - Bowie JP2
  - Hidalgo JP 4.2
  - Ector JP1 & JP4
  - Hill JP
- Future Engagements:
  - Hardin JP



# Clerk Response Rates – Last 3 Months



## **Responses in Under 24 Hours**

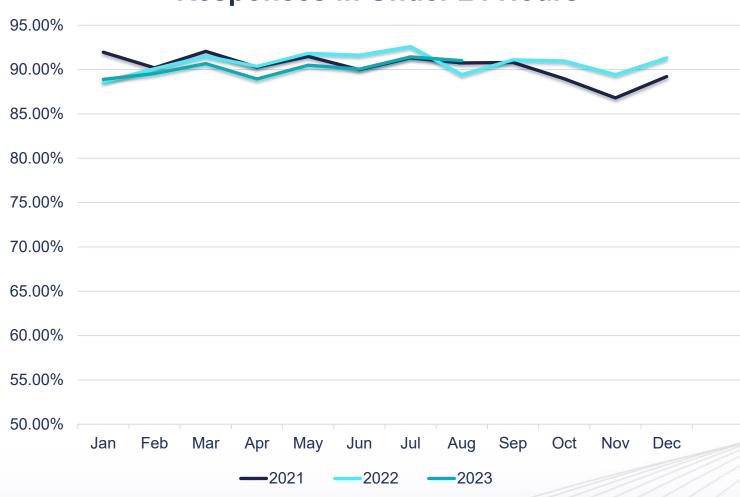


- Response rates are similar between courts of different sizes
- In 2023, 90% of all filings were accepted/returned for correction within 24 hours of submission

# Clerk Response Rates



## **Responses in Under 24 Hours**

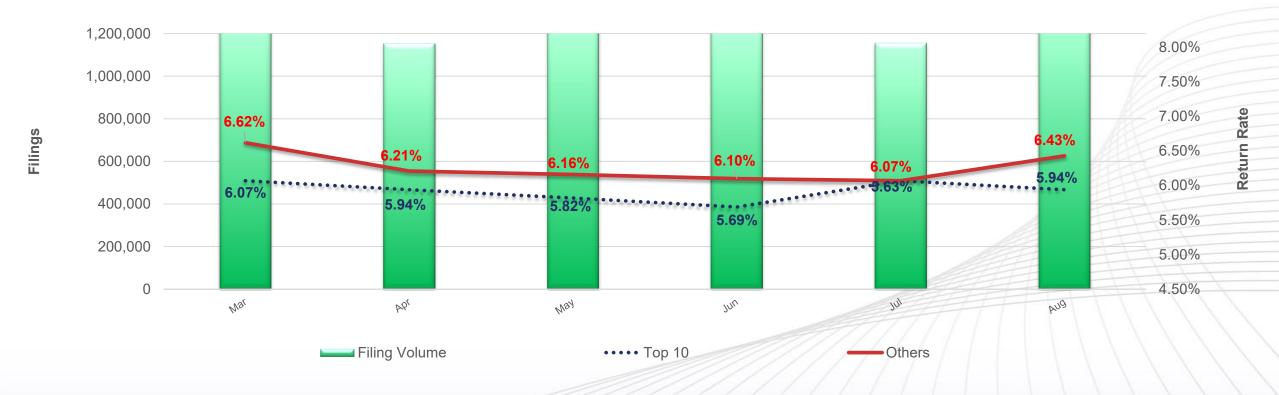


- Clerks continue to review filings in a timely manner
- 90.13% of filings are
  processed in under 24 hours in 2023
- Marginal difference between integrated and non-integrated

## Return for Correction Rates – Last 6 Months



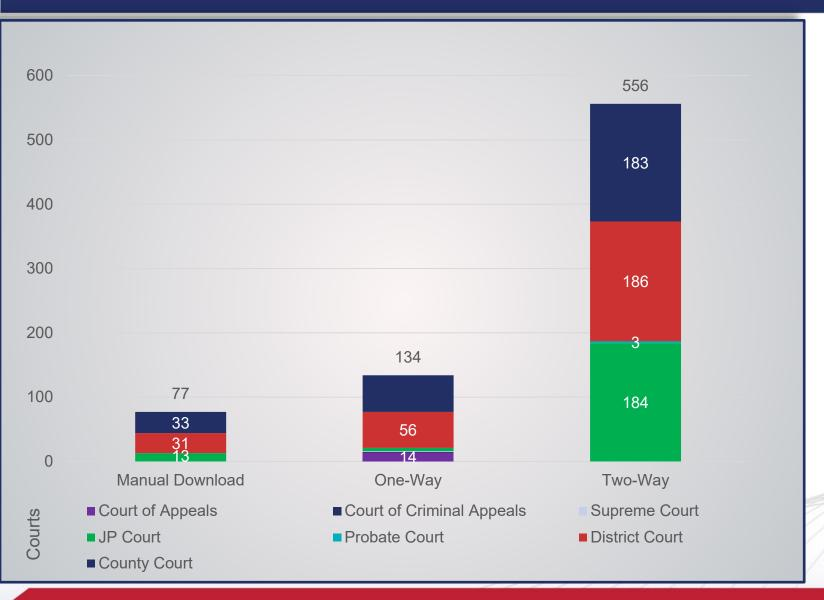
- Return for Correction rates average 6% across the state
  - National average is ~8%
- Filers and Clerks alike, are comfortable with the e-filing process



\*Tracking of top 10 counties (in population) began in September 2018

# **CMS Integration Status**





- 84% of offices live on eFileTexas are integrated w/ their Case Management Systems (556 out of 673)
- Integration progress being made with CMS vendors:
  - 6 CMS vendors have established One-Way integration
  - 7 CMS vendors have established Two-Way integration