# Annual Statistical Report for the Texas Judiciary


























# **Table of Contents**

#### **TEXAS COURTS: A DESCRIPTIVE SUMMARY**

Court	Structure	and l	uried	iction

Court Structure Chart	3
Funding of the Texas Judicial Branch	4
Figure 1 - State Judicial Branch Funding Sources	4
Figure 2 - Appropriations for Operating Costs for the State Judicial Branch	4
Figure 3 - District Judge Compensation as Percentage of Total State Appropriations for the State Judicial Branch	4
Figure 4 - State Judicial Branch Appropriations	5
Court Structure and Function	5
Figure 5 - Administrative Judicial Regions	11
Assigned Judges in the Trial Courts	12
Judicial Administration	14
Information About Texas Judges	
Judicial Qualifications and Selection in the State of Texas	16
Demographic Profile of Judges	17
Appointed State Judges	19
Salaries and Turnover of Elected State Judges	
Salaries of Elected State Judges	21
Table 1 - Salary Summary for Elected State Judges	21
Table 2 - Compensation of Full-Time, Private Practitioners in 2013	22
Table 3 - Salaries of State Judges in the Six Most Populous States as of October 1, 2014	22
Turnover of Elected State Judges	23
Table 4 - Turnover of State Appellate and District Judges	23
Table 5 - Manner in Which State Appellate and District Judges Left Office	23
Table 6 - Factors Influencing Respondents' Decision to Leave the State Judiciary	24
Table 7 - Factors That Would Compel Judges to Continue Service as a State Judge	24
Table 8 - Service After Resigning or Completing Their Terms	24
ACTIVITY OF THE TEXAS COURTS	
Caseload Trends in the Appellate Courts	
Supreme Court	27
Figure 6 - Regular Causes	27
Figure 7 - Petitions for Review	28
Figure 8 - Percentage of Petitions Granted	28
Figure 9 - Petitions for Review Granted by Court of Appeals	29
Table 9 - Case Processing Times	29
Court of Criminal Appeals	31
Figure 10 - Mandatory Caseload in the Court of Criminal Appeals	31
Figure 11 - Percentage of Direct Appeals Cases Involving the Death Penalty	32
Figure 12 - Death Sentences Affirmed by the Court of Criminal Appeals	32
Figure 13 - Petitions for Discretionary Review	33
Figure 14 - Percentage of Petitions for Discretionary Review Granted	33

F	Figure 15 - Petitions for Review Granted by Court of Appeals	34
Т	Table 10 - Case Processing Times	34
Cou	ırts of Appeals	36
F	Figure 16 - New Filings	36
F	Figure 17 - Total Cases Added, Disposed and Pending	36
F	Figure 18 - Average Time Between Filing and Disposition	37
F	Figure 19 - New Filings Per Justice	37
Т	Table 11 - Top Five Counties from Which Appeals Were Filed	38
Caseloa	d Trends in the Trial Courts	
Trer	nds in Texas District and County-Level Courts	42
F	Figure 20 - New Injury or Damage Cases Filed in District and County-Level Courts	.42
F	Figure 21 - New Divorce and All Other Family Law Cases Filed in the District and County-Level Courts	43
F	Figure 22 - Child Support Cases With Orders	43
F	Figure 23 - New Suits on Debt and Accounts, Contracts and Notes Cases Filed in District and County-Level Courts	44
F	Figure 24 - District and County-Level Courts: Criminal Case Types with Largest Percentage Increase in New Filings	44
F	Figure 25 - County-Level Courts: New Traffic Cases Filed	45
Dist	trict Courts	46
F	Figure 26 - Cases Added	46
F	Figure 27 - District Court Civil, Family, Criminal and Juvenile Cases	46
F	Figure 28 - Family, Criminal and Civil Cases Added	47
F	Figure 29 - Juvenile Cases Added	47
F	Figure 30 - Criminal Cases Added	48
F	Figure 31 - Civil Cases Added	48
F	Figure 32 - Case Clearance Rates	49
F	Figure 33 - Disposition of Criminal Cases	49
F	Figure 34 - Criminal Case Trial Outcomes	50
F	Figure 35 - Criminal Conviction Rates by Case Category	50
F	Figure 36 - Disposition of Civil Cases	51
F	Figure 37 - Age of Criminal Cases Disposed	52
F	Figure 38 - Age of Civil Cases Disposed	52
F	Figure 39 - Cases in Which Plaintiff or Petitioner Represented Self at Time of Filing, as a Percentage of Cases Added	.53
F	Figure 40 - District Court Workload	53
Stat	tutory County Courts	63
F	Figure 41 - Cases Added	63
F	Figure 42 - Criminal Cases Added	63
F	Figure 43 - Civil Cases Added	64
F	Figure 44 - Criminal and Civil Cases Added	64
	Figure 45 - Probate, Family, Mental Health and Juvenile Cases Added	
	Figure 46 - Civil, Family, Criminal and Juvenile Cases	
	Figure 47 - Case Clearance Rates	
F	Figure 48 - Disposition of Criminal Cases	66
	Figure 49 - Criminal Conviction Rates by Case Category	
F	Figure 50 - Criminal Case Trial Outcomes	67

	Figure 51 - Disposition of Civil Cases	68
	Figure 52 - Age of Misdemeanor Cases Disposed	68
	Figure 53 - Age of Civil Cases Disposed	69
	Figure 54 - Cases in Which Plaintiff or Petitioner Represented Self at Time of Filing, as a Percentage of Cases Added	1.69
C	onstitutional County Courts	80
	Figure 55 - Cases Added	80
	Figure 56 - Misdemeanor Cases Added	80
	Figure 57 - Criminal Cases Added	81
	Figure 58 - Civil Cases Added	81
	Figure 59 - Probate, Mental Health, Civil and Juvenile Cases Added	82
	Figure 60 - Civil, Criminal and Juvenile Cases	82
	Figure 61 - Case Clearance Rates.	83
	Figure 62 - Disposition of Civil Cases	83
	Figure 63 - Disposition of Criminal Cases	84
	Figure 64 - Criminal Conviction Rates by Case Category	84
	Figure 65 - Criminal Case Trial Outcomes	85
	Figure 66 - Age of Criminal Cases Disposed	85
	Figure 67 - Age of Civil Cases Disposed	86
	Figure 68 - Cases in Which Plaintiff or Petitioner Represented Self at Time of Filing, as a Percentage of Cases Added	3.k
Fá	amily Law Cases (District and Statutory County Courts)	92
	Figure 69 - Family Law Cases	92
	Figure 70 - Family Law Cases Added	92
	Figure 71 - Family Case Clearance Rates	93
	Figure 72 - Disposition of Family Cases	93
	Figure 73 - Age of Family Law Cases Disposed	94
	Figure 74 - Percentage of Family Cases Disposed of within 12 Months	94
	Figure 75 - Protective Orders Issued	95
	Figure 76 - Cases in Which Plaintiff or Petitioner Represented Self at Time of Filing, as a Percentage of Cases Added	1.95
Jι	venile Cases (District and County-Level Courts)	98
	Figure 77 - Juvenile Cases Added	98
	Figure 78 - Juvenile Cases Added by Category	98
	Figure 79 - Juvenile Case Clearance Rate	99
	Figure 80 - Juvenile Cases Added, Disposed and Pending	99
	Figure 81 - Adjudication of Juvenile Cases	100
	Figure 82 - Percentage of Cases in Which Finding of Delinquent Conduct/CINS Made	100
	Figure 83 - Juvenile Case Trial Outcomes	101
	Figure 84 - Disposition of Cases in Which Finding of Delinquent Conduct/CINS was Made	101
	Figure 85 - Commitments to Juvenile Justice Department as a Percentage of Delinquent Conduct Cases in which a	
	Finding of Delinquent Conduct was Made	102
	Figure 86 - Age of Juvenile Cases Disposed	102
P	robate and Guardianship Cases (County-Level Courts)	106
	Figure 87 - Probate and Guardianship Cases Added	106
	Figure 88 - Probate and Guardianchin Cases Added by Case Category	106

	Figure 89 - Decedents' Estates Cases Filed	107
	Applications for Involuntary Mental Health Services (County-Level Courts)	109
	Figure 90 - County-Level Courts: New Applications for Involuntary Temporary Mental Health Services Filed	109
	Figure 91 - Applications for Involuntary Temporary Mental Health Services: Disposition at Final Hearing	109
	Justice Courts	111
	Figure 92 - Cases Added	111
	Figure 93 - Justice Court Cases	111
	Figure 94 - Number of New Civil Cases Filed	112
	Figure 95 - Disposition of Traffic Cases	112
	Figure 96 - Disposition of Non-Traffic Cases	113
	Figure 97 - Criminal Case Trial Outcomes	113
	Figure 98 - Disposition of Civil Cases	114
	Figure 99 - Court Costs, Fees and Fines Collected by Justice Courts	114
	Municipal Courts	118
	Figure 100 - Cases Added	118
	Figure 101 - Municipal Court Cases	118
	Figure 102 - Disposition of Traffic and Parking Cases	119
	Figure 103 - Disposition of Non-Traffic Cases	119
	Figure 104 - Criminal Case Trial Outcomes	120
	Figure 105 - Court Costs, Fees and Fines Collected by Municipal Courts	121
	Court Security Incidents	
	Figure 106 - Incidents Reported by Case Type	125
	Figure 107 - Type of Incidents Reported	125
	Figure 108 - Incidents Involving Injury by Case Type	126
Εx	PLANATION OF TRIAL COURT CASE CATEGORIES	
	Case Status and Clearance Rate Definitions	128
	Case Type Categories	
	Table 12 - Counties or Justice Courts That Did Not Submit All Monthly Activity Reports	
	Table 13 - Counties or Municipal Courts That Did Not Submit All Monthly Activity Reports	

Photos: OCA staff.



## Office of Court Administration

A Message from the Administrative Director



David Slayton

In his State of the Judiciary address to the 84th Texas Legislature, Supreme Court Chief Justice Nathan Hecht said, "The Texas Judiciary is committed to upholding the rule of law. It is committed to a court system that is fair, efficient, and just, interpreting and applying the law guided by fixed principles. And it is committed to a justice system that is accessible to all, regardless of means."

Every day thousands of judges, clerks, court coordinators and court personnel across the state work to carry out the commitments outlined by the Chief. This work, in part, can be measured by statistics reported to the public each year in the *Annual Statistical Report for the Texas Judiciary*.

The judiciary is committed to transparency, accountability and the public that we serve. We hope you find this report informative and a good reflection of the Judiciary's mission to be "fair, efficient and just."

Some of the highlights from the 2014 Annual Statistical Report:

- The more than 3200 judicial officers in the state disposed of approximately 10,030,724 million cases.
- The Supreme Court had the lowest number of causes pending since FY 2005.
- The Court of Criminal Appeals issued 457 opinions.
- 11,101 cases were filed in the courts of appeals, the lowest number since FY 2009.
- Child support orders have increase 476 percent since 1991.
- Divorce cases based on population decreased 30 percent since FY 1995
- 6,781 protective orders were issued.
- 95 percent of criminal convictions were by plea, with the highest conviction rate for felony DWI cases and the lowest for aggravated assault/attempted murder cases.
- 3.1 percent of all cases went to trial.
- Litigants were self-represented in 19.4 percent of family law cases.
- Mental health case filings increased 11.4 percent since FY 2011.
- 32,000 juvenile cases were added to court dockets, the lowest since FY 1995.
- There were more than 50,000 active guardianship cases and 391 certified guardians.
- Education code violations declined 80.2 percent in Justice Courts and 88 percent in Municipal Courts since FY 2013.
- Failure to Attend School Cases filed in Justice Courts decreased 16 percent to 57,829 cases, the lowest since FY 2004.

# Texas Courts: A Descriptive Summary



As reflected on page 3, there were 3,171 elected (or appointed, in the case of most municipal judges) judges in Texas as of September 1, 2014. In addition, there were more than 140 associate judges appointed to serve in district, county-level, child protection, and child support (Title IV-D) courts, as well as numerous magistrates, masters, referees and other officers supporting the judiciary. More than 300 retired and former judges were also eligible to serve for assignment.

The basic structure of the present court system of Texas was established by an 1891 constitutional amendment. The amendment established the Supreme Court as the highest state appellate court for civil matters, and the Court of Criminal Appeals, which makes the final determination in criminal matters. Today, there are also 14 courts of appeals that exercise intermediate appellate jurisdiction in civil and criminal cases.

District courts are the state trial courts of general jurisdiction. The geographical area served by each district court is established by the specific statute creating that court.

In addition to these state courts, the Texas Constitution provides for a county court in each county, presided over by the county judge. The county judge also serves as head of the county commissioners court, the governing body of the county. To aid the constitutional county court with its judicial functions, the Legislature has established statutory county courts, generally designated as county courts at law or statutory probate courts, in the more populous counties.

The Texas Constitution also authorizes not less than one nor more than 16 justices of the peace in each county. The justice courts generally have exclusive jurisdiction of civil matters when the amount in controversy does not exceed \$200 and concurrent jurisdiction with the county courts when the amount in controversy exceeds \$200 but does not exceed \$10,000. They also have jurisdiction in misdemeanor cases where punishment upon conviction may be by fine only.

By statute, the Legislature has created municipal courts in each incorporated city in the state. These courts have original jurisdiction over violations of municipal ordinances and concurrent jurisdiction with the justice courts over misdemeanor state law violations, limited to the geographical confines of the municipality. Municipal courts also have civil jurisdiction limited to a few specific types of cases.

Trials in the justice courts and most municipal courts are not of record, and appeals therefrom are by new trial ("trial de novo") to the county court, except in certain counties, where the appeal is to a county court at law or to a district court. When an appeal is by trial de novo, the case is tried again in the higher court, just as if the original trial had not occurred.

Jurisdiction of the various levels of courts is established by constitutional provision and by statute. Statutory jurisdiction is established by general statutes providing jurisdiction for all courts on a particular level, as well as by the statutes establishing individual courts. Thus, to determine the jurisdiction of a particular court, recourse must be had first to the Constitution, second to the general statutes establishing jurisdiction for that level of court, third to the specific statute authorizing the establishment of the particular court in question, fourth to statutes creating other courts in the same county (whose jurisdictional provisions may affect the court in question), and fifth to statutes dealing with specific subject matters (such as the Family Code, which requires, for example, that judges who are lawyers hear appeals from cases heard by non-lawyer judges in juvenile cases).



#### Court Structure of Texas September 1, 2014 Supreme Court Court of Criminal Appeals (1 Court - 9 Justices) Highest (1 Court - 9 Justices) Appellate • Final appellate jurisdiction in civil and juvenile Courts Final appellate jurisdiction in criminal cases Civil Appeals Criminal Appeals Courts of Appeals (14 Courts - 80 Justices) State Intermediate Intermediate appeals from trial courts in their respective Courts courts of appeals districts District Courts (458 Courts - 458 Judges) • Original jurisdiction in civil actions over \$200, divorce, title to land, contested elections Original jurisdiction in felony criminal matters State Trial Juvenile matters Appeals of Death Courts of Sentences 13 district courts are designated criminal district courts; some General and Special others are directed to give preference to certain specialized Jurisdiction 360 districts containing one county and 98 districts containing more than one county County-Level Courts (510 Courts - 510 Judges) Constitutional County Courts (254) Statutory County Courts (239) Statutory Probate County Trial Courts (18) Courts of Limited primarily to Original jurisdiction in civil actions • All civil, criminal, original Limited between \$200 and \$10,000 probate matters and appellate actions Jurisdiction prescribed by law for Probate (contested matters may constitutional county courts be transferred to District Court) In addition, jurisdiction over Exclusive original jurisdiction over civil matters between \$200 misdemeanors with fines greater and \$200,000 (some courts than \$500 or jail sentence may have higher maximum Juvenile matters jurisdiction amount) Appeals de novo from lower courts or on the record from municipal courts of record Municipal Courts<sup>1, 2</sup> Justice Courts<sup>1</sup> (817 Courts – 817 Judges) Local Trial (926 Courts - 1,288 Judges) Courts of Limited · Criminal misdemeanors punishable by fine Jurisdiction • Civil actions of not more than \$10,000 only (no confinement) Small claims Exclusive original jurisdiction over Criminal misdemeanors punishable by fine municipal ordinance criminal cases3 only (no confinement) Limited civil jurisdiction 1. All justice courts and most municipal courts are not courts of record. Appeals from these courts are by trial de novo in the county-level courts, and in some instances in the district courts. 2. Some municipal courts are courts of record—appeals from the courts are taken on the record to the county-level courts. As of March 2014, 158 courts indicated that they were a court of record; a list is posted at http://www.txcourts.gov/media/848130/Municipal-courts-of-record-2015.xlsx.

3. An offense that arises under a municipal ordinance is punishable by a fine not to exceed: (1) \$2,000 for ordinances that govern fire safety, zoning, and public health

or (2) \$500 for all others.

# Funding of the Texas Judicial Branch

The State provides funding for salaries and operating costs of the Supreme Court, Court of Criminal Appeals and 14 intermediate appellate courts. The State funds a base salary for district judges and salary supplements for certain constitutional and statutory county court judges, as well as salaries, salary supplements, retirement and other payroll-related benefits for certain prosecutors. The State also pays for or supplements some other expenses of the judicial branch, including juror pay, basic civil legal services, indigent defense, electronic filing, and special prosecution units. Most counties supplement the base salary of judges of the intermediate appellate courts and district courts. Counties pay the operating costs of district courts, as well as the base salary of judges, full salaries of other staff, and operating costs for constitutional county courts, county courts at law, and justice courts. Cities finance all costs related to the operation of municipal courts, including judges' salaries.

In FY 2014, original state appropriations for the Texas judicial system increased by 20.7 percent from the previous fiscal year and accounted for approximately 0.39 percent of all state appropriations (\$388,375,252 of the \$100,766,914,201 appropriated from all funds in FY 2014). Nearly 57 percent of the financing for the judicial system came from General Revenue. Another 19.8 percent came from dedicated General Revenue funds, such as the Fair Defense Account and the Judicial and Court Personnel Training Fund, while the remaining amounts came from other special funds, including the Judicial Fund, and federal funds.

Salaries for district judges accounted for 16.9 percent of appropriations for the judicial system, and judicial retirement and benefits comprised another 10.5 percent.

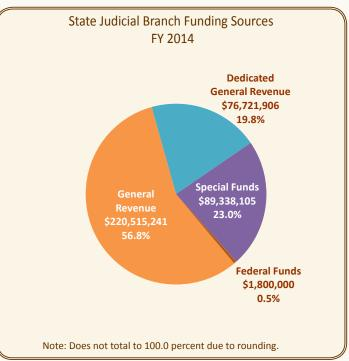


Figure 1 - State Judicial Branch Funding Sources

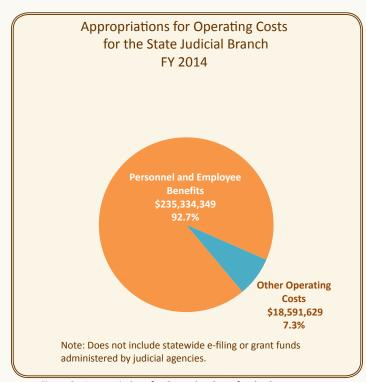


Figure 2 - Appropriations for Operating Costs for the State Judicial Branch

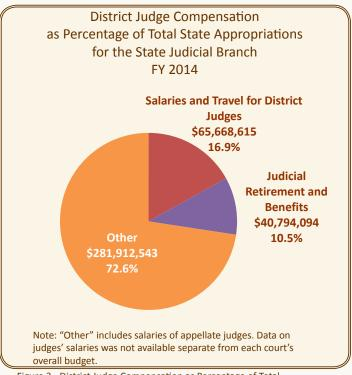
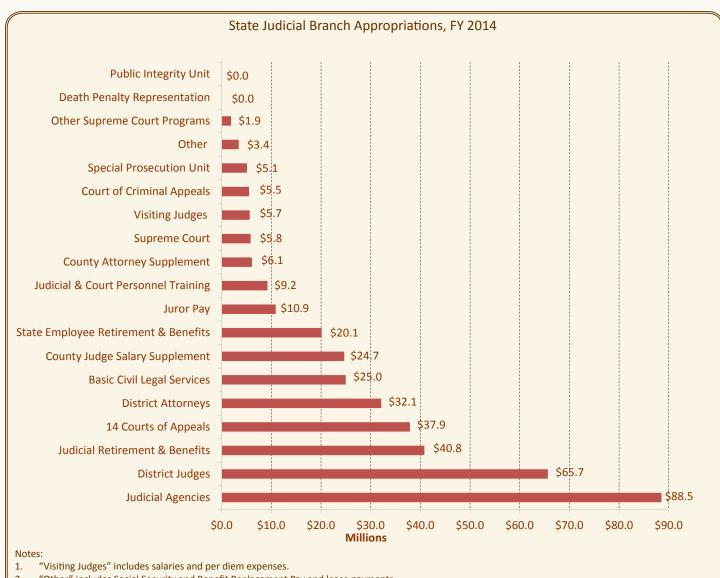


Figure 3 - District Judge Compensation as Percentage of Total



- 2. "Other" includes Social Security and Benefit Replacement Pay and lease payments.
- 3. "Judicial Agencies" include the Office of Court Administration, Texas Judicial Council, Office of the State Prosecuting Attorney, Office of Capital Writs, State Law Library, and State Commission on Judicial Conduct. Appropriations for Judicial Agencies include approximately \$7.5 million in interagency contracts.
- 4. "District Judges" includes salaries, travel, and local administrative judge salary supplement.

Figure 4 - State Judicial Branch Appropriations, FY 2014

### Court Structure and Function

### **Appellate Courts**

The appellate courts of the Texas Judicial System are:

- The Supreme Court, the highest state appellate court for civil and juvenile cases
- The Court of Criminal Appeals, the highest state appellate court for criminal cases
- The 14 courts of appeals, the intermediate appellate courts for civil and criminal appeals from the trial courts

Appellate courts do not try cases, have juries, or hear witnesses. Rather, they review actions and decisions of the lower courts on questions of law or allegations of procedural error. In carrying out this review, the appellate courts are usually restricted to the evidence and exhibits presented in the trial court.

#### The Supreme Court

# In most civil and juvenile cases, the Supreme Court has statewide, final appellate jurisdiction

The Supreme Court of Texas was first established in 1836 by the Constitution of the Republic of Texas, which vested the judicial power of the Republic in "...one Supreme Court and such inferior courts as the Congress may establish." This court was re-established by each successive constitution adopted throughout the course of Texas history and currently consists of one chief justice and eight justices.<sup>1</sup>

The Supreme Court has statewide, final appellate jurisdiction in most civil and juvenile cases.<sup>2</sup> Its caseload is directly affected by the structure and jurisdiction of Texas' appellate court system, as the 14 courts of appeals handle most of the state's criminal and civil appeals from the district and county-level courts, and the Court of Criminal Appeals handles all criminal appeals beyond the intermediate courts of appeals.



Supreme Court of Texas Courtroom, Austin, Texas

The Supreme Court's caseload can be broken down into three broad categories:

- Determining whether to grant review of the final judgment of a court of appeals (i.e., to grant or not grant a petition for review)
- Disposition of regular causes<sup>3</sup> (i.e., granted petitions for review, accepted petitions for writs of mandamus or habeas corpus, certified questions, accepted parental notification appeals, and direct appeals)
- Disposition of numerous motions related to petitions and regular causes

Much of the Supreme Court's time is spent determining which petitions for review will be granted, as it must consider all petitions for review that are filed. However, the Court exercises some control over its caseload in deciding which petitions will be granted. The Court usually takes only those cases

- 1 The various constitutions and amendments provided for different numbers of judges to sit on the Court and different methods for the selection of the judges. The Constitution of 1845 provided that the Supreme Court consist of a chief justice and two associate justices. The Constitution of 1866 provided for five justices, and the Constitution of 1869 reverted to a three-judge court; the Constitution of 1873 increased the number to five, and the Constitution of 1876 again reduced the membership to three. To aid the three justices in disposing of the ever increasing workload, the Legislature created two "Commissions of Appeals," each to consist of three judges appointed by the Supreme Court. This system, begun in 1920, continued until the adoption of the constitutional amendment of 1945 which abolished the two Commissions of Appeals and increased the number of justices on the Supreme Court to nine, the present number.
- 2 A constitutional amendment adopted in 1980 provides that "The Supreme Court shall exercise the judicial power of the state except as otherwise provided in this Constitution. Its jurisdiction shall be coextensive with the limits of the State and its determinations shall be final except in criminal law matters. Its appellate jurisdiction shall be final and shall extend to all cases except in criminal law matters and as otherwise provided in this Constitution or by law."
- 3 "Regular causes" involve cases in which four or more of the justices of the Supreme Court have decided in conference that a petition for review, petition for writ of mandamus or habeas corpus, or parental notification appeal should be reviewed. Regular causes also include direct appeals the court has agreed to review and questions of law certified to it by a federal appellate court that the court has agreed to answer. Most regular causes are set for oral argument in open court and are reported in written opinions. However, a petition may be granted and an unsigned opinion (per curiam) issued without oral argument if at least six members of the court vote accordingly.

that present the most significant Texas legal issues in need of clarification.

The Supreme Court also has jurisdiction to answer questions of state law certified from a federal appellate court;<sup>4</sup> has original jurisdiction to issue writs and to conduct proceedings for the involuntary retirement or removal of judges; and reviews cases involving attorney discipline upon appeal from the Board of Disciplinary Appeals of the State Bar of Texas.

#### In addition, the Court:

- Promulgates all rules of civil trial practice and procedure, evidence, and appellate procedure;
- Promulgates rules of administration to provide for the efficient administration of justice in the state;
- Monitors the caseloads of the 14 courts of appeals and orders the transfer of cases between the courts in order to make the workloads more equal;<sup>5</sup>
- With the assistance of the Texas Equal Access to Justice Foundation, administers funds for the Basic Civil Legal Services Program, which provides basic civil legal services to the indigent.<sup>6</sup>

#### The Court of Criminal Appeals

To relieve the Supreme Court of some of its caseload, the Constitution of 1876 created the Court of Appeals, composed of three elected judges, with appellate jurisdiction in all criminal cases and in those civil cases tried by the county courts. In 1891, a constitutional amendment:

- Changed the name of this court to the Court of Criminal Appeals
- Limited its jurisdiction to appellate jurisdiction in criminal cases only
- Increased the number of judges to nine: one presiding judge and eight associate judges<sup>7</sup>

The Court of Criminal Appeals is the highest state court for criminal appeals.<sup>8</sup> Its caseload consists of both mandatory and discretionary matters. All cases that result in the death penalty are automatically directed to the Court of Criminal Appeals from the trial court level. A significant portion of the Court's workload also involves the mandatory review of applications for post conviction habeas corpus relief in felony cases without a death penalty,<sup>9</sup> over which the Court has sole authority. In addition, decisions made by the intermediate courts of appeals in criminal cases may be appealed to the Court of Criminal Appeals by petition for discretionary review, which may be filed by the State, the defendant, or both. However, the Court may also review a decision on its own motion.



Court of Criminal Appeals Courtroom, Austin, Texas

<sup>4</sup> A constitutional amendment, effective January 1, 1986, gave the Supreme Court, along with the Court of Criminal Appeals, jurisdiction to answer certified questions. 5 The Supreme Court has a rider in its appropriation pattern in the General Appropriations Act (S.B. 1, 83rd Leg., R.S., Art. IV, page IV-2, Rider 3) that states, "It is the intent of the Legislature that the Supreme Court use funds appropriated above to equalize the dockets of the 14 Courts of Appeals. For the purposes of this rider equalization shall be considered achieved if the new cases filed each year per justice are equalized by 10 percent or less among all the courts of appeals. Multi-district litigation cases are exempted from this provision." Although the rider requiring the transfer of cases first appeared in fiscal year 2000 in the General Appropriations Act (H.B. 1, 76th Leg., R.S., Art. IV, page IV-1, Rider 3), the Supreme Court has transferred cases between the courts of appeals since 1895 (24th Leg., R.S., Ch. 53, 1895 Tex. Gen. Laws 79).

<sup>6</sup> In 1997, the 75th Legislature enacted Chapter 51, Texas Government Code, Subchapter J, requiring the Supreme Court to administer funds for provision of basic civil legal services to the indigent. (In 1999, this was re-lettered as Subchapter L.)

<sup>7</sup> The Court of Criminal Appeals was originally composed of three judges. As the court's workload increased, the Legislature granted it the authority to appoint commissioners to aid in the disposition of pending cases. In 1966, a constitutional amendment increased the number of judges on the court to five, and in 1977, a further amendment to the constitution added another four judges, for the current total of nine judges on the court.

<sup>8</sup> A constitutional amendment adopted in 1980 provides that "The Court of Criminal Appeals shall have final appellate jurisdiction coextensive with the limits of the State, and its determination shall be final, in all criminal cases of whatever grade, with such exceptions and under such regulations as may be provided in this Constitution or as prescribed by law."

<sup>9</sup> Under Article 11.07, Texas Code of Criminal Procedure.

In conjunction with the Supreme Court of Texas, the Court of Criminal Appeals promulgates rules of appellate procedure and rules of evidence for criminal cases. The Court of Criminal Appeals also administers public funds that are appropriated for the education of judges, prosecuting attorneys, criminal defense attorneys who regularly represent indigent defendants, clerks and other personnel of the state's appellate, district, county-level, justice, and municipal courts.<sup>10</sup>

#### The Courts of Appeals

The first intermediate appellate court in Texas was created by the Constitution of 1876, which created a Court of Appeals with appellate jurisdiction in all criminal cases and in all civil cases originating in the county courts. In 1891, an amendment was added to the Constitution authorizing the Legislature to establish intermediate courts of civil appeals located at various places throughout the state. The purpose of this amendment was to preclude the large quantity of civil litigation from further congesting the docket of the Supreme Court, while providing for a more convenient and less expensive system of intermediate appellate courts for civil cases. In 1980, a constitutional amendment extended the appellate jurisdiction of the courts of civil appeals to include criminal cases and changed the name of the courts to the "courts of appeals."

Each court of appeals has jurisdiction over appeals from the trial courts located in its respective district. The appeals heard in these courts are based upon the "record" (a written transcription of the testimony given, exhibits introduced, and the documents filed in the trial court) and the written and oral arguments of the appellate lawyers. The courts of appeals do not receive testimony or hear witnesses in considering the cases on appeal, but they may hear oral argument on the issues under consideration.

The Legislature has divided the state into 14 court of appeals districts and has established a court of appeals in each. One court of appeals is currently located in each of the following cities:

Amarillo

Austin

Beaumont

Corpus Christi/Edinburg

Dallas

Eastland

El Paso

Fort Worth

San Antonio

Texarkana

Tyler

Waco

Houston (2)

Each of the courts of appeals has at least three justices—a chief justice and two associate justices. There are now 80 justices serving on the 14 intermediate courts of appeals. However, the Legislature is empowered to increase this number whenever the workload of 14 intermediate courts of appeals an individual court requires additional justices.


80 justices

#### **Trial Courts**

In trial courts:

- Witnesses are heard
- Testimony is received
- Exhibits are offered into evidence
- A verdict is rendered

The trial court structure in Texas has several different levels, each level handling different types of cases, with some overlap. The state trial court of general jurisdiction is known as the district court. The county-level courts consist of the constitutional county courts, statutory county courts, and statutory probate courts. In addition, there is at least one justice court located in each county, and there are municipal courts located in each incorporated city.



#### **District Courts**

District courts are the primary trial courts in Texas. The Constitution of the Republic provided for not less than three or more than eight district courts, each having a judge elected by a joint ballot of both houses of the Legislature for a term of four years. Most constitutions of the state continued the district courts but provided that the judges were to be elected by the qualified voters. (The exceptions were the Constitutions of 1845 and 1861 which provided for the appointment of judges by the Governor with confirmation by the Senate). All constitutions have provided that the judges of these courts must be chosen from defined districts (as opposed to statewide election). In many locations, the geographical jurisdiction of two or more district courts is overlapping. As of September 1, 2014, there were 458 district courts in Texas.

district courts in 2014

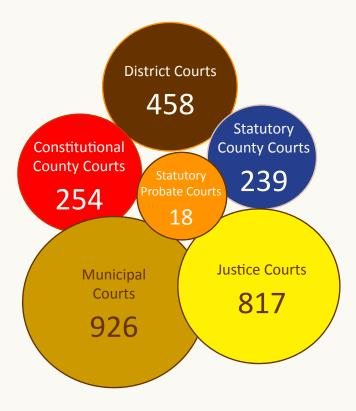
<sup>10</sup> In accordance with Chapter 56 and Section 74.025, Texas Government Code.

District courts are courts of general jurisdiction. Article V, Section 8 of the Texas Constitution extends a district court's potential jurisdiction to "all actions" but makes such jurisdiction relative by excluding any matters in which exclusive, appellate, or original jurisdiction is conferred by law upon some other court. For this reason, while one can speak of the "general" jurisdiction of a district court, the actual jurisdiction of any specific court will always be limited by the constitutional or statutory provisions that confer exclusive, original, or appellate jurisdiction on other courts serving the same county or counties.

With this caveat, it can be said that district courts generally have the following jurisdiction:

- Original jurisdiction in all criminal cases of the grade of felony and misdemeanors involving official misconduct;
- Cases of divorce;
- Suits for title to land or enforcement of liens on land;
- Contested elections;
- Suits for slander or defamation;
- Suits on behalf of the State for penalties, forfeitures and escheat.

Most district courts exercise criminal and civil jurisdiction, but in the metropolitan areas there is a tendency for the courts to specialize in civil, criminal, juvenile or family law matters. Thirteen district courts are designated "criminal district courts" but have general jurisdiction. A limited number of district courts also exercise the subject-matter jurisdiction normally exercised by county courts.



The district courts also have jurisdiction in civil matters with a minimum monetary limit but no maximum limit. The amount of the lower limit has for many years been the subject of controversy, with differing opinions from the courts of appeal. House Bill 79 from the 82nd Legislature, 1st Called Session (2011) included a provision in Section 24.007(b) of the Government Code which was intended to resolve the dispute and to set the minimum jurisdiction of district courts at \$500. However, there is still a potential conflict between Article V, Section 8 of the Texas Constitution (which gives the district courts jurisdiction of all actions...except in cases where exclusive) and the amendment. Therefore, there are still differing opinions as to whether the minimum monetary jurisdiction of the district courts is \$200.01 or \$500. In counties having statutory county courts, the district courts generally have exclusive jurisdiction in civil cases where the amount in controversy is \$200,000 or more, and concurrent jurisdiction with the statutory county courts in cases where the amount in controversy exceeds \$500 but is less than \$200,000.

The district courts may also hear contested matters in probate cases and have general supervisory control over commissioners courts. In addition, district courts have the power to issue writs of habeas corpus, mandamus, injunction, certiorari, sequestration, attachment, garnishment, and all writs necessary to enforce their jurisdiction. Appeals from judgments of the district courts are to the courts of appeals (except appeals of death sentences).

A 1985 constitutional amendment established the Judicial Districts Board to reapportion Texas judicial districts, subject to legislative approval. The same amendment also allows for more than one judge per judicial district.

#### **County-Level Courts**

#### **Constitutional County Courts**

The Texas Constitution provides for a county court in each of the 254 counties of the state, though all such courts do not exercise judicial functions. In populous counties, the "county judge" may devote his or her full attention to the administration of county government.

Generally, the "constitutional" county courts have:

- Concurrent jurisdiction with justice courts in civil cases where the matter in controversy exceeds \$200 but does not exceed \$10,000
- Concurrent jurisdiction with the district courts in civil cases where the matter in controversy exceeds \$500 but does not exceed \$5,000
- General jurisdiction over probate cases
- Juvenile jurisdiction
- Exclusive original jurisdiction over misdemeanors, other than those involving official misconduct, where punishment for the offense is by fine exceeding \$500 or a jail sentence not to exceed one year

County courts generally have appellate jurisdiction (usually by trial *de novo*) over cases tried originally in the justice and municipal courts. Original and appellate judgments of the county courts may be appealed to the courts of appeals.

In 36 counties, the county court, by special statute, has been given concurrent jurisdiction with the justice courts in all civil matters over which the justice courts have jurisdiction.

#### **Statutory County Courts and Probate Courts**

Under its constitutional authorization to "...establish such other courts as it may deem necessary... [and to] conform the jurisdiction of the district and other inferior courts thereto," the Legislature created the first statutory county court in 1907 to relieve the county judge of some or all of the judicial duties of office. As of September 1, 2014, 238 statutory county courts and 18 statutory probate courts were operating in 88 counties, and one multicounty court operated in three counties. Statutory courts include:

- County courts at law
- County civil courts at law
- County criminal courts at law
- County criminal courts
- County criminal courts of appeal

Section 25.003 of the Texas Government Code provides statutory county courts with jurisdiction over all causes and proceedings prescribed by law for constitutional county courts. In general, statutory county courts that exercise civil jurisdiction concurrent with the constitutional county court also have concurrent civil jurisdiction with the district courts in: 1) civil cases in which the matter in controversy exceeds \$500 but does not exceed \$200,000, and 2) appeals of final rulings and decisions of the Texas Workers' Compensation Commission. However, the actual jurisdiction of each statutory county court varies considerably according to the statute under which it was created. A few statutory county courts even hear felony cases. In addition, some of these courts have been established to exercise subject-matter jurisdiction in only limited fields, such as civil, criminal, or appellate cases (from justice or municipal courts).

In general, statutory probate courts have general jurisdiction provided to probate courts by the Texas Estates Code, as well as the jurisdiction provided by law for a county court to hear and determine cases and matters instituted under various sections and chapters of the Texas Health and Safety Code.

#### **Associate Judges**

The Legislature has authorized the appointment of various judicial officers to assist the judges of the district courts and county-level courts. These judicial officers are usually known as associate judges. They have some, but not all, of the powers of the judges they assist.

#### Judicial Officers Appointed under Government Code, Chapter 54 and Chapter 54A

Chapter 54A of the Government Code authorizes the appointment of criminal associate judges, civil associate judges, statutory probate court associate judges, and associate judges for juvenile matters to assist district and county-level judges with their caseloads. Chapter 54 also contains provisions for the appointment of masters, magistrates, and hearing officers in certain counties identified by population and the following counties: Bexar, Brazoria, Burnet, Cameron, Comal, Dallas, El Paso, Harris, Lubbock, Tarrant, Travis, and Webb.

Cases are not directly filed with judicial officers, but are referred to them by district judges and county-level judges. Rather than rendering final orders, the judicial officers generally make recommendations to the referring court. Generally, judicial officers appointed under Chapter 54 and Chapter 54A of the Government Code are appointed by local judges with the consent of the county commissioners court, and the positions are funded by the county.

#### Associate Judges Appointed under Family Code, Chapter 201

Like judicial officers appointed under Chapter 54 and Chapter 54A of the Government Code, district and county-level judges refer certain cases to associate judges appointed under Chapter 201 of the Family Code.

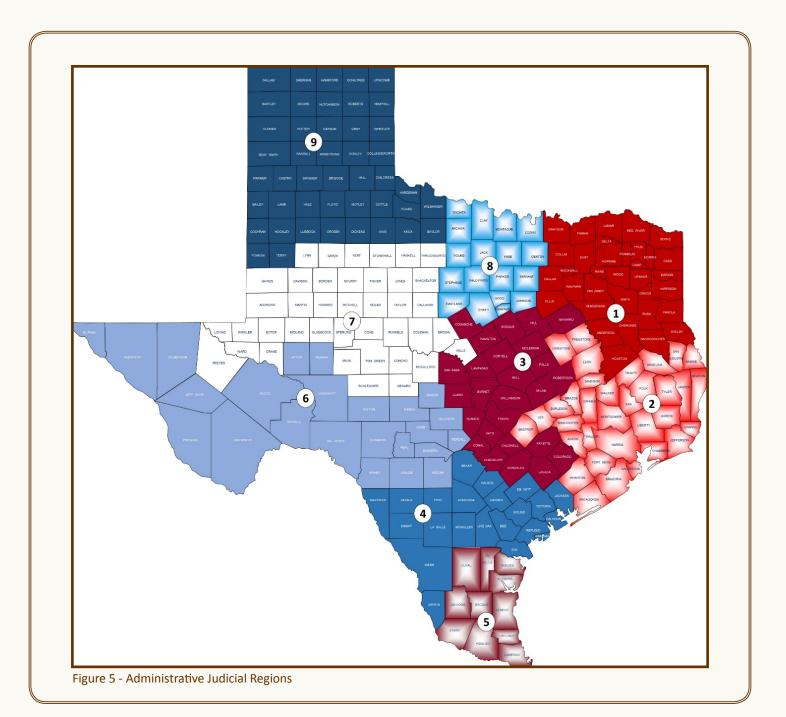
Three types of associate judges are appointed under Chapter 201. Associate judges authorized by Subchapter A of Chapter 201 are appointed by local judges with the consent of the commissioners court and are county employees. They are authorized to hear cases brought under Titles 1, 4 and 5 of the Family Code.

Associate judges authorized by Subchapters B and C of Chapter 201 are appointed by the presiding judge of the respective administrative judicial regions and are generally state employees. <sup>11</sup> The associate judges appointed under Subchapter B are authorized to hear child support cases. Those appointed under Subchapter C are authorized to hear child protection cases. As of September 1, 2014, there were 45 child support associate judges and 20 child protection associate judges.

<sup>11</sup> The Harris County associate judge appointed under Subchapter C is a county employee.

### "Assigned" or "Visiting" Judges

The presiding judge of an administrative judicial region may assign a judge to handle a case or docket of an active judge in the region who is unable to preside (due to recusal, illness, vacation, etc.) or who needs assistance with a heavy docket or docket backlog. These "assigned judges" may be active judges of other courts in the region or may be individuals residing in the region who used to serve as active judges. Sections 74.054, 74.056, and 74.057 of the Government Code discuss the assignment of judges by the presiding judges and the chief justice of the Supreme Court.



# Assigned Judges in the Trial Courts Statistics For the Fiscal Year Ended August 31, 2014

				Ü	,					
1	1st	2nd	3rd	4th	5th	6th	7th	8th	9th	
ne Chief Justice of the Supreme Court	<u>Region</u>	<u>Region</u>	<u>Region</u>	<u>Region</u>	<u>Region</u>	<u>Region</u>	<u>Region</u>	<u>Region</u>	<u>Region</u>	<u>Tota</u>
ssignments to the Administrative Regions:										
Number of Assignments:	0	0	0	0	0	0	0	0	0	
Senior/Former Appellate Judges	0	0	0 1	0	0	0 1	0	0	0	
Active District Judges		0			0				0	
Senior/Former District Judges	0	0	0	0	0	0	0	0	0	
Active Statutory County Court Judges			0	0				0		
Retired/Former Statutory County Court Judges TOTAL Assignments	0 <b>0</b>	0 <b>0</b>	0 1	0 <b>0</b>	0 <b>0</b>	0 1	0 <b>0</b>	0 <b>0</b>	0 <b>0</b>	
Days Served:										
Senior/Former Appellate Judges	0.0	0.0	0.0	0.0	0.0	0.0	0.0	0.0	0.0	(
Active District Judges	0.0	0.0	0.0	0.0	0.0	1.0	0.0	0.0	0.0	
Senior/Former District Judges	0.0	0.0	0.0	0.0	0.0	0.0	0.0	0.0	0.0	
Active Statutory County Court Judges	0.0	0.0	0.0	0.0	0.0	0.0	0.0	0.0	0.0	(
Retired/Former Statutory County Court Judges	0.0	0.0	0.0	0.0	0.0	0.0	0.0	0.0	0.0	(
TOTAL Days Served	0.0	0.0	0.0	0.0	0.0	1.0	0.0	0.0	0.0	
residing Judges of Administrative Regions <sup>1</sup>										
ssignments within the Administrative Regions:										
Number of Assignments:										
Active Appellate Judges	0	0	0	0	0	0	0	0	0	
Senior/Former Appellate Judges	114	158	41	34	118	36	5	34	17	5
Active District Judges	34	142	9	17	46	19	20	63	74	4
Senior/Former District Judges	612	796	483	303	227	127	210	772	102	3,6
Active Statutory County Court Judges	11	44	4	0	0	2	10	13	12	3,0
Retired/Former Statutory County Court Judges	47	201	61	107	47	37	22	32	57	e
TOTAL Assignments	818	1,341	598	461	438	221	267	914	262	5,3
Days Served:										
Active Appellate Judges	0.0	0.0	0.0	0.0	0.0	0.0	0.0	0.0	0.0	
Senior/Former Appellate Judges	228.0	364.0	63.0	407.0	438.0	114.0	2.0	86.0	17.5	1,71
Active District Judges	41.0	51.0	9.0	10.0	114.0	174.0	2.0	71.0	0.0	47
Senior/Former District Judges	1,933.0	1,758.0	717.0	818.0	852.0	289.0	241.0	1,665.0	207.5	8,48
Active Statutory County Court Judges	18.0	12.0	4.0	0.0	0.0	97.0	0.0	25.0	0.0	15
Retired/Former Statutory County Court Judges	124.0	461.0	115.0	147.0	188.0	43.5	22.0	56.0	93.0	1,24
TOTAL Days Served	2,344.0	2,646.0	908.0	1,382.0	1,592.0	717.5	267.0	1,903.0		12,07
ssignments from Other Administrative Regions:										
Number of Assignments:										
Senior/Former Appellate Judges	0	11	0	0	0	1	2	0	0	
Active District Judges	0	4	0	0	0	0	1	0	0	
Senior/Former District Judges	29	20	15	23	2	26	31	34	27	2
Active Statutory County Court Judges	0	0	1	0	0	0	0	0	0	
Retired/Former Statutory County Court Judges	0	22	3	8	1	0	1	22	0	
TOTAL Assignments	29	57	19	31	3	27	35	56	27	2
Days Served:										
Senior/Former Appellate Judges	0.0	40.0	0.0	0.0	0.0	1.0	2.0	0.0	0.0	4
Active District Judges	0.0	4.0	0.0	0.0	0.0	5.0	1.0	0.0	0.0	1
Senior/Former District Judges	195.0	43.0	34.0	64.5	5.0	62.5	64.0	71.0	23.0	56
Active Statutory County Court Judges	0.0	0.0	0.0	0.0	0.0	0.0	0.0	0.0	0.0	
Retired/Former Statutory County Court Judges	0.0	26.0	1.0	26.5	3.0	0.0	1.0	36.0	0.0	9
TOTAL Days Served	195.0	113.0	35.0	91.0	8.0	68.5	68.0	107.0	23.0	70
e Supreme Court for Disciplinary Proceedings <sup>2</sup>										
Number of AssignmentsActive District Judges	0	22	4	3	4	0	0	0	0	
Days ServedActive District Judges	0.0	12.0	0.0	0.0	4.0	0.0	0.0	0.0	0.0	1
Days ServedActive District Judges										
·										
Trial Court Assignments	047	1 420	633	405	445	340	202	070	300	
Trial Court Assignments umber of Assignments	847	1,420	622	495	445	249	302	970	289	
ITrial Court Assignments lumber of Assignments lays Served ssignments to Other Administrative Regions	847 2,539.0 11	1,420 2,771.0 7	622 943.0 28	495 1,473.0 11	445 1,604.0 1	249 787.0 7	302 335.0 6	970 2,010.0 9		5,6 12,803

<sup>:</sup> Assignment authorized by Sections 74.056 and 75.002, Texas Government Code. Assignment authorized by Rule 3.02, Texas Rules of Disciplinary Procedure.

#### Justice Courts

As amended in November 1983, the Texas Constitution provides that each county is to be divided, according to population, into at least one, and not more than eight, justice precincts, in each of which is to be elected one or more justices of the peace. As of September 1, 2014, 817 justice courts were in operation.

317 justice courts

Generally, the justice courts have:

- Original jurisdiction in misdemeanor criminal cases where punishment upon conviction may be by fine only
- Exclusive jurisdiction of civil matters when the amount in controversy does not exceed \$200
- Concurrent jurisdiction with the county courts when the amount in controversy exceeds \$200 but does not exceed \$10,000
- Jurisdiction over forcible entry and detainer cases

Trials in justice courts are not "of record." Appeals from these courts are by trial de novo in the constitutional county court, the county court at law, or the district court.

The justice of the peace also serves in the capacity of a committing magistrate, with the authority to issue warrants for the apprehension and arrest of persons charged with the commission of felony or misdemeanor offenses. As a magistrate, the justice of the peace may hold preliminary hearings, reduce testimony to writing, discharge the accused, or remand the accused to jail and set bail. In addition, the justice of the peace serves as the coroner in those counties where there is no provision for a medical examiner, serves as an ex officio notary public, and may perform marriage ceremonies for additional compensation.

#### **Municipal Courts**

Under its constitutional authority to create "such other courts as may be provided by law," the Legislature has created municipal courts in each incorporated municipality in the state. In lieu of a municipal court created by the Legislature, municipalities may choose to establish municipal courts of record. As of September 1, 2014, there were 927 municipal courts, 158 of which indicated that they were a court of record.

158 municipal courts are courts of record

The jurisdiction of municipal courts is provided in Chapters 29 and 30 of the Texas Government Code. Municipal courts have:

- Original and exclusive jurisdiction over criminal violations of certain municipal ordinances and airport board rules, orders, or resolutions that do not exceed \$2,000 in some instances and \$500 in others
- Concurrent jurisdiction with the justice courts in certain misdemeanor criminal cases

In addition to the jurisdiction of a regular municipal court, municipal courts of record also have jurisdiction over criminal cases arising under ordinances authorized by certain provisions of the Local Government Code. The municipality may also provide by ordinance that a municipal court of record have additional jurisdiction in certain civil and criminal matters.

Municipal judges also serve in the capacity of a committing magistrate, with the authority to issue warrants for the apprehension and arrest of persons charged with the commission of felony or misdemeanor offenses. As a magistrate, the municipal judge may hold preliminary hearings, reduce testimony to writing, discharge the accused, or remand the accused to jail and set bail.

Trials in municipal courts are not generally "of record"; many appeals go to the county court, county court at law, or district court by a trial *de novo*. Appeals from municipal courts of record are generally heard in the county criminal courts, county criminal courts of appeal or municipal courts of appeal. If none of these courts exist in the county or municipality, appeals are to a county court at law.

### **Judicial Administration**

The Texas Supreme Court has constitutional responsibility for the efficient administration of the judicial system and possesses the authority to make rules of administration applicable to the courts. <sup>12</sup> Under the direction of the chief justice, the Office of Court Administration aids the Supreme Court in carrying out its administrative duties by providing administrative support and technical assistance to all courts in the state.

The Supreme Court and the Texas Legislature also receive recommendations on long-range planning and improvements in the administration of justice from the Texas Judicial Council, a 22-member advisory board composed of appointees of the judicial, executive, and legislative branches of government.

The chief justice of the Supreme Court, presiding judge of the Court of Criminal Appeals, chief justices of each of the 14 courts of appeals, and judges of each of the trial courts are generally responsible for the administration of their respective courts. Furthermore, there is a local administrative district judge in each county, as well as a local administrative statutory county court judge in each county that has a statutory county court. In counties with two or more district courts, a local administrative district judge is elected by the district judges in the county for a term not to exceed two years. Similarly, in counties with two or more statutory county courts, a local administrative statutory county court judge is elected by the statutory county court judges for a term not to exceed two years. The local administrative judge is charged with implementing the local rules of administration, supervising the expeditious movement of court caseloads, and other administrative duties. <sup>14</sup>

To aid in the administration of justice in the trial courts, the state is divided into nine administrative judicial regions. With the advice and consent of the Senate, the Governor appoints one of the active or retired district judges, or a retired appellate court judge who has district court experience residing in each region, as the presiding judge.

The chief justice of the Supreme Court may convene periodic conferences of the chief justices of the courts of appeals, as well as periodic conferences of the nine presiding judges to ensure the efficient administration of justice in the courts of the state.



Supreme Court of Texas Building, Austin, Texas

<sup>12</sup> Article V, Section 31 of the Texas Constitution.

<sup>13</sup> In accordance with Section 74.091 or Section 74.0911, Texas Government Code.

<sup>14</sup> The administrative responsibilities of the local administrative judge are detailed in Section 74.092, Texas Government Code.

# Information About Texas Judges

# For the Fiscal Year Ended August 31, 2014



### Judicial Qualifications and Selection in the State of Texas

#### Supreme Court

Number: 1 chief justice and 8 justices.

Selection: Partisan, statewide election. Vacancies between elections filled by gubernatorial appointment with advice and consent of Senate.

Qualifications: Citizen of U.S. and of Texas; age 35 to 74; and a practicing lawyer, or lawyer and judge of court of record together, for at least 10 years.

Term: 6 years.

#### **Court of Criminal Appeals**

Number: 1 presiding judge and 8 judges. Selection: Partisan, statewide election. Vacancies between elections filled by gubernatorial appointment with advice and consent of Senate.

Qualifications: Citizen of U.S. and of Texas; age 35 to 74; and a practicing lawyer, or lawyer and judge of court of record together, for at least 10 years.

Term: 6 years.

#### Civil Appeals

### Courts of Appeals

Number: Each court has 1 chief justice and from 2 to 12 additional justices, for a total of 80 justices statewide.

Selection: Partisan election within each court of appeals district. Vacancies between elections filled by gubernatorial appointment with advice and consent of Senate.

Qualifications: Citizen of U.S. and of Texas; age 35 to 74; and a practicing lawyer, or lawyer and judge of court of record together, for at least 10

Term: 6 years.

#### **District Courts**

Number: 1 judge per court.

Selection: Partisan, district-wide election. Vacancies between elections filled by gubernatorial appointment with advice and consent of

Qualifications: Citizen of U.S. and of Texas; age 25 to 74; resident of the district for 2 years; and a practicing lawyer or judge, or both

Term: 4 years.

# Criminal Appeals

combined, for 4 years.

#### Appeals of Death Sentences

#### County-Level Courts

#### **Constitutional County Courts**

Number: 1 judge per court. Selection: Partisan, county-wide election. Vacancies between elections filled by appointment by county commissioners.

Qualifications: "Shall be well informed in the law of the State." (Law license not required.)

Term: 4 years.

#### **Statutory County Courts**

Number: 1 judge per court. Selection: Partisan, county-wide election. Vacancies between elections filled by appointment by county commissioners.

Qualifications: Citizen of U.S., age 25 or older; resident of county for at least 2 years; and licensed attorney who has practiced law or served as a judge for 4 years.

Term: 4 years.

#### **Statutory Probate Courts**

Number: 1 judge per court. Selection: Partisan, county-wide election. Vacancies between elections filled by appointment by county commissioners.

Qualifications: Citizen of U.S., age 25 or older; resident of county for at least 2 years; and licensed attorney who has practiced law or served as a judge for 5 years.

Term: 4 years.

#### **Justice Courts**

Number: 1 judge per court.

Selection: Partisan, precinct-wide election.

Qualifications: No specific statutory or constitutional provisions apply.

Term: 4 years.

#### **Municipal Courts**

Number: Generally, 1 court per incorporated municipality and 1 judge per court. Statutes allow some city governing bodies to establish more than 1 court and/or more than 1 judge per court.

Selection: Elected or appointed by the governing body of the city as provided by city charter or ordinance.

Qualifications: Determined by the governing body of the city.

Term: 2 or 4 years.

			Pro	tile ot Appell	Profile of Appellate and Trial Judges	ndges				
				As of Sep	As of September 1, 2014					
	Supreme	Court of Criminal	Court of	District	Criminal District	S	Probate	County	Justice	Municipal
	Court	Appeals	Appeals	Courts	Courts	at Law	Courts	Courts	Courts	Courts
NUMBER OF JUDGES:	4	·					9			
Number of Judge Positions	5 0	5 0	80	445	13	238	18	254	817	1,288
Imper or Judges	י ת	, ש	6/	443	13	727	T8	253	813 -	1,2//
Number of Vacant Positions	0	0	1	2	0	1	0	1	2	11
Number of Municipalities w/			:	:			:	:		926
Cities with No Courts	ı	ı	:	;	1	1	:	:	1	250
AGE OF JUDGES:	(6 = u)	(6 = u)	(8 = u)	(n = 439)	(n = 13)	(n = 224)	(n = 16)	(n = 235)	(11 = 777)	(n = 1,179)
Mean	57	61	57	55	57	61	57	62	59	09
Oldest	69	72	75	92	70	84	70	98	68	96
Youngest	44	20	39	34	43	37	43	37	29	24
RANGE OF AGE:										
Under 25	0	0	0	0	0	0	0	0	0	1
25 through 34	0	0	0	1	0	0	0	0	7	21
35 through 44	П	0	9	40	1	22	П	8	58	134
45 through 54	3	1	18	135	4	73	П	32	162	281
55 through 64	3	2	39	173	2	87	7	97	288	367
65 through 74	2	9	14	98	3	35	7	98	213	289
Over 75	0	0	1	4	0	7	0	12	49	98
GENDER OF JUDGES:	(6 = u)	(6 = u)	(62 = u)	(n = 443)	(n = 13)	(n = 237)	(n = 18)	(n = 253)	(n = 813)	(n = 1,277)
Males	7	4	45	309	8	163	12	228	515	796
Females	2	5	34	134	5	74	9	25	298	481
ETHNICITY OF JUDGES:	(n = 0)	(6 = u)	(n = 78)	(n = 428)	(n = 12)	(n = 227)	(n = 16)	(n = 243)	(n = 749)	(n = 1,127)
African-American	0	0	2	19	2	8	0	1	26	71
American Indian or Alaska Native	0	0	0	1	0	0	0	0	3	7
Asian or Pacific Islander	0	0	0	4	0	2	0	1	0	6
Hispanic/Latino	1	1	10	70	1	43	2	20	144	199
White (Non-Hispanic)	8	8	99	331	6	173	14	221	575	832
Other	0	0	0	3	0	1	0	0	1	6
LENGTH OF SERVICE:	(n = 9)	(n = 9)	(n = 79)	(n = 443)	(n = 13)	(n = 237)	(n = 18)	(n = 253)	(n = 813)	(n = 1,554)
Average	7 Yr 5 Mo	14 Yr 4 Mo	8 Yr 10 Mo	9 Yr 10 Mo	6 Yr 1 Mo	10 Yr 11 Mo	13 Yr 5 Mo	8 Yr 5 Mo	10 Yr 3 Mo	9 Yr 9 Mo
Longest	25 Yr 8 Mo	21 Yr 8 Mo	20 Yr 6 Mo	33 Yr 8 Mo	19 Yr 6 Mo	38 Yr 5 Mo	33 Yr 0 Mo	35 Yr 8 Mo	51 Yr 5 Mo	49 Yr 10 Mo
RANGE OF SERVICE ON THIS COURT	IN YEARS:									
Under 1 Year	1	0	9	14	1	3	0	12	25	71
1 through 4	4	1	22	121	3	20	7	77	200	476
5 through 9	3	0	15	132	7	51	2	69	190	425
10 through 14	0	2	22	70	1	44	1	37	147	252
15 through 19	0	2	13	92	1	44	2	40	150	155
20 through 24	0	1	1	23	0	14	3	10	55	92
25 through 29	1	0	0	15	0	11	2	7	23	51
30 through 34	0	0	0	3	0	1	1	0	14	33
35 through 39	0	0	0	0	0	1	0	1	9	11
Over 40	0	0	0	0	0	0	0	0	3	6

# Profile of Appellate and Trial Judges

			Prof	ile of Appella As of Septe	Profile of Appellate and Trial Judges As of September 1, 2014	rdges				
		Court of								
	Supreme	Criminal	Court of	District	<b>Criminal District</b>	<b>County Courts</b>	Probate	County	Justice	Municipal
	Court	Appeals	Appeals	Courts	Courts	at Law	Courts	Courts	Courts	Courts
FIRST ASSUMED OFFICE BY:	(n = 0)	(n = 0)	(n = 78)	(n = 443)	(n = 13)	(n = 238)	(n = 18)	(n = 253)	(n = 813)	(n = 1,275)
Appointment	7 (78%)	2 (22%)	44 (56%)	167 (38%)	2 (15%)	64 (27%)	5 (28%)	52 (21%)	240 (30%)	1,562 (123%)
Election	2 (22%)	7 (78%)	34 (44%)	276 (62%)	11 (85%)	175 (74%)	13 (72%)	201 (79%)	574 (71%)	20 (2%)
EDUCATION:	(6 = u)	(6 = u)	(n = 78)	(n = 441)	(n = 13)	(n = 234)	(n = 19)	(n = 244)	(99 <i>L</i> = u)	(n = 1,220)
нідн ѕсноог:										
Attended	-	:				:	-		(%5) 68	22 (2%)
Graduated	-	-	-		-	:			723 (94%)	1,145 (94%)
COLLEGE:										
Attended	(%0) 0	(%0) 0	1 (1%)	3 (1%)	(%0) 0	3 (1%)	1 (5%)	42 (17%)	179 (23%)	147 (12%)
Graduated	9 (100%)	9 (100%)	74 (95%)	423 (96%)	12 (92%)	217 (93%)	18 (95%)	157 (64%)	256 (33%)	826 (68%)
LAW SCHOOL:										
Attended	(%0) 0	(%0) 0	(%0) 0	(%0) 0	(%0) 0	1 (0%)	(%0) 0	1 (0%)	2 (0%)	2 (0%)
Graduated	9 (100%)	9 (100%)	78 (100%)	441 (100%)	13 (100%)	233 (100%)	19 (100%)	35 (14%)	(%6) 89	713 (58%)
LICENSED TO PRACTICE LAW:	(6 = u)	(n = 0)	(n = 79)	(n = 443)	(n = 13)	(n = 237)	(n = 18)	(n = 253)	(n = 813)	(n = 1,277)
Number Licensed	9 (100%)	9 (100%)	79 (100%)	443 (100%)	13 (100%)	237 (100%)	18 (100%)	33 (13%)	(%8) 59	721 (56%)
Mean Year Licensed	1984	1977	1984	1985	1985	1986	1982	1983	1984	1986
YEARS LICENSED:										
4 Years or Less	0	0	0	0	0	0	0	0	0	7
5 to 9 Years	0	0	0	5	0	1	0	0	8	46
10 to 14 Years	0	0	3	25	1	15	2	0	3	58
15 to 19 Years	1	0	4	43	2	31	1	2	10	107
20 to 24 Years	2	0	16	81	1	39	1	7	10	131
25 to 29 Years	2	1	15	89	2	26	0	2	2	84
30 or More Years	4	8	41	221	7	92	14	16	34	288
ORIGINALLY CAME TO THIS COURT F	FROM:									
Attorney Private Practice	1 (11%)	2 (22%)	47 (59%)	-	-	-				-
Judge of Lower Court	(%29) 9	4 (44%)	23 (29%)	-	-	-				-
Legislative Service	0 (0%)	(%0) 0	(%0) 0		-	-				
Other Governmental Service	2 (22%)	3 (33%)	(%8) 9		-	-	-			
PREVIOUS EXPERIENCE:										
Prosecutor	1 (11%)	5 (56%)	15 (19%)	180 (41%)	5 (38%)	116 (49%)	5 (28%)	9 (4%)		-
Attorney Private Practice	9 (100%)	8 (89%)	30 (38%)	355 (80%)	10 (77%)	161 (68%)	16 (89%)	28 (11%)		-
Judge of Lower Court	6 (67%)	1 (11%)	21 (27%)	58 (13%)	3 (23%)	32 (14%)	3 (17%)	15 (6%)	-	1
County Commissioner	0 (0%)	0 (0%)	0 (0%)	0 (0%)	(%0) 0	0 (0%)	0 (0%)	28 (11%)	:	1

# **Appointed State Judges**

September 1, 2013 to August 31, 2014

#### Hon. Nathan L. Hecht

Chief Justice, Supreme Court Succeeding Hon. Wallace B. Jefferson (Retired)

#### Hon, Jeff Brown

Justice, Supreme Court
Succeeding Hon. Nathan L. Hecht
(Appointed Chief Justice)

#### **Hon. Kem Thompson Frost**

Chief Justice, 14th Court of Appeals Succeeding Hon. Adele Hedges (Retired)

#### Hon. John M. Bailey

Justice, 11th Court of Appeals Succeeding Hon. Terry McCall (Reached mandatory retirement age)

#### Hon. Ada Brown

Justice, 5th Court of Appeals Succeeding Hon. Mary Murphy (Retired)

#### Hon. Marc W. Brown

Justice, 14th Court of Appeals Succeeding Hon. Jeff Brown (Appointed to Supreme Court)

#### Hon. Leanne Johnson

Justice, 9th Court of Appeals Succeeding Hon. David Gaultney (Retired)

#### Hon. Craig T. Stoddart

Justice, 5th Court of Appeals Succeeding Hon. James Moseley (Retired)

#### Hon. Ken Wise

Justice, 14th Court of Appeals Succeeding Hon. Kem Thompson Frost (Appointed Chief Justice, 14th COA)

#### Hon. Jennifer Jackson Balido

Judge, 291st District Court Succeeding Hon. Susan Hawk (Resigned)

#### Hon. Elizabeth H. Beach

Judge, Tarrant Crim. District Court #1 Succeeding Hon. Sharen Wilson (Retired)

#### Hon. Samuel G. Dorfman

Judge, 334th District Court Succeeding Hon. Ken Wise (Appointed to 14th Court of Appeals)

#### Hon. Catherine V. Evans

Judge, 180th District Court Succeeding Hon. Marc W. Brown (Appointed to 14th Court of Appeals)

#### Hon. Alicia K. Franklin

Judge, 311th District Court Succeeding Hon. Denise Pratt (Resigned)

#### Hon. Darren (Bret) Griffin

Judge, 212th District Court Succeeding Hon. Susan Criss (Resigned)

#### Hon. Robert Hofmann

Judge, 452nd District Court Newly created court

### Hon. Rick J. Kennon

Judge, 368th District Court Succeeding Hon. Burt Carnes (Retired)

Hon. Thomas F. Rugg

### Hon. Stacey L. Mathews

Judge, 277th District Court Succeeding Hon. Ken Anderson (Resigned)

#### Hon. Ernest L. McClendon

Judge, 258th District Court Succeeding Hon. Elizabeth E. Coker (Resigned) Judge, 58th District Court Succeeding Hon. Robert J. Wortham (Resigned)

## Hon. Lorina I. Rummel

Judge, 144th District Court Succeeding Hon. Angus K. McGinty (Resigned)

#### Hon. Lindsey M. Scott

Judge, 252nd District Court
Succeeding Hon. Layne W. Walker
(Resigned)

#### Hon. David V. Stith

Judge, 319th District Court Succeeding Hon. Thomas Greenwell (Deceased)

#### Hon. Jaime E. Tijerina

Judge, 92nd District Court Succeeding Hon. Ricardo Rodriguez (Resigned)

# Salaries and Turnover of Elected State Judges

# For the Fiscal Year Ended August 31, 2014



# Salaries of Elected State Judges

Effective September 1, 2013, the annual state salary of a district judge increased from \$125,000 to \$140,000. While Chapter 32 of the Government Code authorizes the state salaries of district court judges to be supplemented from county funds, the total annual salary for a district judge is limited to a combined sum from state and county sources of \$5,000 less than the combined salary from state and county sources provided for a justice of a court of appeals.<sup>15</sup>

The annual state salary of a justice of a court of appeals is 110 percent of the annual state salary of a district judge. The chief justice of an appellate court receives \$2,500 more than the other justices of the court. While Chapter 31 of the Government Code authorizes salaries of the justices to be supplemented by the counties in each court of appeals district, the total salary for a justice of a court of appeals is limited to a combined sum from state and county sources of \$5,000 less than the state salary paid to a justice of the Supreme Court. This same provision limits the chief justices of the courts of appeals to receive a combined salary of \$2,500 less than the state salary paid to justices of the Supreme Court.

Salary Summary for Elected State Judges as of September 1, 2014							
Judge <sup>1</sup>	State Salary	Additional Compensation <sup>2</sup>	Other	Total			
Chief Justice – Supreme Court or Court of Criminal Appeals	\$170,500	N/A	N/A	\$170,500			
Justice – Supreme Court or Court of Criminal Appeals	\$168,000	N/A	N/A	\$168,000			
Chief – Court of Appeals	\$156,500	up to \$9,000³	N/A	up to \$165,500			
Justice – Court of Appeals	\$154,000	up to \$9,000³	N/A	up to \$163,000			
Presiding Judge of Administrative Judicial Region (active district judge)	\$140,000	up to \$18,000³	not to exceed \$33,000 <sup>4</sup>	up to \$191,000			
Presiding Judge of Administrative Judicial Region (retired or former judge)	N/A	N/A	\$35,000 - \$50,000 <sup>5</sup>	up to \$50,000			
District Judge – Local administrative judge who serves in county with more than 5 district courts	\$140,000	up to \$18,000³	\$5,0006	up to \$163.000			
District Judge	\$140,000	up to \$18,000³	N/A	up to \$158,000			
District Judge – Presiding judge of silica or asbestos multi-district litigation	\$140,000	up to \$18,000³	not to exceed \$33 ,000 <sup>7</sup>	up to \$191,000			
Retired Judge – Presiding judge of silica or asbestos multi-district litigation	\$140,000	\$18,000³	N/A	\$158,000 <sup>8</sup>			

Table 1 - Salary Summary for Elected State Judges

#### Notes:

- 1. Entitled to monthly longevity pay of 3.1 percent of current monthly state salary for each year of service credited in the retirement system after completing 16 years of service.
- 2. Additional compensation provided by counties in judicial and appellate districts for extra judicial service performed by judges and justices. Government Code Secs. 31.001 and 32.001.
- 3. The state salary of a district judge whose county supplement exceeds \$18,000, or appellate justice whose county supplement exceeds \$9,000, will be reduced by the amount of the excess so that the maximum salary the judge or justice receives from state and county sources is \$158,000 (district judge), \$163,000 (appellate justice), or \$165,500 (appellate chief justice). Government Code Secs. 659.012, 31.001 and 32.001.
- 4. Presiding judges' salary set by Texas Judicial Council. Government Code Sec. 74.051(b). Paid by counties in administrative judicial region on a pro rata basis based on population.
- 5. Presiding judges' salary based on number of courts and judges in region. Government Code Sec. 74.051(c). Paid by counties in administrative judicial region on a pro rata basis based on population.
- 6. Government Code Sec. 659.012(d).
- 7. Government Code Sec. 659.0125(a).
- 8. Government Code Sec. 659.0125(c).

Finally, the annual state salary of a justice of the Supreme Court or a judge of the Court of Criminal Appeals is 120 percent of the annual state salary of a district judge. The chief justice or presiding judge of these courts receives \$2,500 more than the other justices or judges on the courts.

Judges are also entitled to monthly longevity pay equal to 3.1 percent of their current monthly state salary for each year of service credited in the retirement system after completing 16 years of service. Longevity pay is not included as part of the judge or justice's combined salary from state and county sources for purpose of the salary limitations described above.

#### **Judicial Salaries Compared with Salaries of Private Practitioners**

In 2013, the State Bar of Texas conducted a survey of the salaries received by full-time, private practitioner attorneys in the state during the previous year. Overall, the average salary was \$161,560, while the median was \$123,982.

1	Compensation of Full-Time, Private Compensation of	vate Practitioners in 2013		
		Median Salary	Average Salary	
	Overall	\$123,982	\$161,560	
	Lawyers with 11 to 15 years of experience	\$146,634	\$186,200	
	Lawyers with 16 to 20 years of experience	\$159,308	\$207,737	
ı	0 0 0 0 0 0 0 0 0 0 0 0 0 0 0 0 0 0 0 0			

Source: State Bar of Texas, *Private Practitioner 2013 Income Fact Sheet* (Austin: Department of Research and Analysis, State Bar of Texas, 2014).

Table 2 - Compensation of Full-Time, Private Practitioners in 2013

#### Salaries of State Judges in the Six Most Populous States

Although Texas state judges received an increase in salary as of September 1, 2013, the state salaries of state judges in Texas continued to lag behind the salaries of judges at corresponding levels in four of the five states closest to Texas in population. Only justices of the court of last resort in Florida had lower salaries than their counterparts in Texas. Judges in the other five states all received increases in salary over the last year, though the increase had not yet been implemented in California.

Salaries of State Judges in the	Six Most Pop	oulous States	as of Octob	er 1, 2014 Lis	ted in Popul	ation Order
Judge	California	Texas	New York	Florida	Illinois	Pennsylvania
Chief Justice – Court of Last Resort	\$228,856	\$170,500	\$190,600	\$162,200	\$213,552	\$205,415
Associate Justice – Court of Last Resort	\$218,237	\$168,000	\$184,800	\$162,200	\$213,552	\$199,606
Chief – Intermediate Court of Appeals	\$204,599	\$156,500 <sup>1</sup> \$163,690 <sup>2</sup>	\$180,400	\$154,140	\$200,992	\$194,145
Justice – Intermediate Court of Appeals	\$204,599	\$154,000¹ \$162,906²	\$176,000	\$154,140	\$200,992	\$188,337
Judge – General Jurisdiction Trial Courts	\$178,789	\$140,000¹ \$155,799²	\$167,000	\$146,080	\$184,436	\$173,271

#### Notes:

- 1. Basic state salary. Does not include supplements paid by counties.
- 2. Average salary statewide, including supplements paid by counties as of October 1, 2014.

Table 3 - Salaries of State Judges in the Six Most Populous States as of October 1, 2014

# **Turnover of Elected State Judges**

#### **Extent of Turnover in the Judiciary**

In FY 2014, 555 judges served in the state's appellate and district courts. During this period, 22 judges left their current positions, representing a turnover rate of 4.0 percent. However, five judges were appointed to a higher-level state court position, making the turnover rate for judges leaving the state judiciary 3.1 percent. Of the 17 judges leaving the state judiciary, two (11.8 percent) left involuntarily due to reaching mandatory retirement age or defeat in reelection.

As a result, the voluntary turnover rate was 2.7 percent (15 judges, all of whom resigned or did not run for reelection).

Turnover of State Appella September 1, 2013 thro		es
	Number of Judges	Percentage of All Judges
Total Number of Appellate and District Judge Positions	555	100.0%
Judges Leaving Current Office	22	4.0%
Judges Leaving State Judiciary	17	3.1%
Judges Leaving State Judiciary Voluntarily	15	2.7%

Table 4 - Turnover of State Appellate and District Judges

Manner in Which State Appellate and District Judges Left Office September 1, 2013 through August 31, 2014								
Number of Judges Percentage of All Percentage of All Judges Leaving Office Judges								
Resigned	13	59.1%	2.3%					
Appointed/elected to higher state court	5	22.7%	0.9%					
Did not seek reelection	2	9.1%	0.4%					
Defeated in election	1	4.5%	0.2%					
Reached mandatory retirement age	1	4.5%	0.2%					
Deceased	0	0%	0%					
Removed from office/forced resignation	0	0%	0%					
Total	22	100.0%*	4.0%					

<sup>\*</sup>Note: Does not total to 100.0 percent due to rounding.

#### **Reasons for Voluntary Turnover**

Of the 15 judges who voluntarily left the state judiciary in FY 2014, 11 were sent OCA's judicial turnover survey and six judges responded. Respondents were asked to indicate which factor(s) influenced their decision to leave the state judiciary. Sixty-seven percent of respondents indicated that the judicial election process was a significant contributor to their departures, and 50 percent specified that retirement was a factor, 33 percent cited personal reasons, and 17 percent selected salary and self-employment as two other factors.

Judges were asked if certain factors would compel them to continue service as a state judge. Five of the six respondents indicated that changes in salary and retirement benefits or policies would be compelling. Four respondents indicated that a change in the judicial election process would affect their decisions, and three indicated a change in other benefits would be a factor.

#### **Next Steps for Judges after Resigning or Completing Their Terms**

Of the 15 judges who voluntarily left office in FY 2014, four retired but continued to work in the private sector, two obtained other positions with better compensation, one retired but continued to work in the private sector while serving as a visiting judge, one retired but continued to work in local government, one ran for another office, and one retired and chose not to continue to work.

Table 5 - Manner in Which State Appellate and District Judges Left Office

The survey also allowed respondents to share additional comments regarding the survey topic. In FY 2014, respondents provided the following comments:

- "Elections should be non-partisan. Judges should be barred from participating in party politics; not forced to do so."
- "Salary is far too low for the job."

Factors Influencing Respondents' Decision to Leave the State Judiciary September 1, 2013 through August 31, 2014								
"To a Very "To Some "To a Small Great Extent" Extent" Extent" "Not at All" No Answer								
Judicial Election Process	4 (67%)	1 (17%)	0 (0%)	1 (17%)	0 (0%)			
Retirement	3 (50%)	2 (33%)	0 (0%)	1 (17%)	0 (0%)			
Personal	2 (33%)	2 (33%)	0 (0%)	2 (33%)	0 (0%)			
Salary	1 (17%)	4 (67%)	0 (0%)	1 (17%)	0 (0%)			
Self-employment	1 (17%)	1 (17%)	0 (0%)	3 (50%)	1 (17%)			
Benefits	0 (0%)	2 (33%)	1 (17%)	3 (50%)	0 (0%)			
Advancement Opportunities	0 (0%)	1 (17%)	0 (0%)	5 (83%)	0 (0%)			
Working Conditions/Environment	0 (0%)	0 (0%)	1 (17%)	5 (83%)	0 (0%)			

Table 6 - Factors Influencing Respondents' Decision to Leave the State Judiciary, September 1, 2013 through August 31, 2014

Factors That Would Compel Judges to Continue Service as State Judge September 1, 2013 through August 31, 2014								
Yes No No Answer								
Change in Salary	5 (83%)	1 (17%)	0 (0%)					
Change in Retirement Benefits/Policies	5 (83%)	1 (17%)	0 (0%)					
Change in Judicial Election Process	4 (67%)	2 (33%)	0 (0%)					
Change in Other Benefits	3 (50%)	3 (50%)	0 (0%)					

Table 7 - Factors That Would Compel Judges to Continue Service as a State Judge, September 1, 2013 through August 31, 2014

Service After Resigning or Completing Their Terms September 1, 2013 through August 31, 2014							
	Number of Judges	Percentage of Judges Leaving Voluntarily					
Retire but continue to work in the private sector	4	27%					
Obtain another position with higher salary and/or better benefits	2	13%					
Retire but continue to work in the private sector and as a visiting judge	1	7%					
Retire but work in state or local government	1	7%					
Ran for another office	1	7%					
Retire and not continue to work	1	7%					
Unknown	5	33%					

Table 8 - Service After Resigning or Completing Their Terms, September 1, 2013 through August 31, 2014

# Activity of the Texas Courts



# Caseload Trends in the Appellate Courts

# Analysis of Activity for the Fiscal Year Ended August 31, 2014



# The Supreme Court

The Supreme Court has statewide, final appellate jurisdiction in most civil and juvenile cases. The Supreme Court's caseload can be broken down into three broad categories: determining whether to grant review of the final judgment of a court of appeals (i.e., to grant or not grant a petition for review); disposition of regular causes (i.e., granted petitions for review, accepted petitions for writs of mandamus or habeas corpus, certified questions, accepted parental notification appeals, and direct appeals); and disposition of numerous motions related to petitions and regular causes.

Regular Causes<sup>16</sup> - The 93 regular causes added to the court's docket in 2014 was 1.1 percent lower than the number added the year before (94 causes) and was the lowest number of causes added in the past 30 years.

The court disposed of 96 causes in 2014, 4.0 percent fewer than the number disposed of in the previous year. The number of causes disposed exceeded the number of causes added, resulting in a clearance rate of 103.2 percent. The number of causes pending at the end of the year decreased by 3 to 45—the lowest number of causes pending at the end of the fiscal year since 1995.

The Supreme Court reversed the decision of the intermediate appellate court in approximately 60 percent of cases in which it granted a petition for review. It affirmed a decision in 16.7 percent of cases and issued a mixed decision in 10.3 percent of cases.

### Disposed of 96 causes

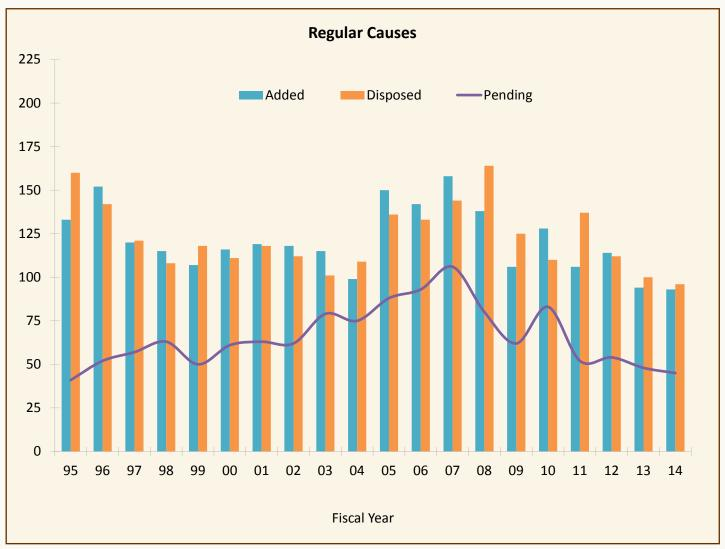


Figure 6 - Regular Causes

<sup>16 &</sup>quot;Regular causes" involve cases in which four or more of the justices have decided in conference that a petition for review, petition for writ of mandamus or habeas corpus, or parental notification appeal should be reviewed. Regular causes also include direct appeals the court has agreed to review and questions of law certified to it by a federal appellate court that the court has agreed to answer. Most regular causes are set for oral argument in open court and are reported in written opinions. However, a petition may be granted and an unsigned opinion (per curiam) issued without oral argument if at least six members of the court vote accordingly.

Petitions for Review<sup>17</sup> – In 2014, 792 petitions for review were filed in the Supreme Court—an increase of 1.8 percent from the previous year. The number of petitions for review filed over the past five years remained relatively consistent.

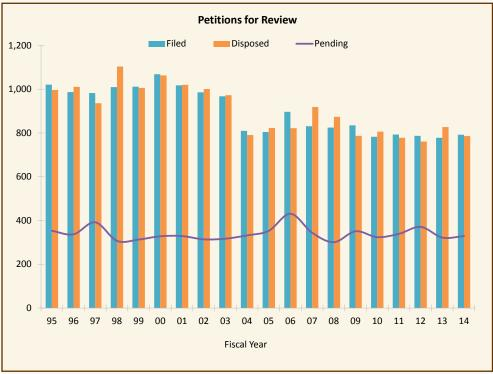


Figure 7 - Petitions for Review

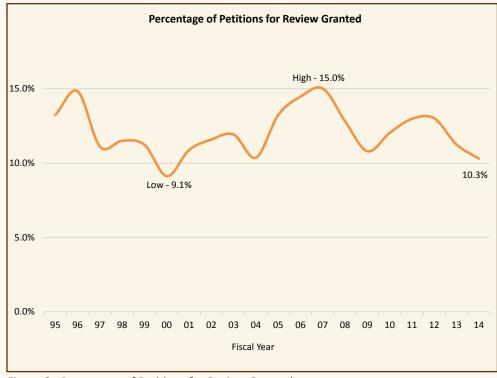


Figure 8 - Percentage of Petitions for Review Granted

<sup>17</sup> Petitions for review do not include petitions for writs of mandamus, petitions for writs of habeas corpus, petitions for writs of prohibition and injunction, petitions to publish, parental notification appeals, or petitions for temporary injunctions.

Just over half (53.5 percent) of the petitions for review filed during 2014 came from the five most populous counties—Harris (140), Dallas (102), Tarrant (58), Bexar (51), and Travis (72). Harris County alone accounted for 17.7 percent of petitions filed. Approximately 22 percent of petitions for review were filed from the First and Fourteenth Courts of Appeals in Houston.

The Supreme Court disposed of 786 petitions for review, a decrease of 5.0 percent from the previous year (827 petitions). Since the number of petitions disposed was less than the number of petitions filed, the clearance rate dropped to 99.2 percent, and the number of petitions pending at the end of the fiscal year rose 2.2 percent to 329.

Initial review was granted most frequently in petitions filed from the 13th COA

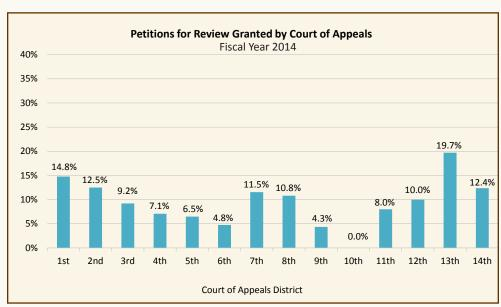


Figure 9 - Petitions for Review Granted by Court of Appeals

Initial review was granted in 10.3 percent of the petitions for review disposed of in 2014. Initial review was granted most frequently (19.7 percent) in petitions filed from the Thirteenth Court of Appeals (Corpus Christi/Edinburg) and least frequently (0.0 percent) in petitions filed from the Tenth Court of Appeals (Waco).

Case Processing Times - The time from filing to disposition for all cases disposed of in 2014 averaged 155 days. The average time that an active case had been pending remained the same at 149 days; the average time from date of oral argument to disposition increased from 221 to 250 days; and the average time from granting of a petition to oral argument decreased from 132 to 104 days.

**Opinions Written** - The justices of the Supreme Court **issued 115 opinions** during the fiscal year, an increase of 3.6 percent from the number issued the previous year (111 opinions). Majority opinions accounted for over half (52.2 percent) of the total and was the highest percentage of majority opinions in the last two decades. Twenty percent of opinions were per curiam, 7.0 percent were concurring, 18.3 percent were dissenting, and 2.6 percent were "other" opinions. There were no concurring and dissenting opinions issued. Over the past five years, justices issued an average of 127 opinions per year.

Majority opinions accounted for 52.2% of total opinions issued

Supreme Court Case Processing Times FY 2014					
Measure	Average Time				
For cases disposed in FY 2014, time from filing to disposition	155 days				
For cases on docket in FY 2014:					
For active cases, time from filing of case to end of reporting period (Aug. 31, 2014)	149 days				
Time from filing to disposition of petition/motion	129 days				
Time from granting of petition to oral argument	104 days				
Time from filing of petition to release of per curiam opinion	551 days				
Time from date of oral argument to date of disposition	250 days				

Table - 9 - Supreme Court Case Processing Times

# **Supreme Court Activity**

# Fiscal Years 2005 through 2014

	2005	2006	2007	2008	2009	2010	2011	2012	2013	2014	10-Yr. Avg.
Regular Causes:1											
Added to docket	150	142	158	138	106	128	106	114	94	93	123
Disposed	136	133	144	164	125	110	137	112	100	96	126
Pending at end of year	88	93	106	80	62	83	52	54	48	45	71
Clearance rate	90.7%	93.7%	91.1%	118.8%	117.9%	85.9%	129.2%	98.2%	106.4%	103.2%	102.3%
Petitions for Review:											
Filed	805	897	831	825	835	783	793	787	778	792	813
Disposed:											
Granted	109	119	138	112	85	97	101	99	93	81	103
Other Dispositions	714	703	781	762	702	709	677	662	734	705	715
Pending at end of year	353	431	344	301	351	324	339	371	322	329	347
Clearance rate	102.2%	91.6%	110.6%	105.9%	94.3%	102.9%	98.1%	96.7%	106.3%	99.2%	100.7%
Other Writs and Motions:											
Filed	280	270	255	266	304	426	336	323	340	326	313
Disposed	283	274	274	283	284	423	332	336	328	335	315
Pending at end of year	97	97	77	58	78	85	87	74	78	71	80
Clearance rate	101.1%	101.5%	107.5%	106.4%	93.4%	99.3%	98.8%	104.0%	96.5%	102.8%	100.8%
Opinions Written	136	145	170	212	165	118	162	128	111	115	146

#### NOTE

1. "Regular causes" involve cases in which four or more of the justices have decided in conference that a petition for review, petition for writ of mandamus or habeas corpus, or parental notification appeal should be reviewed. Regular causes also include direct appeals the court has agreed to review and questions of law certified to it by a federal appellate court that the court has agreed to answer. Most regular causes are set for oral argument in open court and are reported in written opinions. However, a petition may be granted and an unsigned opinion (per curiam) issued without oral argument if at least six members of the court vote accordingly.

## Disposition of Petitions for Review by the Supreme Court September 1, 2013 through August 31, 2014

	Affirmed	Modified	Reversed	Dismissed	Other Disposition	Total	
Granted Petitions for Review	13	8	47	1	9	78	
% of Total Granted Petitions for Review	16.7%	10.3%	60.3%	1.3%	11.5%	100.0%	
	Initial Review Granted	Review Denied	Dismissed	Abated	Struck	Other Disposition	Total
Petitions for Review	81	656	36	4	8	1	786
% of Total Petitions for Review	10.3%	83.5%	4.6%	0.5%	1.0%	0.1%	100.0%

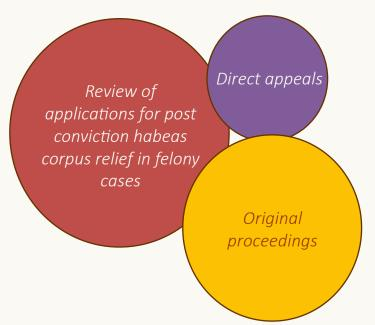
#### The Court of Criminal Appeals

Mandatory Caseload – The caseload of the Court of Criminal Appeals consists primarily of mandatory matters—review of applications for post conviction habeas corpus relief in felony cases, original proceedings, and direct appeals. In 2014, mandatory matters comprised approximately 77 percent of all cases added to the docket.

Overall, the number of mandatory matters added to the docket in 2014 (5,570 cases) **declined** by 5.2 percent from the previous year. In particular, applications for writs of habeas corpus **decreased** 3.3 percent to 4,746 cases and original proceedings decreased 15.8 percent to 802 cases, but direct appeals increased 46.7 percent to 22 cases.

Overall, disposition of mandatory matters decreased 8.3 percent from the previous year to 5,570 cases. Since the number of cases disposed and the number of cases added was the same, the clearance rate was 100.0 percent.

The court denied 50.5 percent of applications for writs of habeas corpus and denied 70.6 percent of original proceedings, compared to the denial of only 4.2 percent of direct appeals for habeas corpus and extraordinary matters that were filed and set.



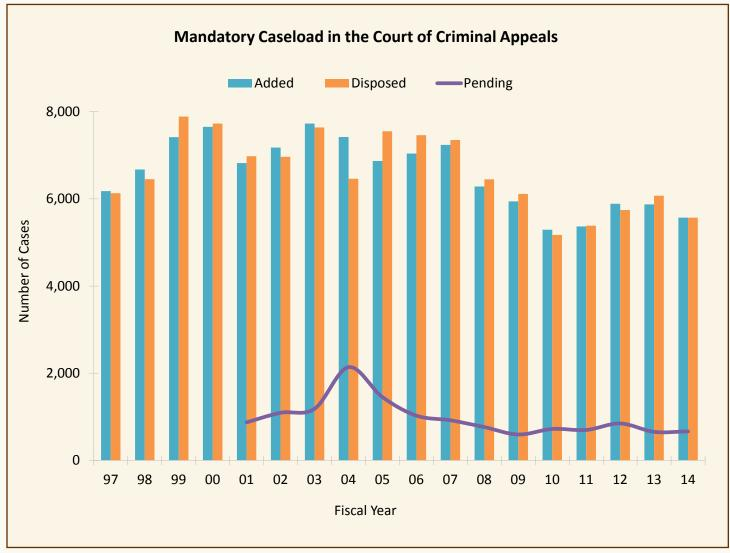


Figure 10 - Mandatory Caseload in the Court of Criminal Appeals

#### **Death Penalty Appeals**

Of the 12 direct appeal cases filed in 2014, 77.3 percent involved the death penalty. The 20-year low occurred in 2010 with 70.0 percent. In 2014, the court affirmed 10 of 12 death penalty cases. One case was reversed and remanded, and the other was abated and remanded.

77.3% of direct appeals involved death penalty

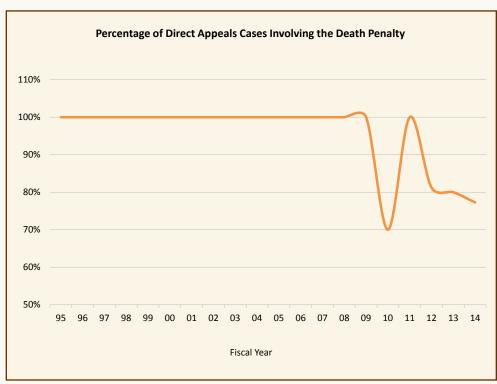


Figure 11 - Percentage of Direct Appeals Cases Involving the Death Penalty

10 of 12 death penalty cases were affirmed

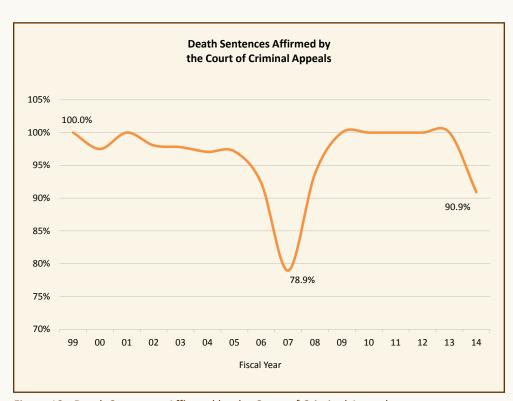


Figure 12 - Death Sentences Affirmed by the Court of Criminal Appeals

**Discretionary Caseload** – The number of petitions for discretionary review and redrawn petitions for discretionary review filed with the Court of Criminal Appeals decreased 7.1 percent in 2014 to 1,547 cases.

# The five most populous counties represented 47.1% of all petitions filed

Petitions filed from the five most populous counties—Harris, Dallas, Tarrant, Bexar, and Travis—represented 47.1 percent of all petitions filed in 2014, an increase of 3.5 percentage points from the previous year. Petitions filed from the remaining counties in the state decreased to 52.9 percent. Before 2005, these 249 counties had never accounted for more than 40 percent of petitions filed in any one fiscal year, but they have accounted for more than half since 2008.

In 2014, the number of petitions for discretionary review and redrawn petitions for discretionary review disposed (1,589 cases) decreased 5.5 percent from the previous fiscal year. Since the number of cases disposed outpaced the number of cases added, the clearance rate for this portion of the court's caseload was 102.7 percent. At the end of the fiscal year, 278 cases were pending—a 13.1 percent decrease from the number of cases pending at the end of the previous year.

Of the petitions and redrawn petitions for discretionary review disposed in 2014, initial review was granted in 8.2 percent of the cases.

Initial review was granted most frequently (19.7 percent) in petitions filed from the Sixth Court of Appeals (Texarkana) and was granted least frequently (3.2 percent) in petitions filed from the Thirteenth Court of Appeals (Corpus Christi/Edinburg).

**Opinions Written** - The judges of the Court of Criminal Appeals **issued 457 opinions** in 2014, an increase of 3.6 percent from the number issued the previous year (441 opinions). Of these, 29.3 percent of opinions were signed, 47.0 percent were per curiam, 12.0 percent were concurring, and 11.6 percent were dissenting.

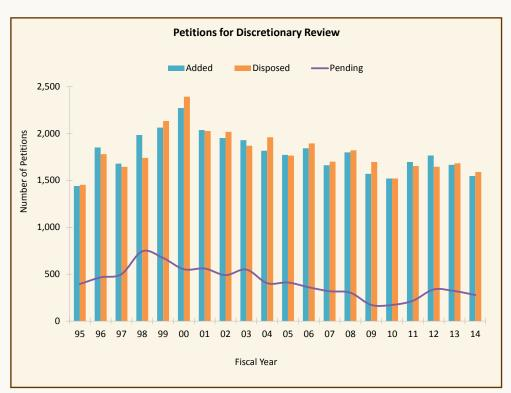


Figure 13 - Petitions for Discretionary Review

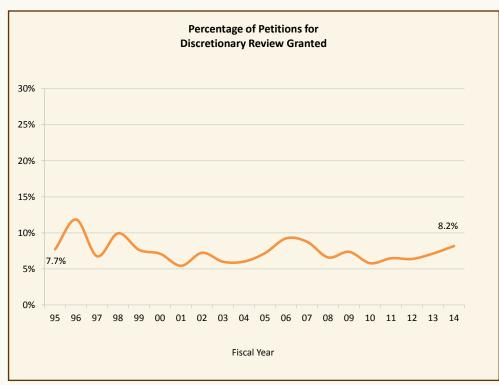


Figure 14 - Percentage of Petitions for Discretionary Review Granted

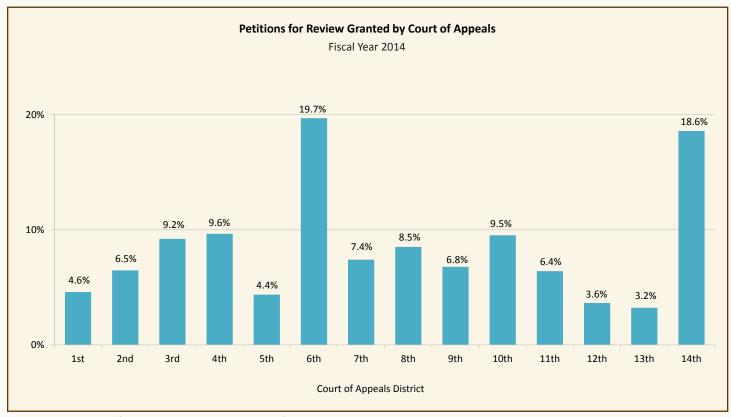


Figure 15 - Petitions for Review Granted by Court of Appeals

Court of Criminal Appeals Case Proces	sing Times
FY 2014	
Average time from filing to disposition for cases involv	ving:
Capital punishment	698 days
Application for writ of habeas corpus (received)	39 days
Application for writ of habeas corpus (filed & set)	8 days
Petition for discretionary review	73 days
Granted petition for discretionary review	198 days

Table 10 - Court of Criminal Appeals Case Processing



Court of Criminal Appeals Courtroom, Austin, Texas

#### Court of Criminal Appeals Activity Fiscal Years 2005 through 2014

	2005	2006	2007	2008	2009	2010	2011	2012	2013	2014	10-Yr Avg.
Direct Appeals:1											
Added to docket	27	18	18	15	17	20	15	16	15	22	18
Disposed	38	30	19	18	22	24	20	22	14	18	23
Pending at end of year	51	40	40	38	33	30	25	19	20	24	32
Clearance rate	140.7%	166.7%	105.6%	120.0%	129.4%	120.0%	133.3%	137.5%	93.3%	81.8%	123.0%
Applications for Writ of Hab	eas Corpus:2										
Filed	6,258	6,225	6,297	5,376	5,078	4,510	4,474	4,941	4,907	4,746	5,281
Disposed	6,810	6,620	6,407	5,512	5,224	4,402	4,498	4,809	5,083	4,733	5,410
Pending at end of year	1,300	885	782	648	501	611	584	721	547	571	715
Clearance rate	108.8%	106.3%	101.7%	102.5%	102.9%	97.6%	100.5%	97.3%	103.6%	99.7%	102.4%
Original Proceedings:3											
Filed	583	796	922	894	846	768	877	931	953	802	837
Disposed	702	812	924	918	868	747	867	912	974	819	854
Pending at end of year	99	101	98	78	60	80	89	107	88	70	87
Clearance rate	120.4%	102.0%	100.2%	102.7%	102.6%	97.3%	98.9%	98.0%	102.2%	102.1%	102.0%
Petitions for Discretionary F	Review:4										
Filed	1,898	2,017	1,810	1,904	1,703	1,605	1,803	1,872	1,786	1,676	1,807
Disposed	1,886	2,009	1,872	1,968	1,800	1,650	1,762	1,759	1,784	1,729	1,822
Pending at end of year	507	516	450	391	291	246	288	401	403	351	384
Clearance rate	99.4%	99.6%	103.4%	103.4%	105.7%	102.8%	97.7%	94.0%	99.9%	103.2%	100.8%
Motions Considered	1,382	1,576	1,707	1,463	1,789	1,434	1,573	1,715	1,636	2,144	1,642
Opinions Written	474	486	575	500	447	433	428	480	441	457	472

#### NOTES:

- Direct appeals include death penalty appeals and DNA appeals.
- Direct appeals include death penalty appeals and DNA appeals.

  Applications for writ of habeas corpus, though seeking relief from the Court of Criminal Appeals, must be filed in the trial court, which has 35 days in which to submit findings of fact, conclusions of law, and a recommendation to the Court of Criminal Appeals.

  Original proceedings are filed directly with the Court of Criminal Appeals. They include writs of certiorari, writs of habeas corpus, writs of mandamus, and writs of prohibition.

  Petitions for Discretionary Review include petitions for discretionary review, granted petitions for discretionary review, and redrawn petitions for discretionary review.

#### **Disposition of Cases by the Court of Criminal Appeals**

September 1, 2013 through August 31, 2014

	Affirmed	Reversed & Remanded	Abated & Remanded	Total			
Death Penalty Appeals	10	1	1	12			
	Granted	Denied/ Refused	Dismissed	Remanded to Trial Court	Struck	Untimely	Total
Habeas Corpus & Extraordinary Matters	173	8	5	3	0	0	189
Petitions for Discretionary Review <sup>1</sup>	130	1,305	4	0	111	39	1,589
	Affirmed	Reversed	Reversed & Remanded	Remanded	Mixed	Dismissed	Total
Granted Petitions for Discretionary Review	50	10	34	41	4	1	140
	Filed & Set	Denied	Remanded	Dismissed	Returned	Abated	Total
Applications for Writ of Habeas Corpus	187	2,296	290	1,768	1	0	4,544²
Original Proceedings	5	578	0	63	0	173	819
	Granted	Denied	Dismissed	Filed & Set	Remanded	Other	Total
Motions for Stay of Execution	0	12	0	0	0	0	12

#### NOTES:

- Includes redrawn petitions for discretionary review.
- Two 11.071 writs were granted.

#### The Courts of Appeals

### More than 11,100 cases added

Cases Filed – In 2014, the number of cases added in the Courts of Appeals overall decreased by 1.3 percent from the previous year to 11,101 cases. There was a 3.7 percent decrease in new filings and 16.7 percent increase in other cases. <sup>18</sup> The number of new cases filed and the total number of cases added in general was the lowest number filed or added since 2009.

#### All New Filings Civil - 51.5%, Criminal 48.5%

Civil cases accounted for 51.5 percent, and criminal cases 48.5 percent, of all new filings in 2014. Over the last decade, civil filings generally grew as a proportion of all new cases filed. For the second year in a row, the number of new civil cases filed exceeded the number of new criminal cases filed. Over the last 30 years, the only other time that this occurred was in 2006, when there was a difference of only 32 cases.

For the past two years, the number of new civil cases filed have exceeded the number of new criminal cases filed

Approximately 48 percent of all appeals filed in 2014 came from the state's five most populous counties—Harris, Dallas, Bexar, Tarrant, and Travis. Just over 17 percent came from Harris County, and Dallas County had the second most with 13.3 percent.

Cases Disposed – In 2014, the courts of appeals disposed of 11,549 cases—an increase of 0.4 percent compared to the previous year's dispositions. Almost two-fifths (39.4 percent) of the cases disposed of in 2014 were affirmed, 6.0 percent were reversed, 5.7 percent had a mixed disposition (i.e., affirmed in part and reversed in part), and 27.5 percent were dismissed. The remainder of cases had other dispositions.

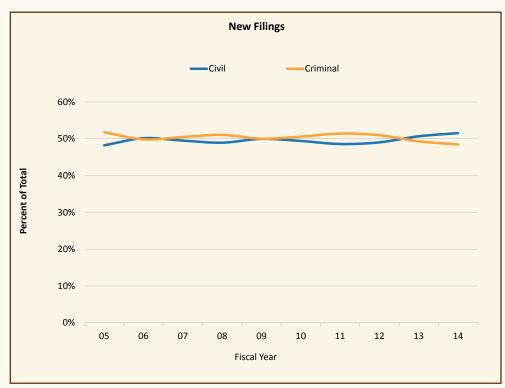


Figure 16 - New Filings (Civil and Criminal)

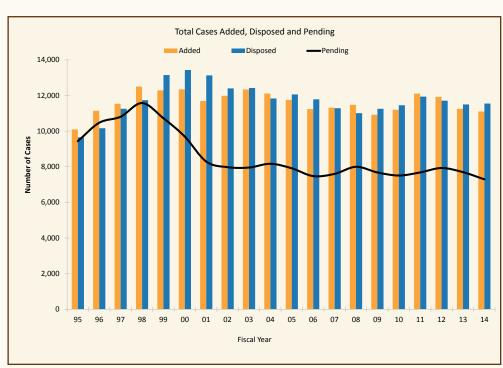


Figure 17 - Total Cases Added, Disposed and Pending

<sup>18</sup> Rehearings granted, cases reinstated, cases remanded from higher courts, and transferred cases.

The average time between filing and disposition for all cases decreased slightly from 8.7 to 8.6 months. For civil cases, the time to disposition decreased from 8.3 months in 2013 to 7.9 months in 2014 and tied 1997 and 2012 for the lowest time to disposition over the last 20 years. For criminal cases, the time to disposition increased from 9.1 months in 2013 to 9.2 months in 2014.

The average time between submission and disposition for all cases increased from 1.7 months in 2013 to 1.9 months in 2014. The average time for civil cases remained the same at 2.0 months, and the average time for criminal cases increased from 1.5 to 1.7 months.

The number of cases disposed of by the courts of appeals was 448 more than the number added, resulting in a clearance rate of 104.0 percent.

Cases Pending – At the end of 2014, a total of 7,294 cases were pending statewide, down 5.3 percent from the number pending at the end of the previous year. More than half (53.3 percent) of these cases had been pending for fewer than six months, and 81.9 percent had been pending for less than one year. The percentage of cases pending more than two years increased from 1.0 percent in 2013 to 1.2 percent in 2014.

**Opinions Written** – During 2014, the justices of the courts of appeals **issued** 10,797 opinions, 55.9 percent of which were published. Since 2004, the rate of publication has exceeded 50 percent due to a change in the Texas Rules of Appellate Procedure in 2003.<sup>19</sup>

**Docket Equalization** – To reduce disparities in the number of new cases filed per justice among the courts of appeals, the Supreme Court issues quarterly orders for the transfer of cases from those courts with higher new case filing rates per justice to those with lower rates.

In 2014, the statewide average number of new filings per justice was 120 cases before any transfers. The number of new cases filed per justice ranged from 78 cases in the Eighth Court of Appeals (El Paso) to 143 cases in the Second Court of Appeals (Fort Worth). The average percentage difference of the 14 courts from the statewide average was 13.6 percent.

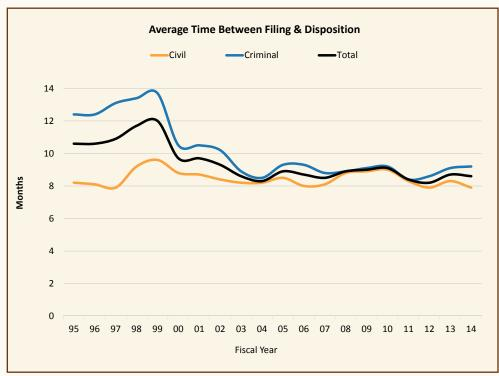


Figure 18 - Average Time Between Filing & Disposition

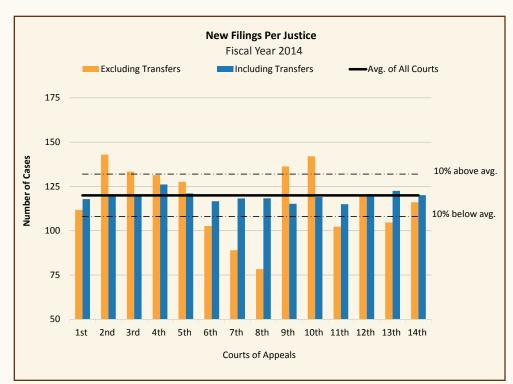


Figure 19 - New Filings Per Justice

Average number of new filings per justice was 120 cases before transfers

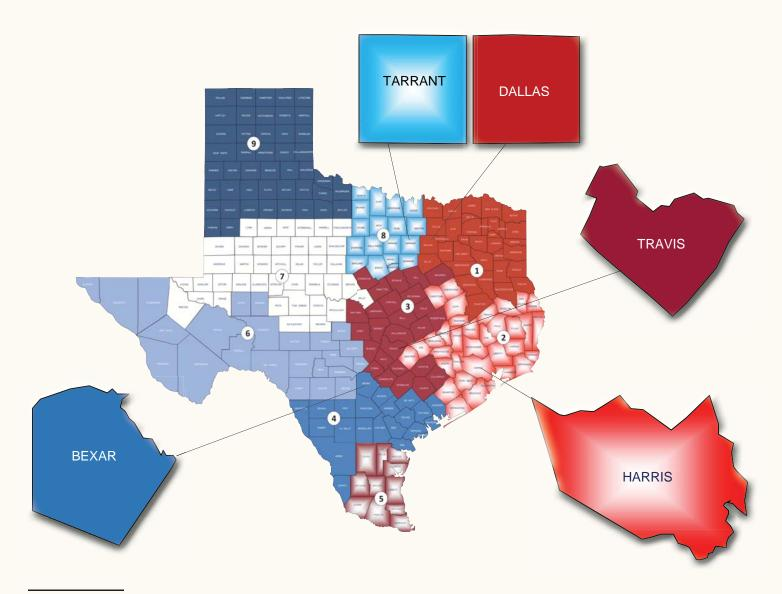
<sup>19</sup> An amendment to Rule 47, Texas Rules of Appellate Procedure, effective January 1, 2003, required all civil opinions to be made public (except those in parental notification of abortion matters) and abolished the "do not publish" designation in civil cases.

A total of 560 cases were transferred among the courts of appeals during the year in an effort to equalize the workloads of the courts. The Second Court of Appeals (Fort Worth) transferred out the most cases (158 cases), while the Eighth Court of Appeals (El Paso) received the largest number of transferred cases (121 cases).

As a result of these transfers, the number of cases filed per justice ranged from a low of 115 cases per justice in both the Ninth Court of Appeals (Beaumont) and Eleventh Court of Appeals (Eastland) to a high of 126 cases filed per justice in the Fourth Court of Appeals (San Antonio). After transfers, the average percentage difference of the 14 courts from the statewide average was only 1.8 percent—exceeding the goal of 10 percent, maximum, set by the Texas Legislature.<sup>20</sup>

	Five Counties from \ eals Were Filed in F\	
Civil Cases	Criminal Cases	Overall
Harris – 18.6% Dallas – 14.2% Bexar – 7.5% Travis – 6.2% Tarrant – 5.3%	Harris – 15.5% Dallas – 12.3% Tarrant – 8.3% Bexar – 6.2% Travis – 2.2%	Harris – 17.1% Dallas – 13.3% Bexar – 6.8% Tarrant – 6.7% Travis – 4.3%

Table 11 - Top Five Counties from Which Appeals Were Filed



<sup>20 &</sup>quot;It is the intent of the Legislature that the Supreme Court equalize the dockets of the 14 courts of appeals. Equalization shall be considered achieved if the new cases filed each year per justice are equalized by 10 percent or less among all the courts of appeals" (83rd Legislature, S.B. 1, Supreme Court Rider 3).

## Courts of Appeals Activity for Fiscal Years 2005 through 2014

	2005	2006	2007	2008	2009	2010	2011	2012	2013	2014	10-Yr. Avg.
Civil Cases:											
Cases added											
New filings	5,013	4,971	4,940	4,949	4,733	4,811	5,070	5,107	5,050	4,946	4,959
Other cases	378	419	378	353	408	401	490	458	436	477	420
Cases disposed	5,441	5,440	5,286	5,136	5,279	5,274	5,568	5,487	5,549	5,581	5,40
Cases pending at end of year	3,398	3,376	3,457	3,569	3,425	3,391	3,380	3,484	3,439	3,316	3,42
Clearance rate	100.9%	100.9%	99.4%	96.9%	102.7%	101.2%	100.1%	98.6%	101.1%	102.9%	100.5%
Avg. time between filing & disposition (months)	8.5	8.0	8.1	8.8	8.9	9.0	8.3	7.9	8.3	7.9	8.4
Avg. time between submission & disposition (months)	2.8	2.3	2.1	2.3	2.4	2.0	1.6	1.6	2.0	2.0	2.1
Criminal Cases:											
Cases added											
New filings	5,381	4,939	5,039	5,163	4,737	4,926	5,366	5,309	4,913	4,651	5,04
Other cases	982	908	960	1,008	1,043	1,063	1,178	1,049	853	1,027	1,00
Cases disposed	6,617	6,344	6,000	5,869	5,975	6,179	6,368	6,222	5,949	5,968	6,14
Cases pending at end of year	4,515	4,100	4,144	4,429	4,256	4,118	4,301	4,445	4,259	3,978	4,25
Clearance rate	104.0%	108.5%	100.0%	95.1%	103.4%	103.2%	97.3%	97.9%	103.2%	105.1%	101.89
Avg. time between filing & disposition (months)	9.3	9.3	8.8	8.9	9.1	9.2	8.4	8.6	9.1	9.2	9.
Avg. time between submission & disposition (months)	1.9	1.7	1.5	1.6	1.4	2.5	1.4	1.2	1.5	1.7	1.
All Cases:											
Cases added											
New filings	10,394	9,910	9,979	10,112	9,470	9,737	10,436	10,416	9,963	9,597	10,00
Other cases	1,360	1,327	1,338	1,361	1,451	1,464	1,668	1,507	1,289	1,504	1,42
Cases disposed	12,058	11,784	11,286	11,005	11,254	11,453	11,936	11,709	11,498	11,549	11,55
Cases pending at end of year	7,913	7,476	7,601	7,998	7,681	7,509	7,681	7,929	7,698	7,294	7,67
Clearance rate	102.6%	104.9%	99.7%	95.9%	103.0%	102.2%	98.6%	98.2%	102.2%	104.0%	101.19
Avg. time between filing & disposition (months)	8.9	8.7	8.5	8.9	9.0	9.1	8.4	8.2	8.7	8.6	8.
Avg. time between submission & disposition (months)	2.3	2.0	1.8	2.0	1.9	1.7	1.5	1.4	1.7	1.9	1.
Opinions Written	11,461	11,408	10,921	10,348	10,765	10,742	11,061	10,975	10,921	10,797	10,94

# Activity for the Fiscal Year Ended August 31, 2014

	1st Houston	2nd Fort Worth	3rd Austin	4th San Antonio	5th Dallas	6th Texarkana	7th Amarillo	8th El Paso	9th Beaumont	10th Waco	11th Eastland	12th Tyler	13th Corpus Christi/ Edinburg	14th Houston
Number of Justices	6	7	9	7	13	3	4	3	4	3	е	3	9	6
Civil Cases:														
Cases added	643	447	594	523	931	119	213	177	213	155	151	138	441	629
Cases disposed	929	463	609	538	1,009	119	195	172	197	164	167	147	418	707
Cases pending at end of year	444	232	360	268	516	55	142	204	166	78	130	62	265	394
Clearance rate (%)	105.1%	103.6%	102.5%	102.9%	108.4%	100.0%	91.6%	97.2%	92.5%	105.8%	110.6%	106.5%	94.8%	104.1%
Avg. time between filing & disposition (months)	9.3	6.4	8.5	6.3	8.1	4.5	8.0	13.2	8.3	6.5	10.6	6.7	7.0	7.4
Avg. % of cases filed but not yet disposed for < 2 years	98.7%	%8'96	93.6%	100.0%	98.4%	100.0%	100.0%	%0'.26	100.0%	97.2%	98.1%	100.0%	%8'66	100.0%
Avg. time between submission & disposition (months)	1.8	2.5	2.1	1.2	2.5	9:0	2.9	3.9	2.4	0.4	2.6	2.8	1.6	2.1
Avg. % of cases under submission for < 1 year	97.3%	88.1%	77.8%	%2'66	98.4%	100.0%	100.0%	95.7%	100.0%	100.0%	%8.96	100.0%	8.66	%6.66
Criminal Cases:														Γ
Cases added	268	496	284	382	1,147	269	303	186	249	249	219	236	452	637
Cases disposed	669	505	300	428	1,151	280	312	192	255	292	217	231	480	629
Cases pending at end of year	432	405	263	210	641	132	226	569	198	145	254	160	278	368
Clearance rate	123.1%	101.2%	105.6%	112.0%	100.4%	104.1%	103.0%	103.2%	102.4%	117.3%	99.1%	%6.76	106.2%	98.7%
Avg. time between filing & disposition (months)	10.8	10.5	13.7	7.5	7.2	6.5	9.2	16.1	8.7	6.6	15.1	9.1	7.9	7.1
Avg. % of cases filed but not yet disposed for < 2 years	%2'66	92.9%	96.1%	%6'66	%6.66	100.0%	100.0%	92.8%	100.0%	%6'86	99.5%	100.0%	99.7%	100.0%
Avg. time between submission & disposition (months)	2.1	3.1	1.1	1.2	1.7	0.8	1.6	4.4	1.7	0.3	1.7	1.3	1.3	1.3
Avg. % of cases under submission for < 1 year	%9.86	92.3%	100.0%	100.0%	99.1%	100.0%	100.0%	99.1%	100.0%	100.0%	88.9%	100.0%	100.0%	100.0%
All Cases:														
Cases added	1,211	943	878	902	2,078	388	516	363	462	404	370	374	893	1,316
Cases disposed	1,375	965	606	996	2,160	399	507	364	452	456	384	378	868	1,336
Cases pending at end of year	876	634	623	478	1,157	187	368	473	364	223	384	222	543	762
Clearance rate	113.5%	102.3%	103.5%	106.7%	104.0%	102.8%	98.3%	100.3%	97.8%	112.9%	103.8%	101.0%	100.6%	101.5%
Avg. time between filing & disposition (months)	10.0	8.5	10.2	6.8	7.6	5.7	8.9	14.8	8.5	8.5	13.1	8.1	7.5	7.3
Avg. % of cases filed but not yet disposed for < 2 years	99.5%	97.5%	94.7%	100.0%	99.5%	100.0%	100.0%	97.5%	100.0%	98.3%	80.66	100.0%	99.7%	100.0%
Avg. time between submission & disposition (months)	1.9	2.8	1.8	1.2	2.0	0.8	2.1	4.1	2.0	0.3	2.1	1.8	1.4	1.7
Avg. % of cases under submission for < 1 year	92.9%	90.4%	82.6%	8.66	98.7%	100.0%	100.0%	97.4%	100.0%	100.0%	97.8%	100.0%	%6:66	100.0%
Opinions Issued	1,290	922	934	1,003	1,722	386	550	366	457	435	360	388	764	1,220
Published Opinions	831	483	642	632	973	164	237	183	211	179	153	163	389	794

# Caseload Trends in the Trial Courts

# Analysis of Activity for the Fiscal Year Ended August 31, 2014



#### Trends in Texas District and County-Level Courts

Injury or damage cases not involving a motor vehicle declined to the lowest number since at least 1980

**Injury and Damage Cases** — Trends in the filings of injury or damage cases involving a motor vehicle were similar to filings of injury or damage cases not involving a motor vehicle from 1980 through 2008. In 1992 and 1993, each of the two case types accounted for half of the total injury or damage cases filed.

Multiple legislative changes during these years impacted the volume of cases filed. A wave of new filings hit the courts at the end of fiscal year 2003 as litigants attempted to get their cases filed before the Medical Malpractice and Tort Reform Act went into effect on September 1, 2003.<sup>21</sup>

Since 2009, the two case types have had divergent trends. Cases involving a motor vehicle increased 37 percent from 2009 to 2014. Cases not involving a motor vehicle declined 15 percent over the same period to the lowest number since at least 1980 (the first year that statistics began to be collected for this case type). In 2014, cases involving a motor vehicle accounted for 74 percent of all injury or damage cases filed—the highest percentage in the last 35 years.

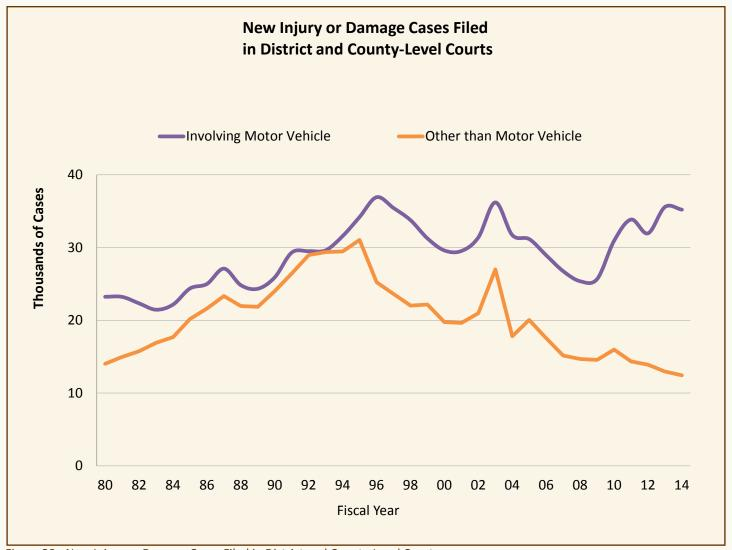


Figure 20 - New Injury or Damage Cases Filed in District and County-Level Courts

<sup>21</sup> Medical Malpractice and Tort Reform Act, 78th Legislature, R.S., Chap. 204, 2003 Tex. Sess. Law Serv. 847.

Family Law Cases — Although the number of divorce cases filed in district and county-level courts remained relatively steady over the past three decades, the number of cases involving "all other family law matters" grew 279 percent from 1985 to 2013 to an all-time high of 151,770 cases. Divorce and all other family law filings declined four percent from 2013 to 2014.

One factor that may be driving the general increase in "all other family law matters" is the increase in child support cases. The Texas Office of the Attorney General's Child Support Division reports that child support cases with court orders rose 476 percent from 211,085 in 1991 to 1,216,257 in 2014. This statistic does not include privately arranged child support cases; however, it does indicate the large growth in this type of case.

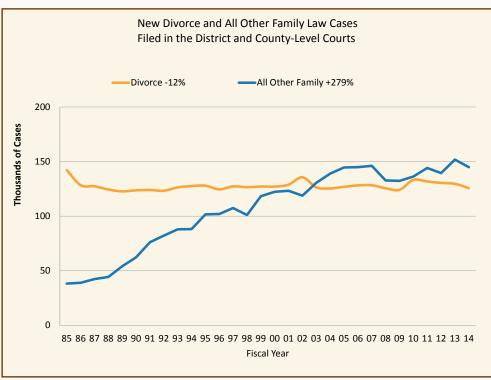
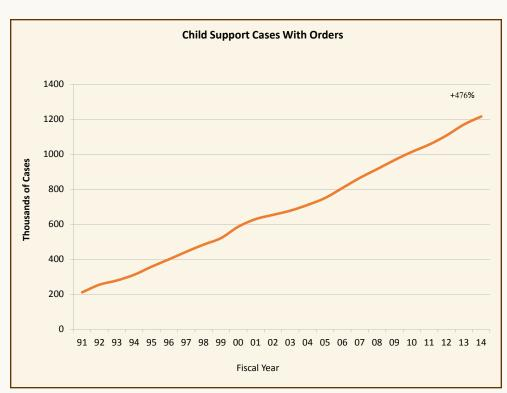


Figure 21 - New Divorce and All Other Family Law Cases Filed in the District and County-Level Courts

Child support cases with court orders rose 476% from 1991 to 1,216,257 in 2014







**Debt Cases** — Debt cases in county-level courts dropped 70 percent from the peak in 2007 to 27,078 cases in 2014—the lowest level since 1996 and 43 percent lower than the number filed in 1985.

In district courts, new filings dropped 31 percent from the peak in 2011 to 42,562 cases in 2014.

## Misdemeanor assault cases grew 421% from 1985 to 2014

Criminal Cases — Over the last 30 years, the categories with the largest increase in cases filed involved assaults. The number of misdemeanor assault cases grew 421 percent from 1985 to 2014. Since peaking in 2009 at 56,544 cases, the number of cases filed in 2014 decreased 16 percent. Over the last three decades, the number of felony assault or attempted murder cases grew 294 percent. Since peaking in 2011, the number of cases filed in 2014 declined 10 percent.

Misdemeanor drug offense cases increased 147 percent from 1985, but increased 395 percent from the lowest level of filings in 1991. The number of misdemeanor drug offense cases filed in 2014 (86,202 cases) was the largest number reported in the last 30 years.

Felony drug cases increased 267 percent over the last three decades. However, the number of cases filed in 2014 was 22 percent less than the peak number filed in 2007 (77,207 cases). The trends in felony drug case filings were mostly driven by possession cases. While drug sale and manufacture cases declined every year since 2007, possession cases dropped until 2010 then generally increased until 2014.

**DWI/DUID Cases** — The number of felony DWI cases filed in 2014 was 263 percent higher than the number filed three decades ago; however, it was nine percent lower than the number filed in 2013 (12,662 cases)—which was the largest number ever filed.

Misdemeanor DWI case filings, however, generally declined, dropping 46 percent from 1985 to 2014. The number of cases filed in 2014 (76,052 cases) was the lowest number reported over the last 30 years.

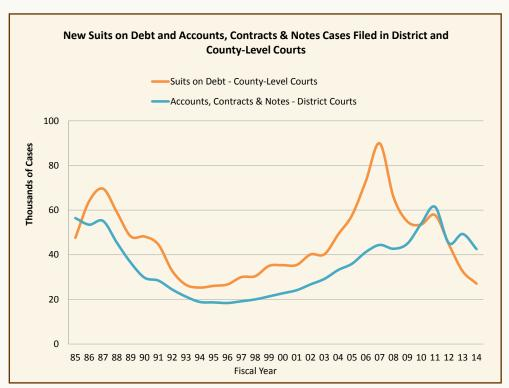


Figure 23 - New Suits on Debt and Accounts, Contracts & Notes Cases Filed in District and County-Level Courts

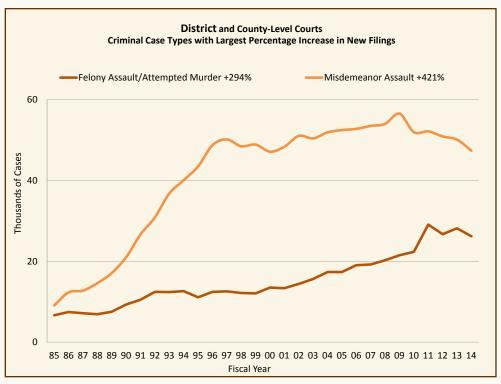


Figure 24 - District and County-Level Courts: Criminal Case Types with Largest Percentage Increase in New Filings

76,052 is the lowest number of DWI cases reported over the last 30 years





Jalopnik.com

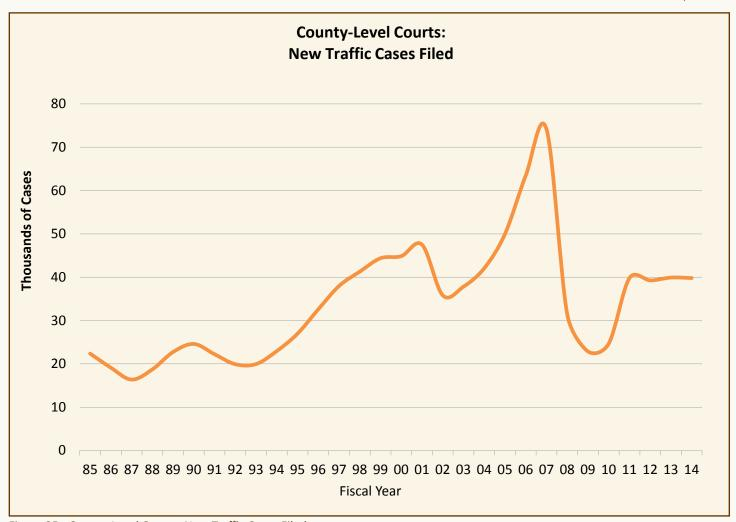


Figure 25 - County-Level Courts: New Traffic Cases Filed

# 847,000 civil, family, criminal, and juvenile cases filed

Cases Added — In 2014, more than 847,000 civil, family, criminal, and juvenile cases were filed in the state's 458 district courts—a decrease of 1.6 percent from the number filed the previous year and the lowest number of cases filed since 2004.<sup>22, 23</sup> The number of cases filed under all four categories decreased from the previous year — civil by 0.7 percent, family by 2.6 percent, criminal by 1.0 percent, and juvenile by 3.8 percent.

#### Family law cases were the largest share of cases added

Family law cases comprised the largest share (39.8 percent) of the cases added to the courts' dockets in 2014.

Criminal cases accounted for nearly 32 percent of cases added during the year. Drug offenses (drug possession, sale, and manufacture) accounted for the largest share of criminal filings, followed by "other felonies."

Civil cases comprised a quarter of cases added. Tax cases accounted for the largest share of civil cases filed, followed by debt and contract cases and civil cases related to criminal matters.

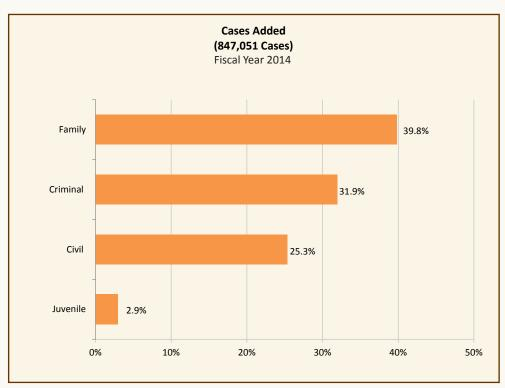


Figure 26 - Cases Added

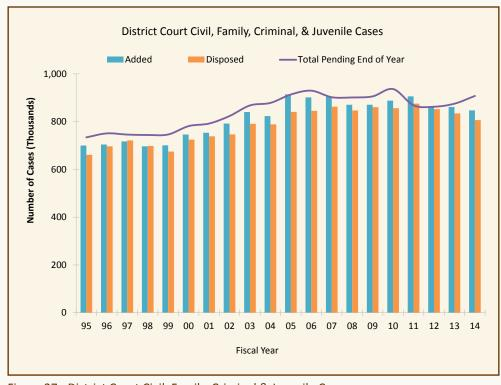


Figure 27 - District Court Civil, Family, Criminal & Juvenile Cases

<sup>22</sup> Family law caseload is discussed in the Family Cases section. Juvenile caseload is discussed in the Juvenile Cases section.

<sup>23 &</sup>quot;Filed" includes new cases, petitions for transfer to adult criminal court, motions to revoke, and other cases added to the docket.

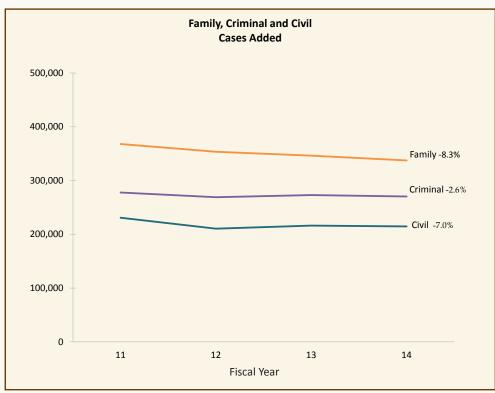


Figure 28 - Family, Criminal & Civil Cases Added

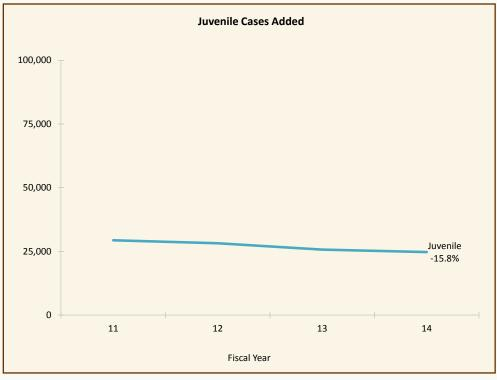


Figure 29 - Juvenile Cases Added

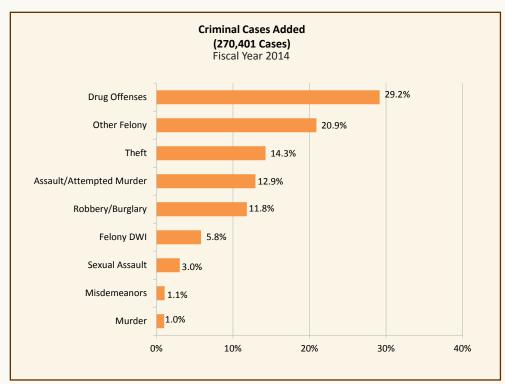


Figure 30 - Criminal Cases Added

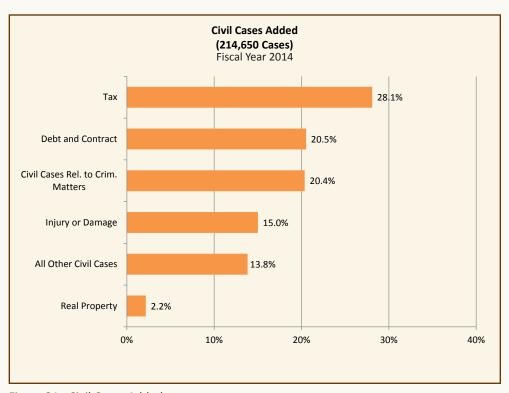


Figure 31 - Civil Cases Added

Clearance Rates — In 2014, district courts disposed of 806,393 civil, family, criminal, and juvenile cases, which was a decrease of 3.3 percent from the previous year.

Due to a greater decline in dispositions than in cases added, the overall case clearance rate fell to 95.2 percent – compared to 96.9 percent the previous year. The clearance rates for all four categories decreased from the previous year with civil cases having the largest decline from 96.5 percent in 2013 to 93.2 percent in 2014.

Manner of Disposition — District courts disposed of 261,949 criminal cases, a decrease of 1.6 percent from 2013. Defendants were convicted in 53.0 percent of the 206,861 cases that did not involve transfers or a motion to revoke probation. The highest conviction rate occurred in felony DWI cases, while the lowest rate occurred in cases involving aggravated assault or attempted murder. Overall, 94.7 percent of convictions were the result of a guilty or no contest plea.

Overall, 3.1 percent of all criminal cases (excluding motions to revoke probation) went to trial in 2014. The highest trial rate occurred in murder cases (27.8 percent), followed by capital murder cases (25.6 percent).

Of the 6,493 cases that went to trial, 39.9 percent were tried before a jury. Defendants were convicted in 81.1 percent of cases that went to jury trial, compared to 93.8 percent that were convicted in cases that were decided by a judge.

Dismissals accounted for approximately 20 percent of all criminal cases disposed of in 2014 (excluding motions to revoke probation). The highest rate of dismissal occurred in sexual assault of an adult (37.8 percent), followed by indecency with/sexual assault of a child (32.3 percent).

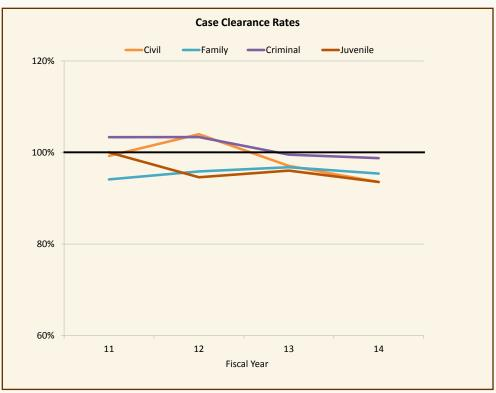


Figure 32 - Case Clearance Rates

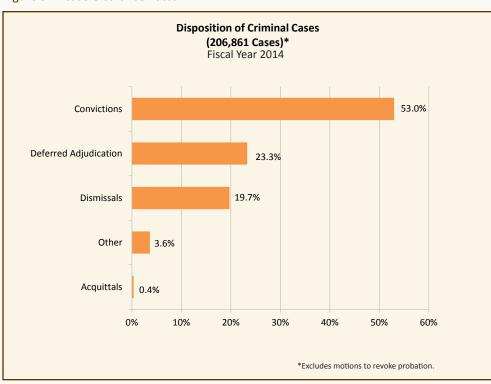


Figure 33 - Disposition of Criminal Cases

The highest conviction rate occurred in felony DWI cases, while the lowest rate occurred in cases involving aggravated assault or attempted murder.

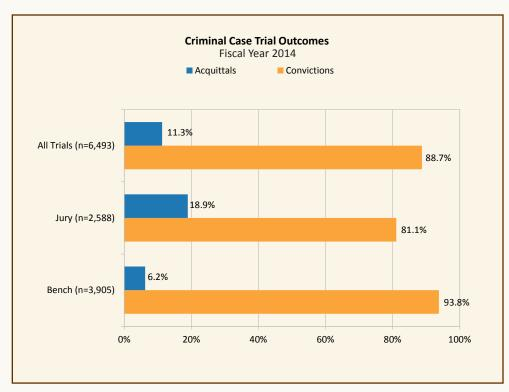


Figure 34 - Criminal Case Trial Outcomes

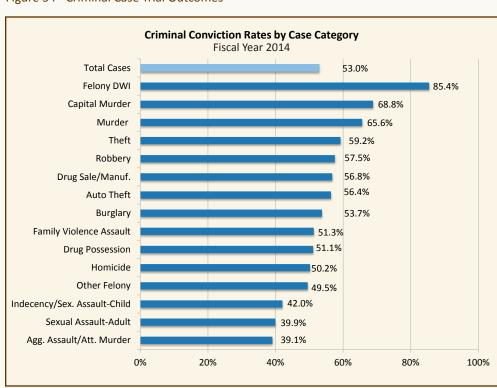


Figure 35 - Criminal Conviction Rates by Case Category

A total of 200,123 civil cases were disposed, a decrease of 4.1 percent from the previous year. Approximately 32 percent of the cases were dismissed by the plaintiff, followed by cases disposed by bench trial and default judgments with just over 15 percent each. Overall, only 0.5 percent of civil cases were disposed of by a jury verdict. The case categories with the highest jury trial rates were medical malpractice (3.4 percent) and motor vehicle (2.3 percent).

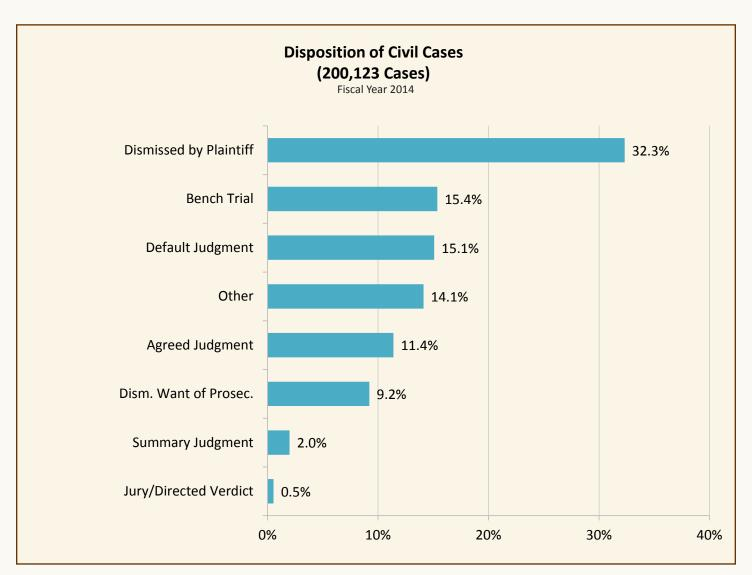


Figure 36 - Disposition of Civil Cases

Age of Cases Disposed — In 2014, 64.2 percent of criminal cases were disposed of within 180 days, which was slightly lower than the percentage (64.9 percent) disposed of within the same timeframe in the previous year.

Sixty-three percent of civil cases were disposed of within 12 months in 2014, a slight improvement from the 61.9 percent disposed of within the same time frame in 2013.

64.2% of criminal cases disposed of within 180 days

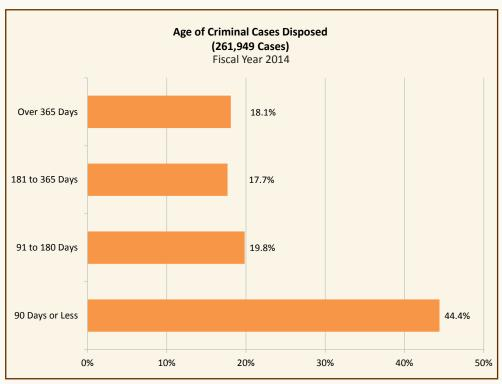


Figure 37 - Age of Criminal Cases Disposed

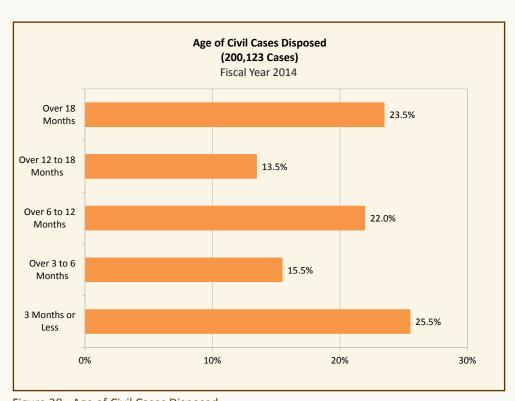


Figure 38 - Age of Civil Cases Disposed

Self-Represented Litigants — Self-represented litigants were most frequently involved in family cases in the district courts. In 2014, the petitioner was representing himself/herself at the time of filing in 19.4 percent of family cases, up from 16.5 percent in 2013. Approximately three percent of petitioners were self-represented at the time of filing in civil cases.

There is an estimated need of 585.6 FTE judicial officers statewide

Measuring District Court Workload - During 2007-08, an 18-month study was conducted on the work and caseload of judicial officers in Texas.24The assessment addressed the pertinent question of how many judicial officers (district judges, associate judges, masters, magistrates, and referees) are needed in Texas to provide for the handling of cases in the district courts. The basic methodology used by the National Center for State Courts is the calculation of the average amount of work time judicial officers devote to different types of cases. Because cases vary according to complexity, the averages, called "case weights," also vary. The case weights represent the average amount of time judicial officers spend on handling cases in the district courts. When the case weights are applied to filings in individual jurisdictions, the judicial workload can be calculated.

When the statewide case weights were applied to filings from 2014, the result was an estimated need of 585.6 FTE judicial officers statewide as of September 1, 2014. The estimated need by case type was 243.3 FTEs for criminal cases (or 41.5 percent), 196 FTEs for family cases (or 33.5 percent), 129 FTEs for civil cases (or 22.0 percent), and 17.3 FTEs for juvenile cases (or 3.0 percent). As of September 1, 2014, the state had 633.4 FTE judicial officers.

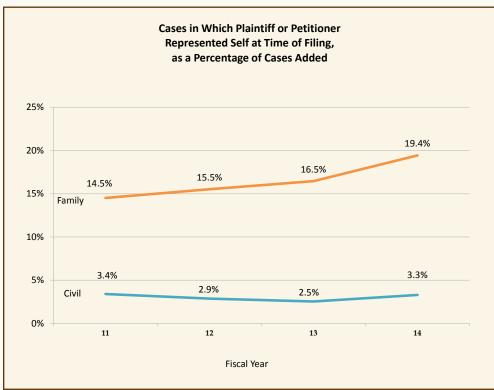


Figure 39 - Cases in Which Plaintiff or Petitioner Represented Self at Time of Filing, as a Percentage of Cases Added

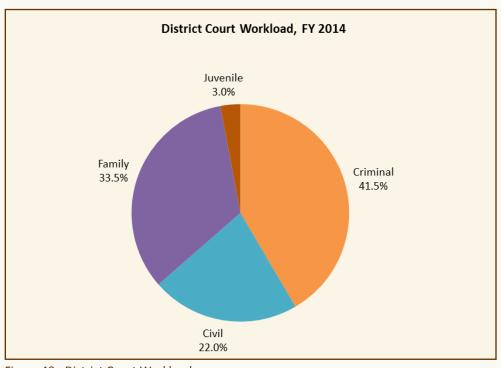


Figure 40 - District Court Workload

<sup>24</sup> Ostrom, Brian J., Matthew Kleiman and Neil LaFountain. *Measuring Current Judicial Workload in Texas, 2007*. Denver: National Center for State Courts, Court Consulting Services. June 2008. http://www.txcourts.gov/media/868706/Weighted-Caseload-StudyFinal-Report-July-7-08.pdf.

#### Activity Detail from September 1, 2013 to August 31, 2014

		CRIMI	NAL CASES	3				
Cases on Docket:	Capital Murder	Murder	Other Homicide	Agg. Assault or Attempted Murder	Sexual Assault of Adult	Indecency With or Sexual Assault of Child	Family Violence Assault	Aggravated Robbery or Robbery
Cases Pending 9/1/2013:								
Active Cases	798	1,653	886	16,534	1,994	7,745	3,894	6,319
Inactive Cases	112	709	417	4,564	775	3,944	1,130	1,794
Docket Adjustments	(13)	(70)	(2)	(224)	(23)	(32)	(30)	(46)
Cases Added:								
Filed by Indictment or Information	383	790	1,079	19,464	1,386	5,229	6,697	7,017
Other Cases Reaching Docket:								
Motions to Revoke Filed	4	19	350	6,010	311	1,031	2,031	2,267
Cases Reactivated	53	132	504	4,926	330	1,612	2,236	1,743
All Other Cases Added	31	44	5	556	62	211	198	287
Total Cases on Docket:	1,256	2,568	2,822	47,266	4,060	15,796	15,026	17,587
Dispositions:								
Convictions:								
Guilty Plea or Nolo Contendere	199	317	448	7,182	473	1,930	3,396	3,820
By the Court	8	14	10	365	23	82	28	142
By the Jury	100	169	22	274	89	310	64	175
Total Convictions	307	500	480	7,821	585	2,322	3,488	4,137
Placed on Deferred Adjudication	4	18	192	6,013	253	1,114	1,708	1,557
Acquittals:								
By the Court	1	3	2	67	8	11	9	3
By the Jury	5	26	7	106	27	86	21	25
Total Acquittals	6	29	9	173	35	97	30	28
Dismissals	114	188	268	5,035	554	1,784	1,431	1,216
Motions to Revoke:								
Granted/Revoked	0	11	154	2,603	148	468	1,069	1,090
Denied/Continued	2	5	172	2,880	145	396	783	1,038
All Other Dispositions	15	27	7	964	38	208	141	251
Total Cases Disposed	448	778	1,282	25,489	1,758	6,389	8,650	9,317
Placed on Inactive Status	65	159	502	5,396	352	1,669	2,184	1,848
Cases Pending 8/31/2014:								
Active Cases	754	1,627	1,042	16,739	1,977	7,698	4,170	6,512
Inactive Cases	113	740	411	4,676	770	4,041	1,100	1,809
Cases in Which								
Death Penalty Sought	11							
Death Penalty Not Sought	145							
Sentencing Information:								
Prison	270	449	277	3,819	480	2,145	1,395	3,287
State Jail	5	18	14	410	11	57	87	272
Local Jail	3	3	37	2,559	54	48	1,592	359
Probation/Community Supervision	6	12	163	2,092	79	380	664	420
Shock Probation	0	1	2	13	1	0	8	28
Fine Only	0	0	0	16	0	1	6	4
Other	8	5	1	138	12	38	64	36

#### Activity Detail from September 1, 2013 to August 31, 2014

				CRIMINA	AL CASES					
Cases on Docket:		Burglary	Theft	Auto Theft	Drug Sale or Manufacture	Drug Possession	Felony DWI	Other Felony	All Misde- meanors	Total Cases
Cases Pending 9/1/2013:										
Active Cases		13,050	17,701	4,337			11,284	39,966	3,729	170,38
Inactive Cases		4,186		1,312			3,753	15,033	225	61,46
Docket Adjustments		21	(19)	(157	(186)	(367)	(52)	(533)	776	(957
Cases Added:										
Filed by Indictment or Information		14,668	25,179	4,760	10,296	49,450	11,356	43,721	2,066	203,54
Other Cases Reaching Docket:										
Motions to Revoke Filed		7,238	6,738	1,318			4,106	11,566	701	61,33
Cases Reactivated		5,627	8,770	1,235			3,480	13,860	331	60,79
All Other Cases Added		478	458	82			284	1,223	128	5,510
Total Cases on Docket:		41,082	58,827	11,58	28,559	106,197	30,458	109,803	7,731	500,619
Dispositions: Convictions:										
Guilty Plea or Nolo Contendere		8,076	14,884	2,654	5,096	23,430	9,719	21,117	1,123	103,86
By the Court		355	400	53			350	931	37	3,663
By the Jury		107	67				88	331	8	2,098
Total Convictions		8,538	15,351	2,715		24,180	10,157	22,379	1,168	109,62:
Placed on Deferred Adjudication		4,174	5,766	88			267	9,928	253	48,20
Acquittals:										
By the Court		12	13		. 7	35	10	58	2	24:
By the Jury		19				45	9	82	3	490
Total Acquittals		31	28	4			19	140	5	732
Dismissals		2,556	4,116	1,07			1,153	11,178	651	40,78
		_,	,,	-,-,	-,	,,,,,,,,	1,177	,-,-	***	,
Motions to Revoke:  Granted/Revoked		3,749	3,586	770	1,132	7,896	1,788	5,681	387	30,538
Denied/Continued		2,853	2,534	36:		5,843	1,884	4,470	153	24,550
		589	660	130			295	1,584	934	7,510
All Other Dispositions										
Total Cases Disposed		22,490 5,792	32,041 9,107	5,950 1,33°			15,563 3,703	55,360 14,760	3,551 373	261,949 65,194
Placed on Inactive Status		3,792	9,107	1,33	3,639	14,106	3,703	14,700	373	03,19
Cases Pending 8/31/2014:										
Active Cases		12,920	18,121	4,37			11,333	40,367	3,843	176,568
Inactive Cases		4,231	9,377	1,337	3,548	11,504	3,835	15,249	231	62,972
Cases in Which										
Death Penalty Sought										
Death Penalty Not Sought										
Sentencing Information:										
Prison		4,280	1,735	314			3,895	9,303	24	40,579
State Jail		2,195		1,68			671	5,461	9	29,02
Local Jail		1,203		545			578	4,360	928	23,14
Probation/Community Supervision		2,029	2,743	469	1		4,772	5,310	181	25,993
Shock Probation		19		(			10	67	0	193
Fine Only		7	30	2		146	5	119	60	39
Other		108	142	20	81	344	34	279	9	1,325
A of C Di	90 Days	91 to	181 to	Over 365		litional Court A	•			otal
Age of Cases Disposed:	or Less	180 Days	365 Days	Days	Cases			Which Jury Selec		2,818
Number of Cases	116,340	51,933	46,298	47,378	261,949			ich Mistrial Decla		144
						Mo		ss Granted or Den		1,824
Information on Trafficking of Pers	ons:			Tot	al Filed		_	etency Hearings H		19,92
-		Cases for Traf	ficking of Perso		67	Conne in W		Cases Set for Revi		18,23
			es for Prostitut		1,201	Cases in W	-	Appointed as Coun		172,070
		Cases for Comp			128		Cases w	ith Retained Coun	SCI	75,73

#### Activity Detail from September 1, 2013 to August 31, 2014

			CIVIL CAS	ES				
			Injury o	r Damage			Real P	roperty
Cases on Docket:	Motor Vehicle	Medical Malpractice	Other Professional Malpractice	Product Liability - Asbestos/ Silica	Other Product Liability	Other Injury or Damage	Eminent Domain	Other Real Property
Cases Pending 9/1/2013:								
Active Cases	31,274	1,323	523	10,642	1,044	17,898	783	4,824
Inactive Cases	881	49	25	615	94	673	5	70
Docket Adjustments	1,089	(34)	19	6	(3)	(105)	(3)	(634
Cases Added: New Cases Filed Other Cases Reaching Docket:	21,355	816	254	248	597	7,797	411	4,13
Cases Reactivated	2,081	108	23	32	136	782	4	39
All Other Cases Added	691	48	15	5	26	360	11	110
Total Cases On Docket	56,490	2,261	834	10,933	1,800	26,732	1,206	8,470
<b>Dispositions:</b> Change of Venue Transfers Default Judgments	169 789	16	5	12	15 21	135 211	4 5	46
Agreed Judgments Summary Judgments Final Judgments:	2,464 247	104 25	39 17	3 2	112 23	1,141 339	89 2	84 10
After Non-Jury Trial	1,051	42	17	2	35	514	50	46
By Jury Verdict	448	25	5	0	7	157	3	11
By Directed Verdict	7	0	0	0	0	0	0	
Dismissed for Want of Prosecution	2,655	64	49	13	81	1,069	12	36
Non-Suited or Dismissed by Plaintiff	10,932	379	137	151	253	3,806	260	96
All Other Dispositions	1,009	73	25	33	105	840	27	35
Total Cases Disposed	19,771	729	297	217	652	8,212	452	3,53
Placed on Inactive Status	1,969	118	24	20	112	817	9	6
Cases Pending 8/31/2014:								
Active Cases	34,830	1,426	517	10,711	1,037	17,749	750	4,87
Inactive Cases	683	47	22	588	69	657	5	8

#### Activity Detail from September 1, 2013 to August 31, 2014

#### 99.2 Percent Reporting Rate

				CI	VIL CASE	ES			
			Contract						
Cases on Docket:		Consu Comm De	ercial/	Other Contract	Re	ivil Cases elating to inal Matters	All Other Civil Cases	Tax	Total Cases
Cases Pending 9/1/2013:									
Active Cases			42,338	15,89		36,094	39,936	104,166	306,74
Inactive Cases			1,857	88		477	1,357	1,489	8,48
Docket Adjustments			(594)	44	13	(986)	(3,609)	(699)	(5,11
Cases Added: New Cases Filed			29,859	12,70	)3	42,760	28,196	59,843	208,97
Other Cases Reaching Docket	t:								
Cases Reactivated			1,534		58	975	733	5,536	12,54
All Other Cases Added			1,171	32	25	963	1,495	460	5,68
Total Cases On Docket			74,308	29,92	26	79,806	66,751	169,306	528,82
Dispositions:			207	14	)9	26	224	45	1.01
Change of Venue Transfers			6,207	3,8:		4,451	2,231	12,021	30,17
Default Judgments			3,191	1,3		5,769	4,331	3,400	22,80
Agreed Judgments Summary Judgments			1,235	1,3		422	1,008	147	3,98
Final Judgments:			1,233	7.		722	1,000	147	5,70
After Non-Jury Trial			1,588	1,10	08	9,461	3,289	13,118	30,74
By Jury Verdict			116	4	15	72	119	21	1,03
By Directed Verdict			9		6	5	11	2	4
Dismissed for Want of Prose	ecution		4,065	1,68	37	1,098	3,150	4,124	18,42
Non-Suited or Dismissed by	Plaintiff		10,603	3,92	29	2,920	6,436	23,898	64,67
All Other Dispositions			2,464	1,03	39	15,519	4,827	912	27,22
Total Cases Disposed			29,685	13,5	14	39,743	25,626	57,688	200,12
Placed on Inactive Status			1,546	5′	77	1,085	960	5,095	12,39
Cases Pending 8/31/2014:									
Active Cases			43,185	15,8	78 52	39,095	40,360	106,384	316,79
Inactive Cases			1,749	80	52	468	1,370	1,167	7,77
						A	Additional Court Activity	y:	Total
Age of Cases Disposed:							Cases	in Which Jury Selected	1,2
	3 Months	Over 3 to 6	Over 6 to 12	Over 12 to	Over 18	Total		hich Mistrial Declared	
	or Less	Months	Months	18 Months	Months	Cases	Injunction or She	ow Cause Order Issued	3,6
Number of Cases	51,092	31,013	43,998	26,990	47,030	200,123	Cases in Wh	ich Plaintiff /Petitioner	
	,	,	,	,	,	,		Represented Self	7,0

#### Activity Detail from September 1, 2013 to August 31, 2014

#### 99.2 Percent Reporting Rate

			FAN	MILY CASES						
	Divo	rce							Title IV-D	
Cases on Docket:	Children	No Children	Parent-Child - No Divorce	Child Protective Services	Termination of Parental Rights	Adoption	Protective Orders - No Divorce	Paternity	Support Order	UIFSA
Cases Pending 9/1/2013:										
Active Cases	49,052	52,662	30,386	14,472	1,908	4,848	3,667	16,571	19,005	2,555
Inactive Cases	568	384	485	112	27	26	20	176	238	28
Docket Adjustments	(967)	(1,897)	(3,146)	(88)	(103)	(223)	420	793	312	206
Cases Added:	51,807	59,602	22,269	9,759	2,015	7,532	7,129	27,399	35,630	1,990
New Cases Filed Other Cases Reaching Docket:	31,607	37,002	22,207	),13)	2,013	1,332	7,127	21,377	33,030	1,770
Cases Reactivated	2,192	1,116	530	422	30	40	17	251	233	33
All Other Cases Added	2,052	1,078	1,245	400	76	125	272	357	1,334	50
Total Cases on Docket:	104,136	112,561	51,284	24,965	3,926	12,322	11,505	45,371	56,514	4,834
Dispositions:										
Change of Venue Transfers	153	124	158	132	11	96	16	50	112	10
Default Judgments	3,107	4,928	2,166	227	98	66	473	3,083	2,183	204
Agreed Judgments	18,012	19,644	7,208	561	164	938	557	6,627	14,319	533
Summary Judgments	5	8	8	4	0	1	1	6	8	1
Final Judgments:										
After Non-Jury Trial	17,803	22,210	3,499	3,479	1,247	4,192	1,528	4,457	7,132	541
By Jury Verdict	60	72	19	41	3	11	0	19	22	1
By Directed Verdict	7	6	3	7	0	2	1	0	1	0
Dismissed for Want of Prosecution	7,721	6,577	3,117	247	208	380	1,186	2,699	1,758	240
Non-Suited or Dismissed by Plaintiff	3,260	2,448	4,024	2,611	90	128	1,421	5,608	5,408	535
All Other Dispositions	3,022	3,000	1,278	1,471	131	1,283	2,065	3,173	4,709	271
<b>Total Cases Disposed</b>	53,150	59,017	21,480	8,780	1,952	7,097	7,248	25,722	35,652	2,336
Cases Placed on Inactive Status	2,144	1,184	542	454	28	47	33	279	280	32
Cases Pending 8/31/2014:										
Active Cases	48,807	52,459	29,435	15,752	1,947	5,185	4,226	19,416	20,666	2,463
Inactive Cases	527	346	321	122	23	26	31	158	201	30

#### Activity Detail from September 1, 2013 to August 31, 2014

#### 99.2 Percent Reporting Rate

				FA	MILY CA	SES			
						Post-Judgment	Actions		
Cases on Docket:		Famil	Other y Law ses	Modification - Custody	M	Iodification - Other	Enforcement	Title IV-D	Total Cases
Cases Pending 9/1/2013:									
Active Cases			26,089	1	1,041	21,596	12,943	36,328	303,123
Inactive Cases			259		85	369	346	2,221	5,344
Docket Adjustments			(644)		197	849	86	2,218	(1,987)
Cases Added:									
New Cases Filed			16,808		7,041	14,885	7,808	44,361	316,035
Other Cases Reaching Doc	ket:								
Cases Reactivated			467		103	776	278	2,423	8,911
All Other Cases Added			1,724		2,160	2,396	1,394	6,599	21,262
Total Cases on Docket:			44,444	2	0,542	40,502	22,509	91,929	647,344
Dispositions:									
Change of Venue Transfers	3		162		465	677	168	1,117	3,451
Default Judgments			405		399	704	196	2,102	20,341
Agreed Judgments			3,241		1,918	5,197	2,345	19,159	100,423
Summary Judgments			36		2	10	2	36	128
Final Judgments:									
After Non-Jury Trial			5,869		1,934	2,737	1,719	10,784	89,131
By Jury Verdict			8		26	9	6	39	336
By Directed Verdict			4		1	5	3	7	47
Dismissed for Want of Pr	rosecution		2,410		996	2,293	1,645	2,418	33,895
Non-Suited or Dismissed	by Plaintiff		1,412		471	1,078	1,026	5,238	34,758
All Other Dispositions			6,638		849	2,733	1,375	6,393	38,391
Total Cases Disposed			20,185		7,061	15,443	8,485	47,293	320,901
Cases Placed on Inactive	Status		450		113	762	291	2,795	9,434
Cases Pending 8/31/2014:	:								
Active Cases			23,813	1	3,370	24,326	13,786	41,972	317,623
Inactive Cases			223		93	325	306	2,459	5,191
Age of Cases Disposed:							Additional Court Activity	:	
	3 Months	Over 3 to 6	Over 6 to 12	Over 12 to	Over 18	Total			Total
	or Less	Months	Months	18 Months	Months	Cases	Cases i	n Which Jury Selecte	d 196
Number of Cases	120,496	71,933	70,828	26,048	31,596	320,901	Cases in W	hich Mistrial Declare	d 6
	.20,770	, ,,,,,,	70,020	20,010	51,570	520,701	Injunction or Sho	ow Cause Order Issue	d 36,650
							Pro	otective Orders Signe	d 5,894
								Cases Set for Review	w 17,584
							Cases in Wh	nich Plaintiff/Petitione	er
								Represented Se	lf 65,564
								-	

#### Activity Detail from September 1, 2013 to August 31, 2014

JUVENILE CASES											
		Delinquent Conduct									
Cases on Docket:	CINS	Capital Murder	Murder	Other Homicides	Agg. Assault or Attempted Murder	Assault	Indecency with or Sexual Assault of Child	Agg. Robbery or Robbery	Burglary	Theft	Auto Theft
Cases Pending 9/1/2013: Active Cases	375	16	13	1	636	1,242	611	370	888	767	213
Inactive Cases	33	6	2	1	98	236	81	69	152	206	22
Docket Adjustments	(12)	(4)	(1)	0	(17)	52	(31)	(5)	(7)	(6)	8
Cases Added:											
New Petitions Filed	223	16	15	3	1,176	2,835	704	616	1,224	1,666	405
Petitions for Transfer to Adult Crim. Court Other Cases Reaching Docket:		5	5	0	10	0	31	18	7	1	0
Motions to Modify/Enforce/Proceed Filed	22	3	0	0	412	848	157	211	417	681	147
Cases Reactivated	7	7	2	0	151	394	101	147	176	315	53
All Other Cases Added	53	0	0	0	11	16	14	6	20	8	6
Total Cases on Docket	668	43	34	4	2,379	5,387	1,587	1,363	2,725	3,432	832
Adjudications: Findings of Delinquent Conduct or CINS:											
Plea of True	59	7	5	0	562	1,054	300	386	711	847	223
By the Court	10	0	0	0	46 4	173	42 6	41	76 1	109	24
By the Jury	0	7	5		612	1,229	348	430	788	956	247
Total Findings of DC/CINS	69	/	3	U	012	1,229	346	430	700	930	247
Deferred Prosecution	129	0	0	0	187	754	48	22	123	326	26
Transferred to Adult Criminal Court		12	2	0	8	1	24	43	6	0	0
Findings of No DC or No CINS:					40	22	10				
By the Court	6	0	0	0	40	32	18	8	54	9	13
By the Jury	0	0	0	0	41	35	21	9	55	9	13
Total Findings of No DC/No CINS	6	0	0		41	33	21	9	33	9	
Dismissals	48	1	0	0	189	447	114	39	211	255	52
Motions to Modify Disposition:					25	50	2		20	40	^
Denied	6	0 2	0	0	27 232	53 344	9	24 130	28 312	42 277	9 104
Granted	13	2	U	U	232	344	99	150	312	211	104
All Other Adjudications/Findings	33	4	2		167	627	79	69	74	388	64
Total Cases Adjudicated	304	26	9	0	1,463	3,490	742	766	1,597	2,253	515
Placed on Inactive Status	13	3	3	0	142	312	97	147	179	219	36
Cases Pending 8/31/2014:											
Active Cases	367	15	20	4	726	1,425	708	414	923	794	234
Inactive Cases	20	1	3	1	98	240	72	96	146	209	32
Dispositions: Cases with Findings of DC/CINS											
Probation Granted		0	,	0	202	462	102	177	102	436	84
Determinate Sentence Probation All Other Probation	56	1	0	0	371	712	197	176	646	446	130
Committed to Texas Juvenile Justice Dept.	30			Ü	3,1	, 12	.,,	.70	0.0		.50
Determinate Sentence		7	2	0	7	3	14	29	13	1	0
Indeterminate Sentence		0	1	0	23	9	17	15	24	9	6
Final Judgment Without Any Disposition  Cases with Granted Motion to Modify Disp.	0	0	1	0	33	69	9	40	27	55	26
Probation Revoked, Child sent to TJJD		0	0	0	15	4	17	9	30	11	3
All Other Dispositions	21	2	0	0	178	313	71	107	224	255	81

#### Activity Detail from September 1, 2013 to August 31, 2014

		JUV	ENILE CA	SES				
		Del	linquent Condu		Total Delinquent Conduct Cases			
Cases on Docket:	Felony Drug Offenses	Misde- meanor Drug Offenses	DWI	Contempt of Court	All Other Offenses	Total Cases	Felonies	Misde- meanors
Cases Pending 9/1/2013:								
Active Cases	430	727	27	218	11,921	18,455	4,139	4,145
Inactive Cases  Docket Adjustments	47 5	138 17	0 3	38 (2)	398 (42)	1,527 (42)	628 13,442	862 19,441
Cases Added:								
New Petitions Filed	574	1,982	28	91	5,968	17,526	6,441	9,691
Petitions for Transfer to Adult Crim. Court Other Cases Reaching Docket:	0	0	0	1	8	86	73	5
Motions to Modify/Enforce/Proceed Filed	188	666	3	58	3,077	6,890	2,634	3,931
Cases Reactivated	69	314	2	19	704	2,461	973	1,484
All Other Cases Added	5	14	0	1	47	201	73	51
Total Cases on Docket	1,271	3,720	63	386	21,683	45,577	27,775	38,748
Adjudications: Findings of Delinquent Conduct or CINS:								
Plea of True	237	863	16	82	2,802	8,154	3,339	4,350
By the Court	31 0	155 1	1 0	4 0	433	1,145 21	370	629 9
By the Jury Total Findings of DC/CINS	268	1,019	17	86	3,239	9,320	3,720	4,988
Deferred Prosecution	160	471	5	2	982	3,235	953	2,142
Transferred to Adult Criminal Court	3	0	0	0	86	185	94	9
Transcribe to Transcribe Court								
Findings of No DC or No CINS:								
By the Court	29	1	0	0	70	280	188	79
By the Jury	31	0	0	0	74	15 295	7 195	83
Total Findings of No DC/No CINS								
Dismissals	75	292	3	28	1,077	2,831	846	1,772
Motions to Modify Disposition:								
Denied	15	51	0	1	290	555	211	339
Granted	93	262	3	11	1,760	3,642	1,609	1,787
All Other Adjudications/Findings	91	440	3	18	1,298	3,357	943	2,156
Total Cases Adjudicated	736	2,536	31	146	8,806	23,420	8,571	13,276
Placed on Inactive Status	51	256	5	20	514	1,997	853	1,133
Cases Pending 8/31/2014:								
Active Cases	418	781	24	222	12,040	19,115	17,923	23,707
Inactive Cases	47	172	4	37	399	1,577	679	872
Dispositions: Cases with Findings of DC/CINS								
Probation Granted	98	484	4	0	1,404	3,556	1,332	2,120
Determinate Sentence Probation All Other Probation Committed to Texas Juvenile Justice Dept.	152	484	11	102	1,404	5,009	2,087	2,120
Determinate Sentence	4	6	0	0	22	108	81	8
Indeterminate Sentence	6	4	0	1	73	188	134	23
Final Judgment Without Any Disposition  Cases with Granted Motion to Modify Disp.	13	49	2	1	157	482	195	267
Probation Revoked, Child sent to TJJD	5	0	1	0	73	168	135	24
All Other Dispositions	75	268	2	17	1,364	2,978	1,238	1,570

#### Activity Detail from September 1, 2013 to August 31, 2014

#### 99.2 Percent Reporting Rate

JUVENILE CASES										
Age of Cases Adjudicated:						Additional Court Activity:	CINS	DC	Total	
	30 Days	31 to	91 to	Over	Total	Grand Jury Approvals		446	446	
	or Less	90 Days	180 Days	180 Days	Cases	Release or Transfer Hearings		98	98	
Number of Cases	9,208	7,050	3,429	3,733	23,420	Detention Hearings	1,913	22,695	24,608	
						Cases Set for Review	580	6,894	7,47	
						Competency Hearings	0	219	21	
						Motions to Suppress Granted				
						/Denied	0	80	8	
						Applications for Sealing Records	6	793	79	
						Motions for Sex Offender Un- or				
						Deregistration	0	47	4	
						Cases in Which Attorney Appointed				
						as Counsel	344	19,482	19,82	
						Cases with Retained Counsel	29	2,225	2,25	



#### **Statutory County Courts**

More than 752,000 civil, family, criminal, juvenile, probate, and mental health cases filed

In 2014, 256 statutory county courts were operating in 88 of the state's 254 counties. One multi-county court at law served three additional counties.

Cases Added — In 2014, more than 752,000 civil, family, criminal, juvenile, probate, and mental health cases were filed in the statutory county courts—down 2.8 percent from the previous year. <sup>25, 26</sup>

Criminal cases accounted for the majority of cases filed in these courts, though the number of criminal cases declined 3.1 percent since 2013. Civil case filings declined 8.3 percent and juvenile cases dropped 4.3 percent over the same time period. Probate, mental health, and family case filings, however, increased by 4.6 percent, 1.2 percent and 0.9 percent, respectively.

Excluding the "all other misdemeanors" category, the largest categories of criminal cases filed in 2014 involved drug offenses (18.0 percent), followed by driving while intoxicated (16.7 percent), theft (13.0 percent), and assault (10.0 percent).

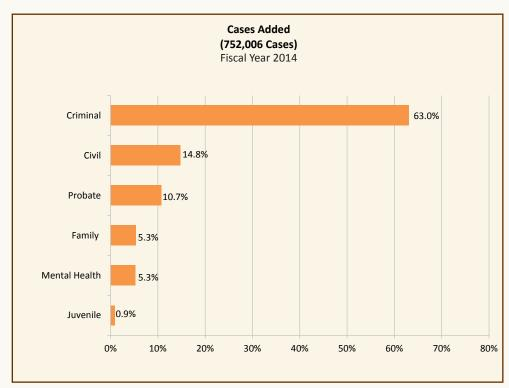


Figure 41 - Cases Added

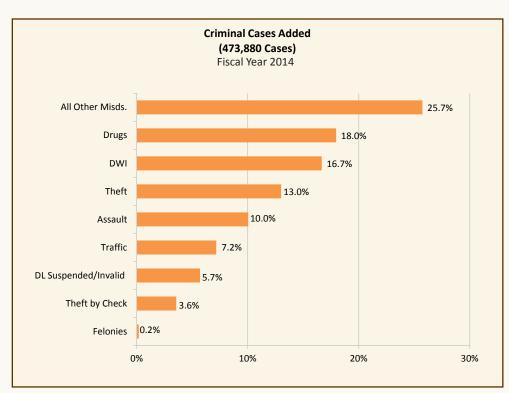


Figure 42 - Criminal Cases Added

<sup>25 &</sup>quot;Filed" includes new cases, appeals from lower courts, petitions for transfer to adult criminal court, motions to revoke, and other cases added to the docket.

26 Family, juvenile, probate and mental health caseloads are discussed in more detail in separate sections of this report.

Contract cases accounted for approximately 34 percent of the statutory county courts' civil caseload. Civil cases related to criminal matters—a reporting category that includes bond forfeitures, expunctions, nondisclosures, occupational licenses, and seizures and forfeitures—accounted for 31.6 percent of cases added.

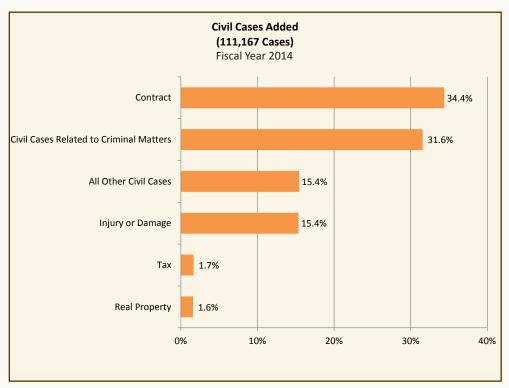


Figure 43 - Civil Cases Added

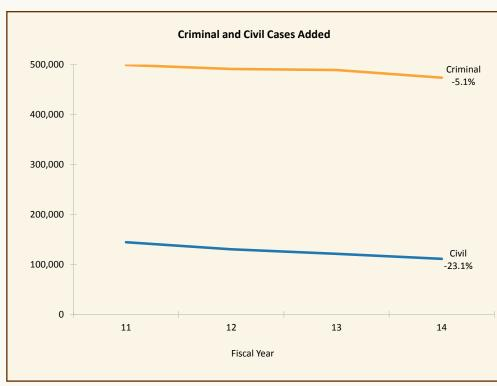


Figure 44 - Criminal and Civil Cases Added

Probate cases accounted for the next largest share of the courts' caseload, followed by family cases, mental health cases, and juvenile cases.

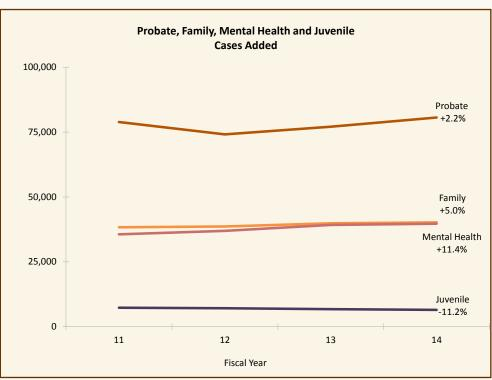


Figure 45 - Probate, Family, Mental Health and Juvenile Cases Added

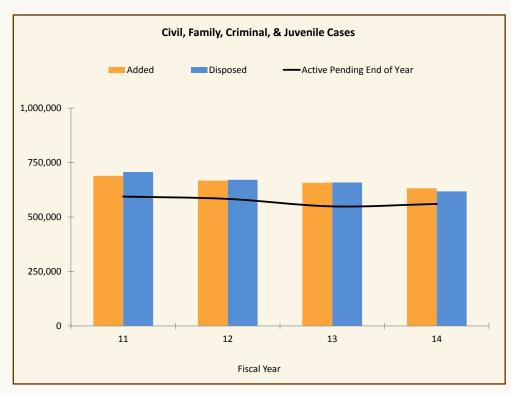


Figure 46 - Civil, Family, Criminal and Juvenile Cases

Clearance Rates — In 2014, statutory county courts disposed of 617,644 civil, family, criminal, and juvenile cases. The overall clearance rate was 97.8 percent, a decrease from the previous year. The clearance rate for juvenile cases improved from the previous year while the civil, criminal, and family case clearance rates declined slightly.

466,692 criminal cases disposed

Case Clearance Rates

120%

Civil Family Criminal Juvenile

100%

100%

11 12 13 14

Fiscal Year

Figure 47 - Case Clearance Rate

Manner of Disposition — In 2014, statutory county courts disposed of 466,692 criminal cases. Defendants were convicted in slightly more than half, and acquitted in 0.3 percent, of the 431,032 cases that did not involve a motion to revoke probation. The highest conviction rate occurred in cases involving a second offense of driving while intoxicated/under the influence, and the lowest rate occurred in traffic cases. Overall, 98.4 percent of convictions were the result of a guilty or no contest plea.

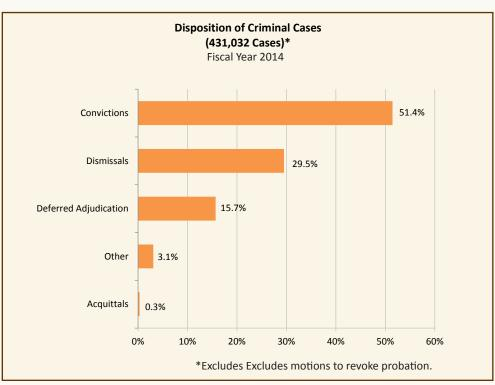


Figure 48 - Disposition of Criminal Cases

Approximately one percent of all criminal cases (excluding motions to revoke probation) went to trial in 2014. The highest trial rate occurred in first offense driving while intoxicated or under the influence cases (2.8 percent).

Of the 4,906 cases that went to trial, 42.5 percent were tried before a jury. Defendants were convicted in 59.1 percent of cases that went to jury trial, compared to 82.7 percent that were convicted in cases that were decided by a judge.

Dismissals constituted 29.5 percent of all criminal cases disposed of in 2014 (excluding motions to revoke probation). The highest rate of dismissal occurred in theft by check cases (59.0 percent).

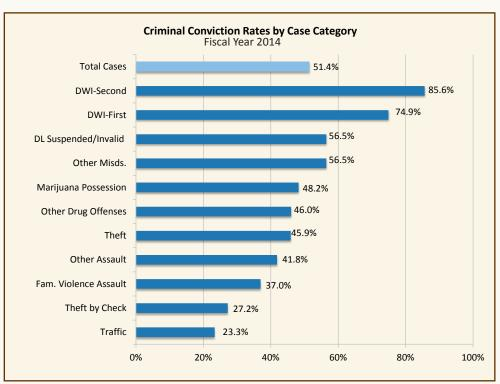


Figure 49 - Criminal Conviction Rates by Case Category

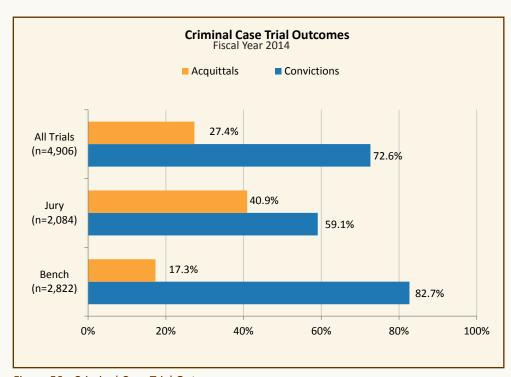


Figure 50 - Criminal Case Trial Outcomes

The statutory county courts also disposed of a total of 108,131 civil cases. The largest share of civil cases was disposed of by dismissals by the plaintiff. Excluding the "Other Disposition" category, the second largest category was default judgments. Bench trials accounted for 10.0 percent of cases disposed, and only 0.3 percent were reported disposed of by a jury trial. However, 3.2 percent of medical malpractice cases, 1.5 percent of injury or damage cases involving a motor vehicle, 1.3 percent of other injury or damage cases, and 1.0 percent of eminent domain cases were each disposed of by a jury trial.

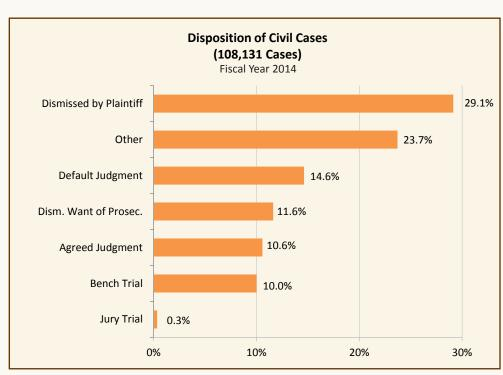


Figure 51 - Disposition of Civil Cases

Age of Cases Disposed — In 2014, 46.7 percent of misdemeanor cases were disposed of within 90 days and 75.8 percent of civil cases were disposed of within 12 months. These percentages decreased slightly for both case types within their respective time frames during the previous year.

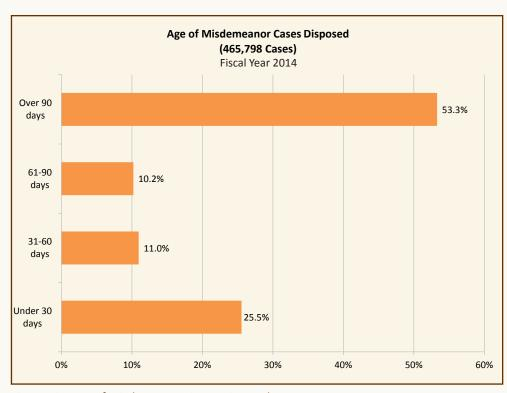


Figure 52 - Age of Misdemeanor Cases Disposed

108,131 civil cases disposed

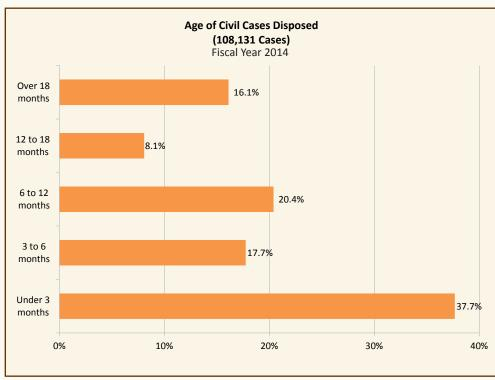


Figure 53 - Age of Civil Cases Disposed

Self-Represented Litigants — Self-represented litigants were most frequently involved in family cases in the statutory county courts. In 2014, the petitioner was representing himself/herself at the time of filing in 20 percent of cases, which was an increase of approximately one percentage point from the previous year. The percentage of self-represented litigants also increased slightly in probate cases but fell slightly in other civil cases.

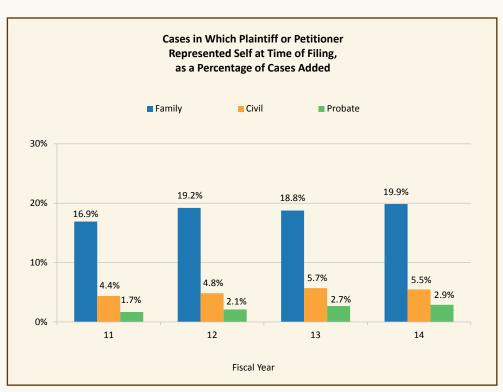


Figure 54 - Cases in Which Plaintiff or Petitioner Represented Self at Time of Filing, as a Percentage of Cases Added

### Activity Detail from September 1, 2013 to August 31, 2014 100 Percent Reporting Rate

### 1,056 Reports Received Out of a Possible 1,056 FELONY CASES

		FELC	ONY CASES					
Cases on Docket:	Capital Murder	Murder	Other Homicides	Agg. Assault or Attempted Murder	Sexual Assault of Adult	Indecency With or Sexual Assault of Child	Family Violence Assault	Aggravated Robbery or Robbery
Cases Pending 9/1/2013:								
Active Cases	0	0	4	40	3	19	5	8
Inactive Cases	0	0	0	3	0	0	0	0
Docket Adjustments	0	0	2	3	2	1	1	(2)
Cases Added:								
Filed by Indictment or Information	0	1	2	39	3	28	12	5
Other Cases Reaching Docket:								
Motions to Revoke Filed	0	0	0	10	1	2	1	5
Cases Reactivated	0	0	1	4	0	0	1	1
All Other Cases Added	0	0	0	0	0	0	0	0
Total Cases on Docket:	0	1	9	96	9	50	20	17
Dispositions:								
Convictions:								
Guilty Plea or Nolo Contendere	0	0	1	19	1	3	7	3
By the Court	0	0	0	0	0	0	0	0
	0	0	0	0	0	3	0	1
By the Jury					1			
Total Convictions	0	0	1	19	1	6	7	4
Placed on Deferred Adjudication	0	0	0	8	0	5	1	2
Acquittals:								
By the Court	0	0	0	0	0	0	0	0
By the Jury	0	0	0	0	0	0	0	0
Total Acquittals	0	0	0	0	0	0	0	0
Dismissals	0	0	0	11	1	4	3	1
Motions to Revoke:								
Granted/Revoked	0	0	0	5	0	1	2	1
Denied/Continued	0	0	0	6	1	0	1	2
All Other Dispositions	0	1	0	1	0	0	0	0
Total Cases Disposed	0	1	1	50	3	16	14	10
Total Cases Disposed		1		30	J	10	14	10
Placed on Inactive Status	0	0	2	6	1	12	1	1
Cases Pending 8/31/2014:								
Active Cases	0	0	4	39	5	22	5	3
Inactive Cases	0	0	3	6	1	12	0	3
Cases in Which								
Death Penalty Sought	0							
Death Penalty Not Sought	0							
Sentencing Information:								
Prison	0	0	2	7	0	5	3	2
State Jail	0	0	0	3	0	0	0	C
Local Jail	0	0	0	2	0	0	0	0
Probation/Community Supervision	0	0	0	13	1	1	4	1
Shock Probation	0	0	0	0	0	0	0	0
Fine Only	0	0	0	0	0	2	1	1

### Activity Detail from September 1, 2013 to August 31, 2014 100 Percent Reporting Rate

1,056 Reports Received Out of a Possible 1,056

			FELON	Y CASES					
					Drug Sale or	Drug	Felony	Other	m . 16
Cases on Docket:	Burg	lary	Theft	Auto Theft	Manufacture	Possession	DWI	Felony	Total Cases
Cases Pending 9/1/2013:			00	40			226	00	702
Active Cases		54	88	40	6		226	99	703
Inactive Cases		1	8 (40)	4	(		55	11	101
Docket Adjustments		10	(49)	10	5	8	11	28	30
Cases Added:									
Filed by Indictment or Information		46	44	24	16	101	208	93	622
Other Cases Reaching Docket:									
Motions to Revoke Filed		18	84	12	2		37	34	226
Cases Reactivated		8	13	6	(		69	14	125
All Other Cases Added		1	1	0	(		1	0	3
Total Cases on Docket:		137	181	92	29	248	552	268	1,709
Dispositions:									
Convictions:									
Guilty Plea or Nolo Contendere		43	37	24	5		176	88	452
By the Court		0	0	0	(		0	0	0
By the Jury		0	0	0	3		1	3	13
Total Convictions		43	37	24	8	47	177	91	465
Placed on Deferred Adjudication		18	18	8	2	2 23	0	11	96
Acquittals:									
By the Court		0	0	0	(	0	0	0	0
By the Jury		0	0	0	(	0	0	0	0
Total Acquittals		0	0	0	(	0	0	0	0
Dismissals		10	5	5	5	10	13	22	90
Motions to Revoke:									
Granted/Revoked		15	22	9	1	18	24	22	120
Denied/Continued		7	20	6	1	44	1	18	107
All Other Dispositions		1	3	0	1	2	4	3	16
Total Cases Disposed		94	105	52	18	3 144	219	167	894
Placed on Inactive Status		14	75	17	(	8	90	31	258
Cases Pending 8/31/2014:									
Active Cases		29	51	24	11	. 91	242	65	591
Inactive Cases		7	20	14	(	24	77	33	200
Cases in Which									
Death Penalty Sought									
Death Penalty Not Sought									
Sentencing Information:									
Prison		7	3	0	5		67	29	145
State Jail		15	20	6	(		8	32	105
Local Jail		1	2	0	(		6	2	13
Probation/Community Supervision		39	23	20	4	23	52	32	213
Shock Probation		0	0	0	(		1	0	1
Fine Only		1	4	0	1	-	2	2	19
Other		0	4	5	3	0	70	2	87
Age of Cases Disposed:	90 Days or Less	ç	91 to 180 Days	181 to	365 Days	Over 365 Days		Total Case	s
Number of Cases	226		210		222	236		894	

### Activity Detail from September 1, 2013 to August 31, 2014

Cases on Docket:  Cases Pending 9/1/2013: Active Cases Inactive Cases Docket Adjustments  Cases Added: New Cases Filed Appealed from Lower Cou Other Cases Reaching Doc Other Cases Reaching Doc Motions to Revoke Filed Cases Reactivated All Other Cases Added Total Cases on Docket  Dispositions: Convictions: Guilty Plea/Nolo Content		DWI - First Offense 61,598 29,035 (559) 56,985 87 7,418 8,434 223 134,186	DWI - Second Offense 9,112 3,325 141 12,180 34 1,899 2,336 124	Theft  38,536 39,437 (274)  54,688 70  6,538	Theft by Check 27,361 27,788 (462) 15,430 15	Drug Possession - Marijuana 31,056 10,524 107 58,178 39	Drug Offenses - Other 12,041 3,560 (424)	Family Violence Assault 20,485 9,462 662	Assault - Other 14,643 8,218 (342)	Traffic 11,731 8,745 232	DWLS / DWLI 12,637 6,396 348	All Other Misdemea -nor Cases 65,659 36,058 1,593	Total Cases 304,859 182,548 1,022
Active Cases Inactive Cases Docket Adjustments  Cases Added: New Cases Filed Appealed from Lower Cour Other Cases Reaching Doci Motions to Revoke Filed Cases Reactivated All Other Cases Added Total Cases on Docket  Dispositions: Convictions:		29,035 (559) 56,985 87 7,418 8,434 223	3,325 141 12,180 34 1,899 2,336	38,536 39,437 (274) 54,688 70	27,788 (462) 15,430	10,524 107 58,178	3,560 (424)	9,462	8,218	11,731 8,745	6,396	36,058	182,548
Active Cases Inactive Cases Docket Adjustments  Cases Added: New Cases Filed Appealed from Lower Cour Other Cases Reaching Doci Motions to Revoke Filed Cases Reactivated All Other Cases Added Total Cases on Docket  Dispositions: Convictions:		29,035 (559) 56,985 87 7,418 8,434 223	3,325 141 12,180 34 1,899 2,336	39,437 (274) 54,688 70	27,788 (462) 15,430	10,524 107 58,178	3,560 (424)	9,462	8,218	8,745	6,396	36,058	182,548
Docket Adjustments  Cases Added: New Cases Filed Appealed from Lower Cou Other Cases Reaching Doci Motions to Revoke Filed Cases Reactivated All Other Cases Added Total Cases on Docket  Dispositions: Convictions:		(559) 56,985 87 7,418 8,434 223	12,180 34 1,899 2,336	(274) 54,688 70	(462) 15,430	107 58,178	(424)						
Cases Added: New Cases Filed Appealed from Lower Counciling Doci Motions to Revoke Filed Cases Reactivated All Other Cases Added Total Cases on Docket Dispositions: Convictions:		56,985 87 7,418 8,434 223	12,180 34 1,899 2,336	54,688 70	15,430	58,178		662	(342)	232	348	1,593	1,022
New Cases Filed Appealed from Lower Cou Other Cases Reaching Doc Motions to Revoke Filed Cases Reactivated All Other Cases Added Total Cases on Docket Dispositions: Convictions:		7,418 8,434 223	1,899 2,336	70									
Appealed from Lower Council Other Cases Reaching Doct Motions to Revoke Filed Cases Reactivated All Other Cases Added Total Cases on Docket Dispositions: Convictions:		7,418 8,434 223	1,899 2,336	70									
Other Cases Reaching Doci Motions to Revoke Filed Cases Reactivated All Other Cases Added Total Cases on Docket Dispositions: Convictions:		7,418 8,434 223	1,899 2,336		15	30	18,621	30,271	12,813	7,379	25,774	109,753	402,072
Motions to Revoke Filed Cases Reactivated All Other Cases Added Total Cases on Docket Dispositions: Convictions:	ket:	8,434 223	2,336	6,538		3)	115	40	58	25,771	162	3,204	29,595
Cases Reactivated All Other Cases Added Total Cases on Docket Dispositions: Convictions:		8,434 223	2,336	6,538			4.000					0.400	20.64
All Other Cases Added Total Cases on Docket Dispositions: Convictions:		223			1,414	5,867	1,888	2,678	1,184	626	1,026	8,109	38,647
Total Cases on Docket  Dispositions:  Convictions:	•			18,344 338	9,969 37	9,736 260	2,827 123	7,484 285	2,861 253	1,697 167	5,187 30	21,429 875	90,304 2,715
Convictions:			25,826	118,240	53,764	105,243	35,191	61,905	31,470	47,603	45,164	210,622	869,214
Convictions:													
Guilty Plea/Nolo Conton													
Samy I wanton Content	dere	41,379	10,431	25,296	4,950	26,720	7,991	10,810	5,455	7,192	13,666	63,826	217,716
By the Court		587	121	286	12	314	40	174	90	55	15	639	2,333
By the Jury		579	97	52	5	54	7	117	49	19	12	227	1,218
Total Convictions		42,545	10,649	25,634	4,967	27,088	8,038	11,101	5,594	7,266	13,693	64,692	221,267
Deferred Adjudication		1,204	193	13,514	2,221	12,641	2,615	4,963	2,132	11,417	2,246	14,341	67,487
Acquittals:													
By the Court		148	25	11	9	7	1	97	27	17	3	144	489
By the Jury		300	51	23	0	26	9	169	113	9	3	150	853
Total Acquittals		448	76	34	9	33	10	266	140	26	6	294	1,342
Dismissals		11,340	1,364	15,624	10,762	14,625	6,037	12,564	5,113	10,847	7,057	31,730	127,063
Motions to Revoke:													
Granted/Revoked Denied/Continued		4,109 3,196	1,056 818	3,849 1,931	812 373	3,686 1,471	1,148 431	1,873 709	755 375	372 198	651 238	4,861 2,521	23,172 12,261
Denieu/Continueu		3,170	010	1,751	373	1,4/1	431	707	373	176	256	2,321	12,201
All Other Dispositions		1,276	155	1,050	281	1,778	762	1,144	394	1,593	1,249	3,524	13,206
Total Cases Disposed		64,118	14,311	61,636	19,425	61,322	19,041	32,620	14,503	31,719	25,140	121,963	465,798
Placed on Inactive Status		9,215	2,504	16,546	10,018	10,719	3,145	7,614	2,858	1,724	5,935	23,692	93,970
Cases Pending 8/31/2014:													
Active Cases		60,989	9,018	39,272	24,816	33,288	13,140	21,286	14,407	14,141	14,037	65,381	309,775
Inactive Cases		29,680	3,486	38,425	27,342	11,421	3,743	9,977	7,917	8,791	7,196	37,907	185,885
Sentencing Information:													
Local Jail		22,809	5,644	20,640	3,992	22,947	5,621	9,059	4,620	2,277	10,461	53,204	161,274
Probation/Comm. Supervis	sion	20,816	4,714	6,962	1,821	6,052	2,063	3,052	1,334	6,171	1,629	10,955	65,569
Fine Only Other		1,088 691	267 149	1,124 379	698 536	1,882 500	674 367	476 327	398 167	4,185 297	1,764 613	1,928 1,320	14,484 5,346
Age of Cases Disposed:						A	dditional Cou	rt Activity:					
•	30 Days	31 to	61 to	Ove	r To	tal				Mi deme		Felony	Total
	or Less	60 Days	90 Days			ses		Cases in	Which Jury Sel		1,724	8	1,732
Number of Cases	118,988	51,043	47,520	248,2	47 465	,798			ch Mistrial Dec		108	0	108
	,. 50	,0.0	. 7,020	2.0,2		,	Motio	ns to Suppres	s Granted or D	enied	1,064	17	1,081
Information on Trafficki	ng of Perso	ns:			Total			_	ency Hearings		1,762	1	1,763
	C	ases for Traff	icking of Por	rsons		0			ases Set for Re		24,609	8	24,617
	C		es for Prostitu		2		Cases in W		y Appted as Co		70,947	222	171,169
	Con	ses for Comp			2,	938		Cases wi	th Retained Co	unsel 15	58,020	144	158,164

### Activity Detail from September 1, 2013 to August 31, 2014 100 Percent Reporting Rate

1,056 Reports Received Out of a Possible 1,056

			CIVIL CAS	ES				
			Injury o	r Damage			Real I	Property
Cases on Docket:	Motor Vehicle	Medical Malpractice	Other Professional Malpractice	Product Liability - Asbestos/ Silica	Other Product Liability	Other Injury or Damage	Eminent Domain	Other Real Property
Cases Pending 9/1/2013:								
Active Cases	21,128	121	27	44	187	7,913	3,634	1,320
Inactive Cases	765	0	0	3	2	403	16	14
Docket Adjustments	(1,306)	(39)	(3)	(13)	(22)	(1,609)	12	(164
Cases Added:								
New Cases Filed Other Cases Reaching Docket	13,814	40	14	8	95	2,556	983	59
Cases Appealed from Lower Courts	26	0	1	0	1	83	2	16
Cases Reactivated	413	0	0	0	6	104	28	
All Other Cases Added	351	3	1	0	2	81	7	10
Total Cases on Docket	34,426	125	40	39	269	9,128	4,666	1,92
Dispositions:								
Change of Venue Transfers	77	1	0	0	1	50	0	:
Default Judgments	1,406	0	1	0	2	145	3	2
Agreed Judgments	798	4	2	0	10	201	259	4
Summary Judgments	175	0	0	0	2	108	1	
Final Judgments:								
After Non-Jury Trial	681	3	1	0	3	203	180	12
By Jury Verdict	211	1	0	0	1	40	8	
By Directed Verdict	3	0	0	0	0	2	0	
Dismissed for Want of Prosecution	1,879	6	7	0	11	525	12	22
Non-Suited or Dismissed by Plaintiff	6,914	7	5	6	65	1,466	262	8
All Other Dispositions	1,862	9	5	0	25	523	72	15
Total Cases Disposed	14,006	31	21	6	120	3,263	797	66
Placed on Inactive Status	757	1	1	1	7	171	56	
Cases Pending 8/31/2014:								
Active Cases	19,867	93	18	33	140	5,757	3,834	1,26
Inactive Cases	905	1	1	3	5	408	23	1

# Activity Detail from September 1, 2013 to August 31, 2014 100 Percent Reporting Rate 1,056 Reports Received Out of a Possible 1,056

				(	IVIL C	ASES			
			Conti	act					
Cases on Docket:			onsumer/ mmercial/ Debt	Other Contract	0	Civil Cases Relating to Criminal Matters	All Other Civil Cases	Tax	Total Cases
Cases Pending 9/1/2013	3:								
Active Cases			101,895		,080	39,726	20,612	4,201	209,888
Inactive Cases			5,152		,337	120	344	1	8,157
Docket Adjustments			(119)	(	(546)	(6,615)	(381)	204	(10,601)
Cases Added:									
New Cases Filed			26,786	5	,613	33,944	13,852	1,811	100,114
Other Cases Reaching I	Oocket								
Cases Appealed from .	Lower Courts		239	3	,311	36	2,606	0	6,467
Cases Reactivated			1,078		171	19	78	0	1,899
All Other Cases Added	d		2,076		198	1,105	708	44	4,586
Total Cases on Docket			131,955	17	,827	68,215	37,475	6,260	312,353
Dispositions:									
Change of Venue Transf	fers		111		19	10	83	0	354
Default Judgments			8,525	1	,159	3,610	422	517	15,810
Agreed Judgments			2,777		725	5,448	1,091	71	11,435
Summary Judgments			1,070		197	64	127	68	1,821
Final Judgments:									
After Non-Jury Trial			1,483	1	,819	3,556	2,304	467	10,824
By Jury Verdict			32		12	5	32	1	345
By Directed Verdict			5		3	2	4	0	19
Dismissed for Want of	Prosecution		5,365		,717	1,300	1,514	5	12,561
Non-Suited or Dismiss	sed by Plaintiff		10,714		,789	6,450	3,007	727	31,494
All Other Dispositions			1,396		,070	10,628	7,585	139	23,468
<b>Total Cases Disposed</b>			31,478	8	,510	31,073	16,169	1,995	108,131
Placed on Inactive Sta	tus		2,292		482	200	166	0	4,141
Cases Pending 8/31/20	14:								
Active Cases			98,548		,877	37,076	21,211	4,265	200,983
Inactive Cases			6,007	1	,608	167	362	1	9,505
Age of Cases Disposed	:						Additional Court Acti	ivity:	
	3 Months	Over 3 to 6	Over 6 to 12	Over 12 to	Over 18	3 Total			Total
	or Less	Months	Months	18 Months	Months			ses in Which Jury Selecter in Which Mistrial Declare	
Number of Cases	40,734	19,188	9,188 22,050 8,734		17,425	108,131	Injunction o	ed 734	
							Cases in	Which Plaintiff/Petitione Represented Se	

### Activity Detail from September 1, 2013 to August 31, 2014 100 Percent Reporting Rate

1,056 Reports Received Out of a Possible 1,056

FAMILY CASES										
	Divo	orce							Title IV-D	
Cases on Docket:	Children	No Children	Parent-Child - No Divorce	Child Protective Services	Termination of Parental Rights	Adoption	Protective Orders - No Divorce	Paternity	Support Order	UIFSA
Cases Pending 9/1/2013:										
Active Cases	8,308	5,177	2,474	1,827	187	530	1,369	1,914	1,844	295
Inactive Cases	35	29	12	6	1	1	4	14	13	2
Docket Adjustments	(34)	(108)	(91)	(38)	(7)	8	(16)	83	202	16
Cases Added: New Cases Filed Other Cases Reaching Docket:	6,705	7,474	1,672	1,233	195	752	1,122	3,353	4,164	316
Cases Reactivated	9	8	2	7	0	0	3	0	0	0
All Other Cases Added	248	156	151	46	6	14	13	92	252	6
<b>Total Cases on Docket</b>	15,236	12,707	4,208	3,075	381	1,304	2,491	5,442	6,462	633
<b>Dispositions:</b> Change of Venue Transfers	22	5	23	21	0	14	5	9	11	1
Default Judgments	125	287	43	3	8	7	30	187	100	12
Agreed Judgments	1,272	1,295	190	42	12	84	101	527	1,080	31
Summary Judgments Final Judgments:	4	3	2	0	0	0	2	1	2	1
After Non-Jury Trial	3,921	4,621	848	455	98	447	412	1,307	1,818	125
By Jury Verdict	25	30	10	5	2	10	2	14	9	0
By Directed Verdict	2	3	5	0	0	0	2	2	0	0
Dismissed for Want of Prosecution	573	457	207	14	13	23	133	5	9	3
Non-Suited or Dismissed by Plaintiff	462	392	144	291	10	16	189	649	607	76
All Other Dispositions	212	161	155	83	33	97	108	422	614	49
<b>Total Cases Disposed</b>	6,618	7,254	1,627	914	176	698	984	3,123	4,250	298
Cases Placed on Inactive Status	38	36	19	18	1	2	8	6	2	2
Cases Pending 8/31/2014:										
Active Cases	8,616	5,458	2,582	2,147	205	606	1,502	2,328	2,222	335
Inactive Cases	28	16	9	13	1	1	6	5	3	2

# Activity Detail from September 1, 2013 to August 31, 2014 100 Percent Reporting Rate 1,056 Reports Received Out of a Possible 1,056

				FAMILY (	CASES			
					Post-Judgm	ent Actions		
Cases on Docket:		All Other Family Law Cases	Modifica Custo		Modification - Other	Enforcement	Title IV-D	Total Cases
Cases Pending 9/1/2013:								
Active Cases		3,1		1,657	2,758	1,698	4,679	37,855
Inactive Cases			17	2	8	20	189	353
Docket Adjustments		3	42	(138)	54	(39)	(170)	64
Cases Added:								
New Cases Filed		1,4	91	958	1,208	794	4,674	36,111
Other Cases Reaching Do	cket:							
Cases Reactivated			13	1	2	2	194	241
All Other Cases Added		7	22	424	345	318	1,295	4,088
Total Cases on Docket		5,7	06	2,902	4,367	2,773	10,672	78,359
Dispositions:								
Change of Venue Transfer	·s		23	75	71	35	123	438
Default Judgments	5		28	22	28	23	135	1,038
Agreed Judgments		2	64	206	241	203	1,310	6,858
Summary Judgments			2	0	0	0	3	20
Final Judgments:								
After Non-Jury Trial		8	60	442	597	260	1,998	18,209
By Jury Verdict			4	4	1	0	28	144
By Directed Verdict			2	0	1	0	0	17
Dismissed for Want of P.	rosecution	1	85	120	102	71	26	1,941
Non-Suited or Dismissed		1	78	51	72	111	538	3,786
All Other Dispositions		6	36	162	172	242	1,020	4,166
Total Cases Disposed		2,1	82	1,082	1,285	945	5,181	36,617
Cases Placed on Inactive	Status		14	7	10	6	218	387
Cases Pending 8/31/2014	ı <b>.</b>							
Active Cases	•	3,5	19	1,820	3,079	1,832	5,250	41,501
Inactive Cases			9	1	9	14	236	353
Age of Cases Disposed:								m
	3 Months	Over 3 to Over 6	to Over 12 to	o Over 18	Total	Additional Court Act	•	Total 25
	or Less	6 Months 12 Mo			Cases		ses in Which Jury Selecte	
Number of Cases	15,879	7,552 6,18		4,733	36,617		in Which Mistrial Declare	
. tamoor or cases	,,,,,,	,	,	,	, .	Injunction of	r Show Cause Order Issue	
							Protective Orders Signe	
							Cases Set for Review	
						Cases in	Which Plaintiff/Petitione	
							Represented Se	f 7,986

### Activity Detail from September 1, 2013 to August 31, 2014 100 Percent Reporting Rate

1,056 Reports Received Out of a Possible 1,056

			JUV	ENILE CA	SES						
					1	Delinquent C	Conduct				
Cases on Docket:	CINS	Capital Murder	Murder	Other Homicides	Agg. Assault or Attempted Murder	Assault	Indecency with or Sexual Assault of Child	Agg. Robbery or Robbery	Burglary	Theft	Auto Theft
Cases Pending 9/1/2013:	477		4	1	275	764	256	72	220	456	92
Active Cases	477 0	1 2	4 0	1 0	275 60	764 135	256 5	73 6	328 27	456 28	83 7
Inactive Cases Docket Adjustments	(102)	1	2	2	41	151	31	23	49	83	22
Cases Added: New Petitions Filed	335	3	2	1	349	944	296	70	351	539	92
Petitions for Transfer to Adult Crim. Court		2	0	0	10	8	8	4	6	6	0
Other Cases Reaching Docket:		_	Ü	· ·	10	0	0	7	0	0	Ü
Motions to Modify/Enforce/Proceed Filed	17	0	0	1	76	139	59	12	102	99	22
Cases Reactivated	12	0	0	0	21	47	4	1	3	12	5
All Other Cases Added	1	0	0	0	6	14	19	4	13	15	3
Total Cases on Docket	740	7	8	5	778	2,067	673	187	852	1,210	227
Adjudications: Findings of Delinquent Conduct or CINS: Plea of True	68	2	0	0	201	485	184	52	243	307	66
By the Court	15	0	1	0	16	56	22	5		29	6
By the Jury	0	0	0	0	1	7	3	0		1	1
Total Findings of DC/CINS	83	2	1	0	218	548	209	57	280	337	73
Deferred Prosecution	7	0	0	0	19	79	1	3	23	44	4
Transferred to Adult Criminal Court		2	1	0	4	0	17	6	6	3	0
Findings of No DC or No CINS:  By the Court	0	0	1	0	1	1	0	1	2	1	0
By the Jury	0	0	0	0	0	3	0	0	3	2	0
Total Findings of No DC/No CINS	U	U	1	U	1	3	U	1	3	2	U
Dismissals	64	0	0	0	81	275	78	5	46	148	16
Motions to Modify Disposition:											
Denied	2	0	0	0	6	16	6	1	10	10	6
Granted	11	0	0	1	58	101	40	14	76	83	17
All Other Adjudications/Findings	8	0	0	1	16	34	26	6	21	36	3
Total Cases Adjudicated	175	4	3	2	403	1,056	377	93	465	663	119
Placed on Inactive Status	19	0	0	0	31	76	6	1	6	20	5
Cases Pending 8/31/2014:											
Active Cases	547	3	5	3	347	941	291	93	382	529	102
Inactive Cases	6	2	0	0	67	158	6	6	29	34	8
Dispositions:											
Cases with Findings of DC/CINS											
Probation Granted											
Determinate Sentence Probation		1	0	0	52	105	47	11	98	80	23
All Other Probation	70	0	0	1	126	273	129	23	127	198	30
Committed to Texas Juvenile Justice Dept.											
Determinate Sentence		1	1	0	8	1	2	10	1	2	0
Indeterminate Sentence		0	0	0	11	11	10	5	15	8	9
Final Judgment Without Any Disposition	2	0	0	0	24	41	13	4	10	40	0
Cases with Granted Motion to Modify Disp. Probation Revoked, Child sent to TJJD		0	0	0	7	8	11	1	16	9	1
1. Country in the roked, Clind Still to 133D		0	0	U	,	0	- 11	1	10	,	- 1

### Activity Detail from September 1, 2013 to August 31, 2014 100 Percent Reporting Rate 1,056 Reports Received Out of a Possible 1,056

		JUV	ENILE CAS	SES				
		De	inquent Condu	ıct				Delinquent uct Cases
Cases on Docket:	Felony Drug Offenses	Misde- meanor Drug Offenses	DWI	Contempt of Court	All Other Offenses	Total Cases	Felonies	Misde- meanors
Cases Pending 9/1/2013:  Active Cases	126	742	6	21	2,987	6,600	958	1,866
Inactive Cases	19	68	0	0	118	475	32	48
Docket Adjustments	56	109	2	1	2	473	58	290
Cases Added:								
New Petitions Filed	202	833	12	30	1,233	5,292	1,520	2,181
Petitions for Transfer to Adult Crim. Court	1	5	0	0	20	70	27	27
Other Cases Reaching Docket:  Motions to Modify/Enforce/Proceed Filed	35	127	0	10	229	928	372	428
Cases Reactivated	7	29	0	0	47	188	10	21
All Other Cases Added	8	11	0	1	97	192	57	66
Total Cases on Docket	435	1,856	20	63	4,615	13,743	3,002	4,879
Adjudications: Findings of Delinquent Conduct or CINS:		455			50.4	• • • • • • • • • • • • • • • • • • • •		4.400
Plea of True	112 11	467 51	3 0	22 1	694 94	2,906 344	934 136	1,130 148
By the Court By the Jury	1	1	0	0	5	20	11	7
Total Findings of DC/CINS	124	519	3	23	793	3,270	1,081	1,285
Deferred Prosecution	23	115	0	0	69	387	84	228
Transferred to Adult Criminal Court	2	2	0	0	1	44	24	4
Findings of No DC or No CINS:		0	0	0	2	10		2
By the Court	1 0	0	0	0	2	10 6	5	2 4
By the Jury Total Findings of No DC/No CINS	1	1	0	0	3	16	6	6
Dismissals	48	199	1	13	446	1,420	275	668
Motions to Modify Disposition:								
Denied Granted	4 29	16 84	0	1 5	27 181	105 700	35 296	55 318
	14	27	1		40	262	101	124
All Other Adjudications/Findings Total Cases Adjudicated	14 245	27 963	5	1 43	68 1,588	262 6,204	101 1,902	134 2,698
Placed on Inactive Status	6	46	0	0	72	288	15	58
Cases Pending 8/31/2014:	405	0.45		•				2442
Active Cases Inactive Cases	185 17	847 85	15 0	20 0	2,966 132	7,276 550	1,086 36	2,143 65
Dispositions:								
Cases with Findings of DC/CINS								
Probation Granted	32	141	0	8	166	764	287	337
Determinate Sentence Probation  All Other Probation	79	304	3	16	437	1,816	651	826
Committed to Texas Juvenile Justice Dept.						,		
Determinate Sentence	1	1	0	0	7	35	17	5
Indeterminate Sentence	5	2	0	0	29	105	77	13
Final Judgment Without Any Disposition	6	39	0	2	51	232	74	134
Cases with Granted Motion to Modify Disp.	5	1	0	0	20	79	57	15
Probation Revoked, Child sent to TJJD  All Other Dispositions					20 146		57 216	15 280
All Other Dispositions	16	69	0	2	146	554	216	280

### Activity Detail from September 1, 2013 to August 31, 2014

### 100 Percent Reporting Rate

1,056 Reports Received Out of a Possible 1,056

	JUVENILE CASES										
Age of Cases Adjud	Age of Cases Adjudicated:					Additional Court Activity:	CINS	DC	Total		
	20.70		24			Grand Jury Approvals		14	14		
	30 Days	31 to	91 to	Over	Total Cases	Release or Transfer Hearings		9	9		
-	or Less	90 Days	180 Days	180 Days		Detention Hearings	88	6,566	6,654		
Number of Cases	1,363	2,422	1,141	1,278	6,204	Cases Set for Review	6	325	331		
						Competency Hearings	0	27	27		
						Motions to Suppress Granted					
						/Denied	1	11	12		
						Applications for Sealing Records	4	190	194		
						Motions for Sex Offender Un- or					
						Deregistration	0	17	17		
						Cases in Which Attorney Appointed					
						as Counsel	95	4,364	4,459		
						Cases with Retained Counsel	73	1,160	1,233		

PROBATE AND GUARDIANSHIP CASES									
		Decedents' Estates		Guardia	nships				
Cases on Docket:	Independent Administration	Dependent Administration	All Other Estate Proceedings	Minor	Adult	All Other Cases	Total Cases		
New Cases, Applications or Contests Filed	24,887	1,937	13,422	531	4,026	4,790	49,593		
Other Cases Added:									
Ancillary Cases	366	144	43	3	64	56	676		
All Other Matters	3,433	1,994	1,659	577	11,974	10,706	30,343		
Inventories Filed	17,811	983		99	1,032		19,925		
Guardianship of Person Reports Filed				628	20,201		20,829		
Annual or Final Accounts Filed		1,605		1,103	4,947		7,655		

Additional Information:			
Guardian	nships: Total		Total
Dismissed or 1	Denied 30	Sec. 683 Investigations	4,320
	Granted 3,67	3 Ch. 48 Removals	91
	Closed 2,03	2 Hearings Held	52,623
	Active 40,77	Cases in Which Plaintiff/Petitioner Represented Self	2,329

MENTAL HEALTH CASES												
			Modi	fication		Order to						
	Temporary Mental Health Services	Extended Mental Health Services	Inpatient to Outpatient	Outpatient to Inpatient		Authorize Psychoactive Medications						
Intake					New Applications Filed	3,316						
New Applications Filed	36,002	348	109	84	Dismissal Prior to Hearing	459						
Applications for Protective Custody Signed	33,847				Hearings Held	2,178						
					Disposition at Hearing							
Hearings	24.462				Denied	101						
Probable Cause Hearings Held	24,463				Granted	2,303						
Release/Dismissal Prior to Final Hearing	22,185	19	10	5								
Final Commitment Hearings Held	7,804	276	97	30								
Other Information												
Disposition at Final Hearing												
Denied (Release)	3,013	30	1	0								
Granted (Commit)												
Inpatient	7,845	224	5									
Outpatient	266	33		20								

### **Constitutional County Courts**

# 210 constitutional county courts heard court cases

In 2014, 210 of the state's 254 constitutional county courts heard court cases. The county judge in the other 44 counties either had no judicial functions or assisted in an as-needed basis with cases filed in another court.<sup>27</sup>

More than 91,000 civil, criminal, juvenile, probate, and mental health cases filed

Cases Added — In 2014, more than 91,000 civil, criminal, juvenile, probate, and mental health cases were filed in the constitutional county courts—down 2.8 percent from the number filed in the previous year. <sup>28, 29</sup> Filings declined in all case categories. Juvenile filings declined by more than 25 percent, while civil and criminal cases fell 7.0 percent and 6.4 percent, respectively.

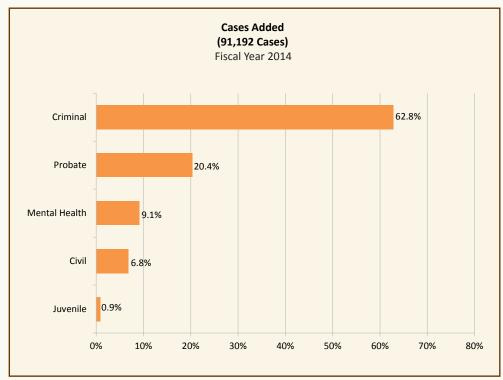


Figure 55 - Cases Added

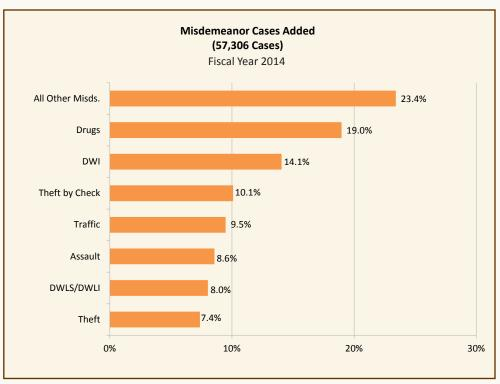



Figure 56 - Misdemeanor Cases Added

<sup>27</sup> The judicial functions of the constitutional county courts vary greatly by county. Some courts may have very limited jurisdiction.

<sup>28 &</sup>quot;Filed" includes new cases, appeals from lower courts, petitions for transfer to adult criminal court, motions to revoke, and other cases added to the docket.

<sup>29</sup> Juvenile, probate and mental health caseloads are discussed in more detail in separate sections of this report.

Criminal cases accounted for the majority of cases filed in the constitutional county courts. Excluding the "all other misdemeanors" category, the largest category of criminal cases filed in 2014 involved drug offenses, followed by driving while intoxicated, and theft by check.



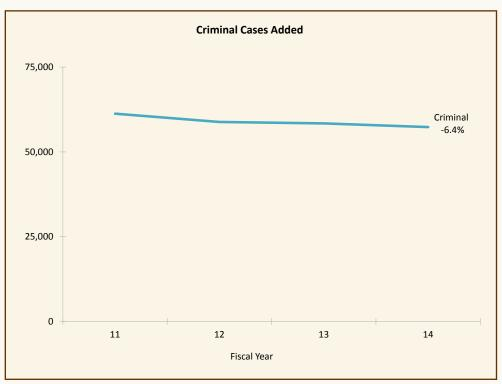


Figure 57 - Criminal Cases Added

Civil cases related to criminal matters—a reporting category that includes bond forfeitures, expunctions, nondisclosures, occupational licenses, and seizures and forfeitures—accounted for more than 60 percent of the courts' civil caseload. "All other" civil cases comprised the next largest share of civil cases added.

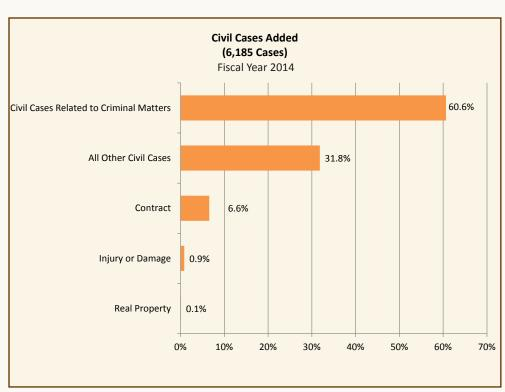


Figure 58 - Civil Cases Added

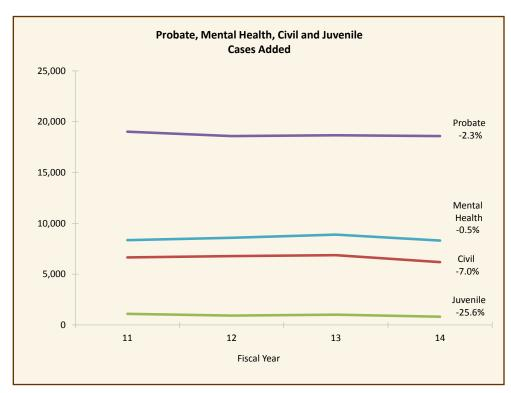


Figure 59 - Probate, Mental Health, Civil and Juvenile Cases Added

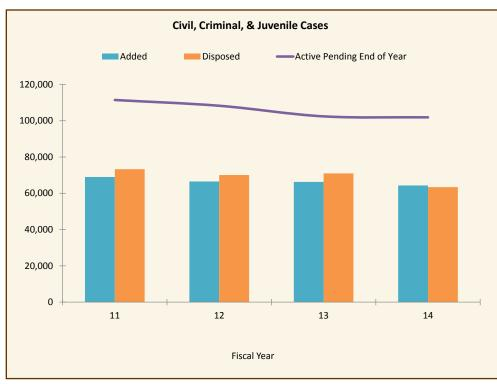


Figure 60 - Civil, Criminal and Juvenile Cases

# 63,421 civil, criminal, and juvenile cases disposed

**Clearance Rates** — In 2014, constitutional county courts disposed of 63,421 civil, criminal, and juvenile cases, a decrease of 10.7 percent from the previous year. The overall clearance rate was 98.6 percent. Civil and juvenile case clearance rates improved from the previous year to 79.4 percent and 97.5 percent, respectively. The criminal case clearance rate decreased from the previous year from 110.9 percent to 100.7 percent.

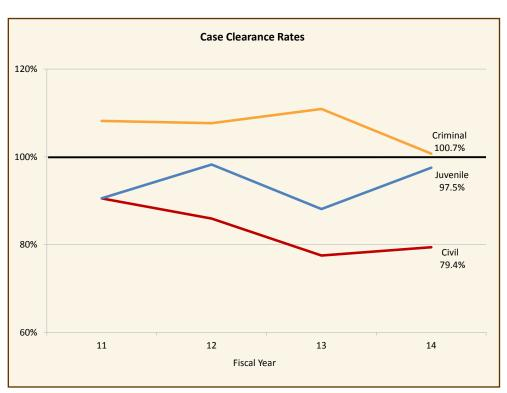


Figure 61 - Case Clearance Rates

Manner of Disposition — In 2014, constitutional county courts disposed of a total of 4,911 civil cases, a decrease of 7.8 percent from the previous year. Excluding the "Other Disposition" category, the largest share of civil cases was dismissals by the plaintiff, followed by agreed judgments. Nearly nine percent of cases were decided by a bench trial, and only 0.3 percent were reported as decided by a jury verdict.

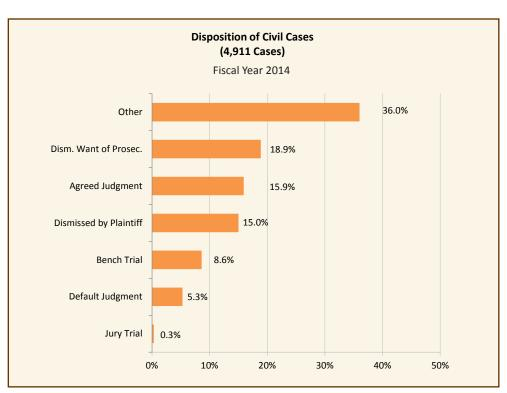


Figure 62 - Disposition of Civil Cases

The constitutional county courts also disposed of 57,719 criminal cases, a decrease of 10.9 percent from the previous year. Defendants were convicted in 41.4 percent, and acquitted in 0.1 percent, of the 53,896 cases that did not involve a motion to revoke probation. The highest conviction rate occurred in cases involving a second offense of driving while intoxicated/under the influence, and the lowest rate occurred in traffic cases. Overall, 97.1 percent of convictions were the result of a guilty or nolo contendere plea.

Approximately one percent of all criminal cases (excluding motions to revoke probation) went to trial in 2014. The highest trial rate occurred in second offense of driving while intoxicated/under the influence cases (2.9 percent).

# 697 cases went to trial

Of the 697 cases that went to trial, 16.1 percent were tried before a jury. Defendants were convicted in 74.1 percent of cases that went to jury trial, compared to 97.1 percent that were convicted in cases that were decided by a judge.

Dismissals constituted nearly 41 percent of all criminal cases disposed of in 2014 (excluding motions to revoke probation). The highest rate of dismissal occurred in theft by check cases (63.6 percent).

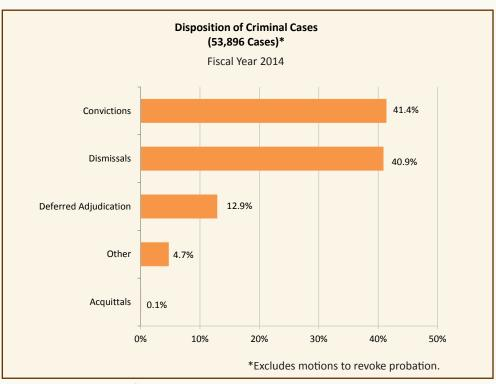


Figure 63 - Disposition of Criminal Cases

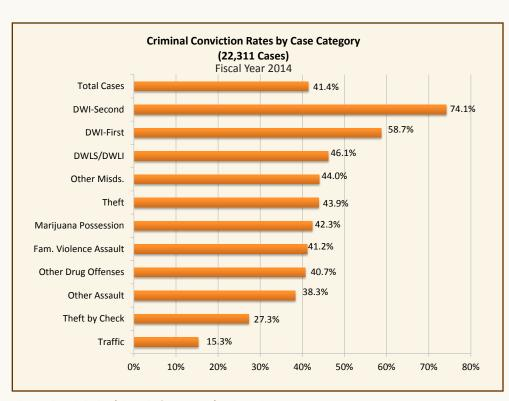


Figure 64 - Criminal Conviction Rates by Case Category

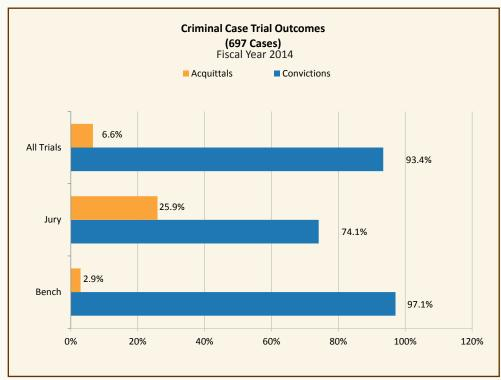


Figure 65 - Criminal Case Trial Outcomes

Age of Cases Disposed — In 2014, 56.2 percent of criminal cases were disposed of within 90 days, more than the 53.5 percent processed within the same time period in the prior year. Approximately 77 percent of civil cases were disposed of within 12 months, a decrease from the 83.2 percent disposed of within the same time frame during the previous year.

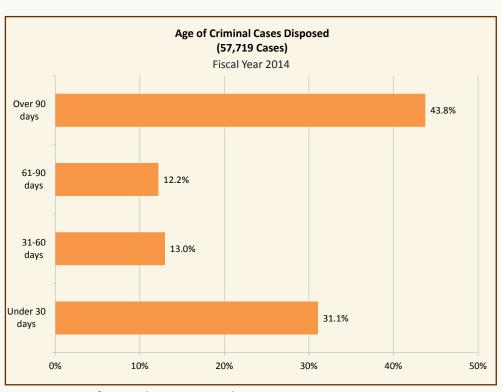


Figure 66 - Age of Criminal Cases Disposed

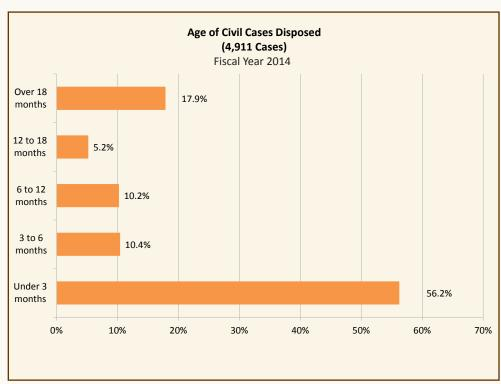


Figure 67 - Age of Civil Cases Disposed

Self-Represented Litigants — In 2014, the petitioner was self-represented at the time of filing in 21.4 percent of cases, which was an increase of approximately one percentage point from the previous year. The percentage of self-represented litigants in probate cases, however, declined from 5.2 percent the previous year to 4.6 percent.

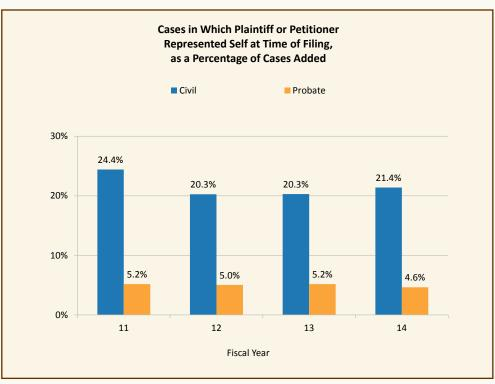


Figure 68 - Cases in Which Plaintiff or Petitioner Represented Self at Time of Filing, as a Percentage of Cases Added

				MI	SDEMEANO	OR CASES						
Cases on Docket:	DWI - First Offense	DWI - Second Offense	Theft	Theft by Check	Drug Possession - Marijuana	Drug Offenses - Other	Family Violence Assault	Assault - Other	Traffic	DWLS / DWLI	All Other Misdemea -nor Cases	Total Cases
Cases Pending 9/1/2013:												
Active Cases	13,448	1,683	7,115	15,122	6,602	3,879	1,868	3,740	7,379	3,927	19,008	83,771
Inactive Cases	2,249	289	2,625	4,276	1,545	399	327	433	610	672	2,562	15,987
Docket Adjustments	(248)	(55)	(172)	(125)	(68)	91	(78)	8	(54)	78	(153)	(776
Cases Added:												
New Cases Filed	5,499	1,388	3,696	5,329	6,528	2,875	2,449	1,853	2,623	4,029	11,779	48,048
Appealed from Lower Courts	1	0	2	1	1	63	4	10	2,670	71	586	3,409
Other Cases Reaching Docket:												
Motions to Revoke Filed	795	271	500	425	941	297	296	219	84	472	946	5,246
Cases Reactivated	789	200	1,140	2,185	1,105	409	323	275	212	789	1,884	9,311
All Other Cases Added	85	20	30	29	127	41	49	29	55	31	107	603
Total Cases on Docket	20,369	3,507	12,311	22,966	15,236	7,655	4,911	6,134	12,969	9,397	34,157	149,612
Dispositions: Convictions:												
Guilty Plea/Nolo Contendere	3,589	1,048	1,716	1,577	2,821	1,096	967	714	754	1,993	5,385	21,660
By the Court	107	33	35	48	78	25	35	24	18	32	133	568
By the Jury	9	6	5	21	2	3	8	4	7	0	18	83
Total Convictions	3,705	1,087	1,756	1,646	2,901	1,124	1,010	742	779	2,025	5,536	22,311
Deferred Adjudication	347	32	473	352	1,438	331	296	259	1,510	663	1,249	6,950
Acquittals:												
By the Court	2	1	2	1	1	0	4	1	2	1	2	17
By the Jury	7	2	1	0	2	0	6	2	1	1	7	29
Total Acquittals	9	3	3	1	3	0	10	3	3	2	9	46
Dismissals	1,891	286	1,635	3,836	2,118	1,210	993	862	2,453	1,495	5,257	22,036
Motions to Revoke:												
Granted/Revoked	384	150	307	235	546	151	159	116	56	236	594	2,934
Denied/Continued	159	50	78	78	166	39	38	27	23	95	136	889
All Other Dispositions	359	58	132	201	396	97	142	73	346	207	542	2,553
Total Cases Disposed	6,854	1,666	4,384	6,349	7,568	2,952	2,648	2,082	5,170	4,723	13,323	57,719
Placed on Inactive Status	899	266	1,164	2,449	1,209	537	385	313	253	864	2,148	10,487
Cases Pending 8/31/2014:												
Active Cases	12,728	1,599	6,861	14,439	6,546	4,182	1,905	3,783	7,586	3,861	18,854	82,344
Inactive Cases	2,247	331	2,551	4,269	1,551	511	362	427	611	696	2,658	16,214
Sentencing Information:	075	220	005	#OC	1.00	510	500	250	17.	000	2.043	0.40
Local Jail	975	329	805	788	1,281	518	508	378	174	808	2,841	9,405
Probation/Comm. Supervision	2,138	620	746	398	1,244	444	466	327	453	692	1,586	9,114
Fine Only	140	27	99	305	293	54	49	31	242	247	389	1,876
Other	250	46	127	172	278	107	69	80	253	200	437	2,019
Age of Cases Disposed:	30 Days or Less	31 to 60 Days	61 to 90 Da		ver Tot Days Cas		Additional (	Court Activity	y:			Total
Number of Cases	17,932	7,487	7,04		,258 57,7				Cases in V	Which Jury S	elected	60
	17,752	7,-107	7,04	_ 23	,200 31,1	.,		(	Cases in Which			0
									s to Suppres			86
										ency Hearing		12
										ases Set for	•	765
							(	Cases in Whic	h Attorney A	ppointed as C	Counsel	8,121
										th Retained C		6,932

				CIV	TL CASES					
		Injury	or Damage			Contract				
Cases on Docket:		Motor Vehicle	Other Injury of Damage	Real Property	Consumer/ Commercial/ Debt	Landlord/ Tenant	Other Contract	Civil Cases Relating to Criminal Matters	All Other Civil Cases	Total Cases
Cases Pending 9/1/2013:										
Active Cases		42		98 18		53	221	6,789	7,774	17,719
Inactive Cases		3	4	14	) 444	5	39	495	1,036	2,067
Docket Adjustments		(2	1) (	58)	(309)	(10)	(48)	(261)	(289)	(996)
Cases Added:										
New Cases Filed					5 292	24	31	3,678	1,906	5,985
Appealed from Lower Courts			2	0	1 14	24	3	5	53	102
Other Cases Reaching Docket:										
Cases Reactivated			1		3	2	1	37	6	50
All Other Cases Added			2	0	15	1	2	68	10	98
Total Cases on Docket		44	6 1	56 24	4 2,252	94	210	10,316	9,460	22,958
Dispositions:										
Change of Venue Transfers			3	0	2	0	2	4	17	28
Default Judgments		1	1	0	82	1	7	98	61	260
Agreed Judgments			4	0	18	3	2	575	179	781
Summary Judgments			0	0	) 4	1	0	13	2	20
Final Judgments:										
After Non-Jury Trial			3	4	1 14	8	2	278	113	423
By Jury Verdict			0	0	1	0	0	9	3	13
By Directed Verdict			0	0	0	0	0	2	0	2
Dismissed for Want of Prosec.		1	0	5	54	7	6	727	118	927
Non-Suited/Dism. by Plaintiff			9	6	) 49	5	4	553	111	737
All Other Dispositions		1	6	4	1 38	9	5	683	964	1,720
Total Cases Disposed		5	6	19	2 262	34	28	2,942	1,568	4,911
Placed on Inactive Status			2	0	12	4	2	101	34	155
Cases Pending 8/31/2014:										
Active Cases		38		37 22		60	208	7,424	8,199	18,416
Inactive Cases		3	5	14	452	3	12	411	719	1,646
Age of Cases Disposed:	Months r Less				Over 18 Total Months Cases		al Court Activity	:	7	otal
	2,762	512	503	256	878 4,911	<del></del>	Casas	in Which Jury Se		otai 2
INUMBER OF CASES	4,704	312	303	230	070 4,911			Which Mistrial De		2
								ow Cause Order		6
							P	rotective Orders S hich Plaintiff/Peti	Signed	157
								Represente		1,323

	JUVENILE CASES											
						Delinque	nt Conduct					
Cases on Docket:	CINS	Capital Murder	Murder	Other Homicide	Agg. Assault or Attempted Murder	Assault	Indecency with or Sexual Assault of Child	Agg. Robbery or Robbery	Burglary	Theft	Auto Theft	
Cases Pending 9/1/2013:	210	0	,	1	24	104	74	0	50	45	10	
Active Cases Inactive Cases	210 67	0	1	1	24	104	74 3	8	59 2	45 1	10	
Docket Adjustments	(2)	0	0	(2)	6	3	1	(1)			2	
	(-)	,	_	(-)	_			(-)	(-)		_	
Cases Added:												
New Petitions Filed	38	1	1	2	20	82	37	4	76	63	7	
Petitions for Transfer to Adult Crim. Court		0	0	0	0	4	1	0	0	2	0	
Other Cases Reaching Docket:	8	0	0	0	3	4	3	1	19	9	2	
Motions to Modify/Enforce/Proceed Filed Cases Reactivated	0	0	0	0	0	1	0	0	0	0	0	
All Other Cases Added	5	0	0	0	3	5	4	2	3	4	1	
Total Cases on Docket	259	1	2	1	56	203	120	14	154	126	22	
Adjudications: Findings of Delinquent Conduct or CINS: Plea of True	3	0	0	0	12	29	15	3	38	21	6	
By the Court	1	0	0	0	6	21	6	0	9	12	3	
By the Jury	0		0	0	1	0	0	0	0	0	0	
Total Findings of DC/CINS	4		0	0	19	50	21	3	47	33	9	
Deferred Prosecution	20	0	0	0	4	5	1	0	4	11	1	
Transferred to Adult Criminal Court		0	0	0	0	0	1	1	0	0	0	
Findings of No DC or No CINS:  By the Court	0	0	0	0	1	0	2	0	0	0	0	
By the Jury	0	0	0	0	0	0	0	0	0	0	0	
Total Findings of No DC/No CINS	0	0	0	0	1	0	2	0	0	0	0	
Dismissals	17	0	0	0	6	19	18	0	16	16	3	
Motions to Modify Disposition:												
Denied	0	0	0	0	0	2	1	0	3	4	0	
Granted	4	0	0	0	4	7	4	0	11	5	1	
All Other Adjudications/Findings	12	0	0	0	0	5	1	1	9	6	1	
Total Cases Adjudicated	57	0	0	0	34	88	49	5	90	75	15	
Total Cases rajuatentea	5,	,	_							,		
Placed on Inactive Status	0	0	0	0	0	0	0	0	0	0	0	
Cases Pending 8/31/2014:												
Active Cases Inactive Cases	203 66	1 0	2 0	1 0	22 0	114 3	71	9	63	51 1	7 0	
Dispositions:												
Cases with Findings of DC/CINS Probation Granted												
Determinate Sentence Probation		0	0	0	9	23	5	2	31	13	6	
All Other Probation	3	0	0	0	2	26	13	0	11	15	1	
Committed to Texas Juvenile Justice Dept.												
Determinate Sentence		0	0	0	2	1	4	1	2	1	0	
Indeterminate Sentence		0	0	0	5	0	1	0	3	3	1	
Final Judgment Without Any Disposition	0	0	0	0	2	2	1	0	0	0	0	
Cases with Granted Motion to Modify Disp.										2		
Probation Revoked, Child sent to TJJD All Other Dispositions	5	0	0	0	2 3	2	0 2	0	3 15	3 8	1	

		JUV	ENILE CAS	SES				
		Del	inquent Condu	ct				elinquent ct Cases
Cases on Docket:	Felony Drug Offenses	Misde- meanor Drug Offenses	DWI	Contempt of Court	All Other Offenses	Total Cases	Felonies	Misde- meanors
Cases Pending 9/1/2013:	15	64	1	3	552	1,171	296	483
Active Cases	0	2	0	0	274	352	11	7
Inactive Cases Docket Adjustments	(2)	(11)	0	(3)	(55)	(64)	18	(69)
Cases Added:								
New Petitions Filed	19	89	1	5	220	665	197	281
Petitions for Transfer to Adult Crim. Court	2	1	0	0	2	12	4	4
Other Cases Reaching Docket:		_						
Motions to Modify/Enforce/Proceed Filed	2	9	0	1	16	77	30	33
Cases Reactivated	0	0	0	0	3	4	0	4
All Other Cases Added Total Cases on Docket	37	158	2	6	23 761	57 1,922	26 571	20 756
Adjudications: Findings of Delinquent Conduct or CINS: Plea of True	9	25	1	0	73	235	99	91
By the Court	2	19	0	1	51	131	29	51
By the Jury Total Findings of DC/CINS	11	0 44	0	0	3 127	4 370	132	144
Deferred Prosecution	1	6	0	1	21	75	19	21
Transferred to Adult Criminal Court	0	0	0	0	0	2	2	0
E. F. CM DG AV CDVG								
Findings of No DC or No CINS:	1	1	0	0	0	5	3	0
By the Court	0	0	0	0	0	0	0	0
By the Jury Total Findings of No DC/No CINS	1	1	0	0	0	5	3	0
Dismissals	4	23	0	1	57	180	71	68
Motions to Modify Disposition:								
Denied	0	5	0	0	6	21	8	13
Granted	1	10	0	1	13	61	20	25
All Other Adjudications/Findings	1	8	0	0	33	77	20	23
Total Cases Adjudicated	19	97	1	4	257	791	275	294
Placed on Inactive Status	0	1	0	0	3	4	0	1
Cases Pending 8/31/2014:								
Active Cases Inactive Cases	18	62	1	0	499 276	1,126 353	298 9	458 7
Dispositions: Cases with Findings of DC/CINS Probation Granted								
Determinate Sentence Probation All Other Probation	3 4	24 16	0 1	1 2	52 24	169 118	64 44	66 57
Committed to Texas Juvenile Justice Dept.								
Determinate Sentence	2	2	0	0	1	16	7	4
Indeterminate Sentence Final Judgment Without Any Disposition	0	1 6	0	0 2	15 7	30 20	13 4	3 16
Cases with Granted Motion to Modify Disp. Probation Revoked, Child sent to TJJD All Other Dispositions	0 3	0 16	0	0	3 16	14 78	9 27	5 41

### 100 Percent Reporting Rate

				2,320 Ke		NILE CASI	of a Possible 2,	,520						
Age of Cases Adjudio	cated:						Court Activity:							
<b>9</b>		21.4-	01.4-	0	T-4-1		•	Trans Amo		CINS		DC	2	Total
	30 Days or Less	31 to 90 Days	91 to 180 Days	Over 180 Days	Total Cases		Release or Tra	Jury App					28	2
Number of Cases	255	224	102	210	791	1		ention He	-		69		671	74
	233	224	102	210	//1			Set for R			16		28	
								tency He			0		4	
						Мо	tions to Suppress (		-		0		2	
							Applications for S				0		0	
							Motions for Sex O	ffender U	Un- or					
								Deregis	tration		0		2	
						Ca	ses in Which Attor	ney Appo	ointed					
								as C	ounsel		30		516	54
							Cases with Re	tained Co	ounsel		10		105	1
				PROBAT	TE AND (	GUARDIAN	ISHIP CASES							
			L		Decedent			Gı	ardians	ships				
Cases on Docket:				Independent dministration	Depend Administ		l Other Estate Proceedings	Mino	or	Adult	All Otl Case		Tota	l Cases
New Cases, Application	ns or Contests	s Filed		9,119		459	5,413		352	887		681		16,91
Other Cases Added:														
Ancillary Cases				57		27	92		0	15		0		19
All Other Matters				493		136	167		35	607		47		1,48
Inventories Filed				5,117		245			42	248				5,65
Guardianship of Person	n Reports File	d							216	2,744				2,96
Annual or Final Accour	nts Filed		a kina			325			216 195	2,744 1,170				
Annual or Final Accour	nts Filed	Guardian Dismissed or		Total 6	42 97 00				195	1,170 c. 683 Inves Ch. 48 F	Removals		Tota	1,69 1 23
Guardianship of Person Annual or Final Accour <b>Additional Informati</b> o	nts Filed	Guardian Dismissed or	Denied Granted	Total 6	97 00			h Plaintií	195 Se	1,170 c. 683 Inves Ch. 48 F Heari	Removals ngs Held		Tota	1,69 1 23 3 13,86
Annual or Final Accour	nts Filed	Guardian Dismissed or	Denied Granted Closed	Total 6 4 9,6	97 00 35		Cases in Whice	h Plaintif	195 Se	1,170 c. 683 Inves Ch. 48 F Heari	Removals ngs Held		Tota	1,69 1 23 3 13,86
Annual or Final Accour	nts Filed	Guardian Dismissed or	Denied Granted Closed	Total 6 4 9,6	97 00 35	325	Cases in Whice	h Plaintif	195 Se	1,170 c. 683 Inves Ch. 48 F Heari	Removals ngs Held			1,69 1 23 3 13,86 86
Annual or Final Accour	nts Filed	Guardian Dismissed or	Denied Granted Closed Active  Temporary Mental Health	Total  6 4 9,6  M  Extend Mental H	97 00 35 IENTAL ed ealth	HEALTH ( Mo	Cases in Whice CASES diffication		195 Se	1,170 c. 683 Inves Ch. 48 F Heari	Removals ngs Held		( A Ps;	1,69  1 23 3 13,86 86  Order to authorize ychoactive
Annual or Final Accour	nts Filed	Guardian Dismissed or	Denied Granted Closed Active	Total  6 4 9,6	97 00 35 IENTAL ed ealth	HEALTH C	Cases in Whice CASES	0	Se Seff/Petitio	1,170 c. 683 Inves Ch. 48 F Heari ner Represe	temovals ngs Held nted Self		( A Ps;	1,65  1 23 3 13,86 86  Order to authorize ychoactive edications
Annual or Final Accour Additional Informatio	nts Filed	Guardian Dismissed or	Denied Granted Closed Active  Temporary Mental Health Services	Total  6 4 9,6  M  Extend Mental H  Service	97 00 35 IENTAL ed ealth	HEALTH ( Mo Inpatient to Outpatient	Cases in Whice CASES diffication Outpatient t Inpatient	o	Se Seff/Petitio	1,170 c. 683 Inves Ch. 48 F Heari ner Represe	temovals ngs Held nted Self		( A Ps;	1,65  1 23 3 13,86 86  Order to authorize ychoactive edications 1,209
Annual or Final Accour Additional Information Intake New Applications Filed	nts Filed  Date of the control of th	Guardia Dismissed or (	Denied Granted Closed Active  Temporary Mental Health	Total  6 4 9,6  N  Extend Mental H Service	97 00 35 IENTAL ed ealth	HEALTH ( Mo Inpatient to Outpatient	Cases in Whice CASES diffication Outpatient t Inpatient	o P	Se Seff/Petitio	1,170  c. 683 Inves Ch. 48 F Heari ner Represe	temovals ngs Held nted Self		( A Ps;	1,66
Annual or Final Account Additional Information Additional Information Information Intake  New Applications Filed Orders for Protective Corders	nts Filed  Date of the control of th	Guardia Dismissed or (	Denied oranted Closed Active  Temporary Mental Health Services	Total  6 4 9,6  N  Extend Mental H Service	97 000 335 IENTAL ed ealth es	HEALTH (  Mo  Inpatient to  Outpatient	Cases in Whice CASES diffication Outpatient t Inpatient	9 II	Se  Se  New App  Dismissa  Hearings	1,170  c. 683 Inves Ch. 48 F Heari ner Represe	temovals ngs Held nted Self		( A Ps;	1,66  1 22  1 3,86  86  Drder to authorize yehoactive edications 1,209 25 805
Annual or Final Accour Additional Information Additional Information Intake New Applications Filed Orders for Protective Conders	nts Filed  On:  Custody Signe	Guardia Dismissed or (	Denied oranted Closed Active  Temporary Mental Health Services	Total  6 4 9,6  M  Extend Mental H  Service	97 000 335 IENTAL ed ealth es	HEALTH (  Mo  Inpatient to  Outpatient	Cases in Whice CASES diffication Outpatient t Inpatient	9 II	See	1,170  c. 683 Inves Ch. 48 F Heari ner Represe	temovals ngs Held nted Self		( A Ps;	1,66  1 22  1 3,86  86  Drder to authorize vehoactive edications 1,209 25 805
Annual or Final Accour  Additional Information  Intake  New Applications Filed  Orders for Protective C  Hearings  Probable Cause Hearing	nts Filed  on:  Custody Signe	Guardia Dismissed or (	Denied oranted Closed Active  Temporary Mental Health Services  6,94: 5,70: 3,938 2,74:	Total  6 4 9,6  M  Extend Mental H Service	97 00 335 IENTAL  ed ealth ess	HEALTH (  Mo  Inpatient to Outpatient	Cases in Whice CASES  diffication  Outpatient t Inpatient 2	9 II H	Se  Se  New App  Dismissa  Hearings	1,170  c. 683 Inves Ch. 48 F Heari ner Represe	temovals ngs Held nted Self		( A Ps;	1,66  1 22  1 3,86  86  Drder to authorize yehoactive edications 1,209 25 805
Annual or Final Accour Additional Information Additional Information Intake New Applications Filed Orders for Protective C Hearings Probable Cause Hearing Release/Dismissal Prior	nts Filed  on:  Custody Signe gs Held r to Final Hea	Guardia Dismissed or (	Temporary Mental Health Services  6,942 5,701	Total  6 4 9,6  M  Extend Mental H Service	97 000 335 IENTAL Led ealth es	HEALTH (  Mo  Inpatient to Outpatient	Cases in Whice CASES diffication  Outpatient t Inpatient	9 II	See	1,170  c. 683 Inves Ch. 48 F Heari ner Represe	temovals ngs Held nted Self		( A Ps;	1,66  1 22  1 3,86  86  Drder to authorize vehoactive edications 1,209 25 805
Annual or Final Accour Additional Information Additional Information Intake New Applications Filed Orders for Protective Conders for Prot	d Custody Signe gs Held r to Final Hea	Guardia Dismissed or (	Denied oranted Closed Active  Temporary Mental Health Services  6,94: 5,70: 3,938 2,74:	Total  6 4 9,6  M  Extend Mental H Service	97 00 335 IENTAL  ed ealth ess	HEALTH (  Mo  Inpatient to Outpatient	Cases in Whice CASES  diffication  Outpatient t Inpatient 2	9 II H	See	1,170  c. 683 Inves Ch. 48 F Heari ner Represe	temovals ngs Held nted Self		( A Ps;	1,66  1 22  1 3,86  86  Drder to authorize vehoactive edications 1,209 25 805
Annual or Final Accour Additional Information Additional Information Intake New Applications Filed Orders for Protective C Hearings Probable Cause Hearing Release/Dismissal Prior Final Commitment Hea Other Information Disposition at Final He	d Custody Signe gs Held r to Final Hea	Guardia Dismissed or (	Temporary Mental Health Services  6,943 5,70 3,933 2,744 2,116	Total  6 4 9,6  N  Extend Mental H Service	97 000 335 IENTAL ed ealth ess	HEALTH (  Mo  Inpatient to Outpatient	Cases in Whice CASES  diffication  Outpatient t Inpatient 2	9 II II 0 4	See	1,170  c. 683 Inves Ch. 48 F Heari ner Represe	temovals ngs Held nted Self		( A Ps;	1,69  13,80  13,80  Drder to authorize vedications 1,209 25 805
Annual or Final Accour Additional Information Additional Information Intake New Applications Filed Orders for Protective C Hearings Probable Cause Hearing, Release/Dismissal Prion Final Commitment Hea Other Information Disposition at Final Hea Denied (Release)	d Custody Signe gs Held r to Final Hea	Guardia Dismissed or (	Denied oranted Closed Active  Temporary Mental Health Services  6,94: 5,70: 3,938 2,74:	Total  6 4 9,6  N  Extend Mental H Service	97 00 335 IENTAL  ed ealth ess	HEALTH (  Mo  Inpatient to Outpatient	Cases in Whice CASES  diffication  Outpatient t Inpatient 2	9 II H	See	1,170  c. 683 Inves Ch. 48 F Heari ner Represe	temovals ngs Held nted Self		( A Ps;	1,69  13,80  13,80  Drder to authorize vedications 1,209 25 805
Annual or Final Accour Additional Information Additional Information Intake New Applications Filed Orders for Protective C Hearings Probable Cause Hearing Release/Dismissal Prior Final Commitment Hea Other Information Disposition at Final He	d Custody Signe gs Held r to Final Hea	Guardia Dismissed or (	Temporary Mental Health Services  6,943 5,70 3,933 2,744 2,116	Total  6 4 9,6  M  Extend Mental H  Service	97 000 335 IENTAL ed ealth ess	HEALTH (  Mo  Inpatient to Outpatient	Cases in Whice CASES  diffication  Outpatient t Inpatient 2	9 II II 0 4	See	1,170  c. 683 Inves Ch. 48 F Heari ner Represe	temovals ngs Held nted Self		( A Ps;	1,69  13,80  13,80  Drder to authorize vedications 1,209 25 805

### **Family Law Cases**

# More than 377,000 family law cases filed

Cases Added — In 2014, more than 377,000 family law cases were filed in the district and statutory county courts, a decrease of 2.2 percent from the previous year. Approximately 25 percent of cases added involved post-judgment matters.

The number of family law cases added to the courts' dockets declined each of the last three years. Despite the decrease in number of cases added each year, family law cases grew each year as a percentage of civil cases filed in the courts, from 51.9 percent in 2011 to 53.7 percent in 2014.

Child support cases filed by the state's Title IV-D agency (the Texas Attorney General's Office) accounted for the largest share of all family law cases added during the year (34.9 percent), followed closely by divorce cases (involving cases with or without children) at 34.2 percent.

Since 2011, the number of "All Other Family Cases" dropped by more than 30 percent. The number of post-judgment Title IV-D cases dropped by approximately 28 percent, while the number of new IV-D cases increased by 11.5 percent. Parent-child cases not involving a divorce had the highest percentage of growth at nearly 18 percent.

Parent-child cases not involving a divorce had the highest percentage of growth at nearly 18%



Figure 69 - Family Law Cases

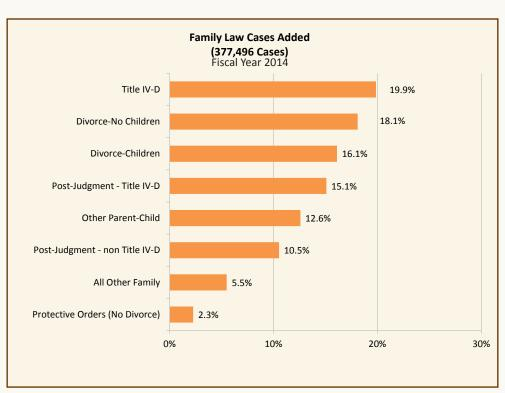


Figure 70 - Family Law Cases Added

Clearance Rates — In 2014, district and statutory county courts disposed of 357,518 family law cases, a decrease of 4.0 percent. Due to filings outpacing dispositions, the clearance rate fell to 94.7 percent, compared to 96.5 percent the previous year.

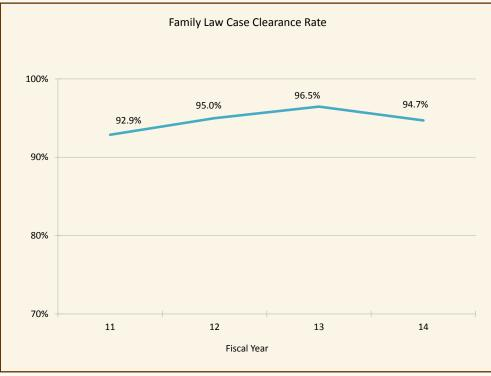


Figure 71 - Family Law Case Clearance Rate

Manner of Disposition — Bench trials and agreed judgments accounted for most of the 357,518 dispositions with each at 30.0 percent of the caseload. Overall, only 0.2 percent of family law cases were settled by a jury or directed verdict. The case categories with the highest jury trial rates were child protection (0.5 percent) and post-judgment custody cases (0.4 percent).

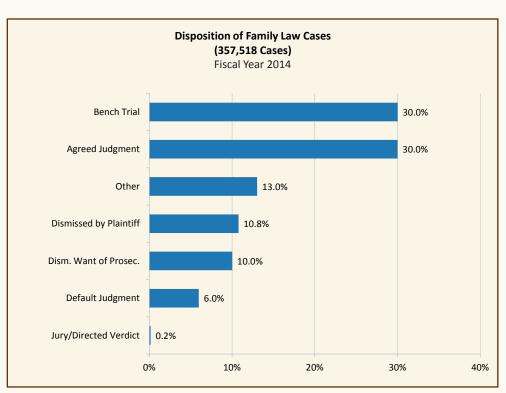


Figure 72 - Disposition of Family Law Cases

Age of Cases Disposed — In 2014, nearly 40 percent of family law cases were disposed of within three months, and 81.9 percent of family law cases were disposed of within 12 months. The percentage of cases disposed of within 12 months declined slightly each year since 2011.

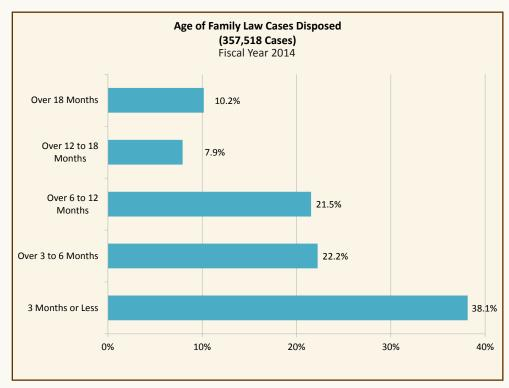


Figure 73 - Age of Family Law Cases Disposed

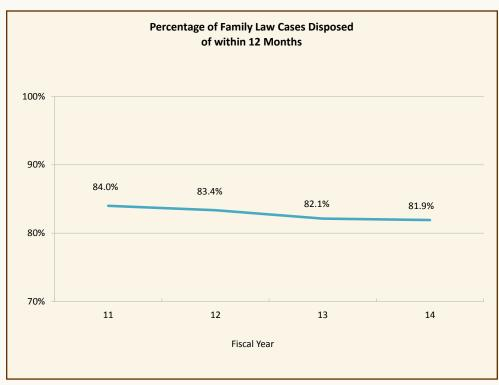


Figure 74 - Percentage of Family Law Cases Disposed of Within 12 Months

# 6,781 protective orders issued

Protective Orders Issued — In 2014, district and statutory county courts issued 6,781 protective orders in family law cases. This represented a decline of 18.1 percent from the number reported in 2013.

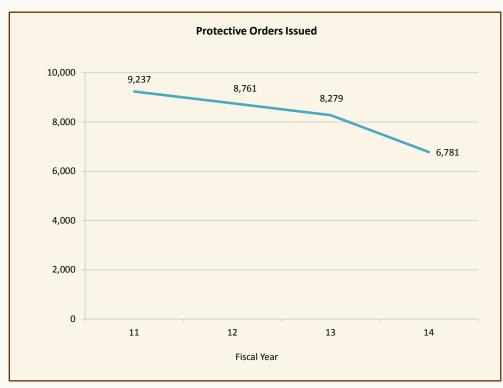


Figure 75 - Protective Orders Issued

# 73,550 family law cases filed by self-represented petitioners

Self-Represented Litigants — In 2014, district and statutory county courts reported 73,550 family law cases (or 20.9 percent of new or post-judgment family law cases filed) in which the petitioner was self-represented at the time of filing. This percentage has increased steadily each year since 2011.

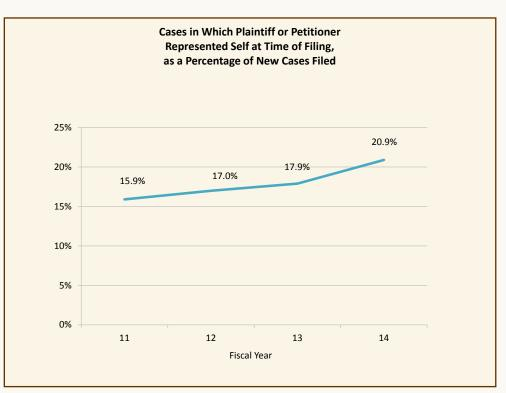


Figure 76 - Cases in Which Plaintiff or Petitioner Represented Self at Time of Filing, as a Percentage of Cases Added

### District and Statutory County Courts Family Case Activity Detail September 1, 2013 to August 31, 2014

			FAN	MILY CASES						
	Divo	rce							Title IV-D	
Cases on Docket:	Children	No Children	Parent-Child - No Divorce	Child Protective Services	Termination of Parental Rights	Adoption	Protective Orders - No Divorce	Paternity	Support Order	UIFSA
Cases Pending 9/1/2013:										
Active Cases	57,360	57,839	32,860	16,299	2,095	5,378	5,036	18,485	20,849	2,850
Inactive Cases	603	413	497	118	28	27	24	190	251	30
Docket Adjustments	(1,240)	(2,114)	(3,366)	(145)	(116)	(220)	258	907	403	203
Cases Added:										
New Cases Filed	58,512	67,076	23,941	10,992	2,210	8,284	8,251	30,752	39,794	2,306
Other Cases Reaching Docket:										
Cases Reactivated	2,201	1,124	532	429	30	40	20	251	233	33
All Other Cases Added	2,300	1,234	1,396	446	82	139	285	449	1,586	56
Total Cases on Docket:	120,373	127,273	58,729	28,166	4,417	13,841	13,592	49,937	62,462	5,245
Dispositions:										
Change of Venue Transfers	175	129	181	153	11	110	21	59	123	11
Default Judgments	3,232	5,215	2,209	230	106	73	503	3,270	2,283	216
Agreed Judgments	19,284	20,939	7,398	603	176	1,022	658	7,154	15,399	564
Summary Judgments	9	11	10	4	0	1	3	7	10	2
Final Judgments:										
After Non-Jury Trial	21,724	26,831	4,347	3,934	1,345	4,639	1,940	5,764	8,950	666
By Jury Verdict	85	102	29	46	5	21	2	33	31	1
By Directed Verdict	9	9	8	7	0	2	3	2	1	0
Dismissed for Want of Prosecution	8,294	7,034	3,324	261	221	403	1,319	2,704	1,767	243
Non-Suited or Dismissed by Plaintiff	3,722	2,840	4,168	2,902	100	144	1,610	6,257	6,015	611
All Other Dispositions	3,234	3,161	1,433	1,554	164	1,380	2,173	3,595	5,323	320
Total Cases Disposed	59,768	66,271	23,107	9,694	2,128	7,795	8,232	28,845	39,902	2,634
Cases Placed on Inactive Status	2,182	1,220	561	472	29	49	41	285	282	34
Cases Pending 8/31/2014:										
Active Cases	57,423	57,917	32,017	17,899	2,152	5,791	5,728	21,744	22,888	2,798
Inactive Cases	555	362	330	135	24	27	37	163	204	32

### District and Statutory County Courts Family Case Activity Detail September 1, 2013 to August 31, 2014

				FAM	ILY CASES			
					Post-Judgmer	t Actions		
Cases on Docket:		All C Famil Ca	y Law	Modification - Custody	Modification - Other	Enforcement	Title IV-D	Total Cases
Cases Pending 9/1/2013:								
Active Cases			29,227	12,69			41,007	340,978
Inactive Cases			276		7 377		2,410	5,697
Docket Adjustments			(180)	(30	4) 819	14	1,947	(3,134)
Cases Added:								
New Cases Filed			18,299	7,99	9 16,093	8,602	49,035	352,146
Other Cases Reaching Dock	cet.							
Cases Reactivated			480	10	4 778	280	2,617	9,152
All Other Cases Added			2,446	2,58	4 2,741	1,712	7,894	25,350
Total Cases on Docket:			50,452	23,38		-	100,553	727,626
Dispositions:								
Change of Venue Transfers			185	54	0 748	203	1,240	3,889
Default Judgments			433	42			2,237	21,379
Agreed Judgments			3,505	2,12			20,469	107,281
Summary Judgments			38	2,12	2 10		39	148
Final Judgments:					-			
After Non-Jury Trial			6,729	2,37	6 3,334	1,979	12,782	107,340
By Jury Verdict			12	,	0 10		67	480
By Directed Verdict			6		1 6		7	64
Dismissed for Want of Pro	osacution		2,595	1,11			2,444	35,836
Non-Suited or Dismissed			1,590	52			5,776	38,544
All Other Dispositions	oy 1 tainiijj		7,274	1,0	· ·		7,413	42,557
Total Cases Disposed			22,367	8,14		-	52,474	357,518
Cases Placed on Inactive S	Status		464	12	0 772	297	3,013	9,821
Cases Pending 8/31/2014:								
Active Cases			27,332	15,19	0 27,405	15,618	47,222	359,124
Inactive Cases			232	ý	4 334	320	2,695	5,544
Age of Cases Disposed:						Additional Court Activity	:	
,	3 Months	Over 3 to 6	Over 6 to 12	Over 12 to	Over 18 Total			Total
	or Less	Months	Months	18 Months	Months Cases	Cases	in Which Jury Selecte	d 231
Number of Cases				20.217	26.220 257.516		hich Mistrial Declare	
	136,375	79,485	77,012	28,317	36,329 357,518		ow Cause Order Issue	
						· ·	otective Orders Signe	
							Cases Set for Review	
						Conce in W/I	nich Plaintiff/Petitione	· · · · · · · · · · · · · · · · · · ·
						Cases in Wi		
							Represented Sel	1 /3,330

### **Juvenile Cases**

# Approximately 32,000 cases added

Added Cases In 2014. approximately 32,000 cases were added<sup>30</sup> to the juvenile dockets of district and county-level courts, which was 4.4 percent lower than the number added during the previous year (33,464 cases) and was the lowest number of filings since 1995. Seventy-seven percent of cases were docketed in the district courts, 20 percent in statutory county courts, and three percent in constitutional county courts.

The number of cases filed has declined significantly each year since the peak in 2007. Forty percent fewer cases were filed in 2014 than were filed in 2007.

Approximately 52 percent of the cases added involved misdemeanors, 36 percent involved felonies, and 12 percent were not classified by the reporting entities. Nearly 22 percent of offenses involved assault or attempted murder, 15 percent involved drug offenses, and 12 percent involved theft.

In 2014, 168 petitions to certify a juvenile for trial as an adult were filed, and a juvenile was transferred to adult criminal court in 231 cases during the year.

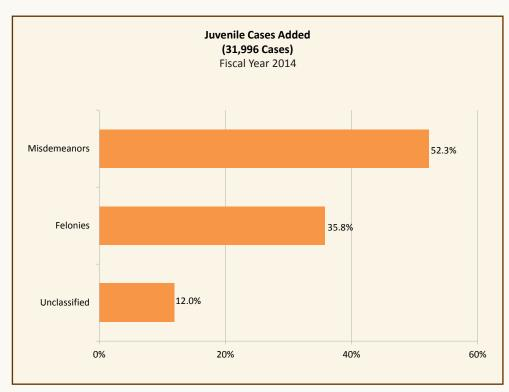


Figure 77 - Juvenile Cases Added

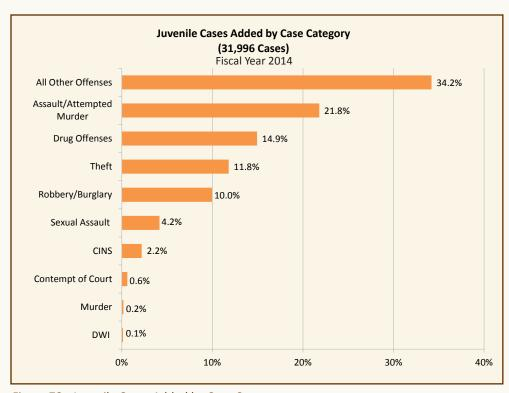


Figure 78 - Juvenile Cases Added by Case Category

### Juvenile Case Clearance Rates:

- district courts 94.8%
- statutory county courts 95.7%
- constitutional county courts 97.5%

Clearance Rates – During 2014, the district and county-level courts adjudicated 30,415 cases, resulting in a clearance rate of 95.1 percent—a decrease from the 96.1 percent clearance rate the year before. Although filings declined, adjudications declined as well, resulting in an increasing number of cases pending over the last three years.

In 2014, the clearance rate was 94.8 percent for district courts, 95.7 percent for statutory county courts, and 97.5 percent for constitutional county courts.

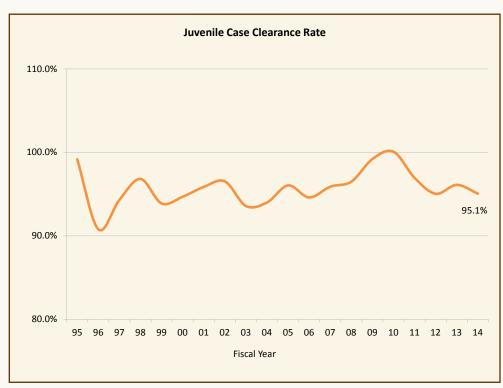


Figure 79 - Juvenile Case Clearance Rate

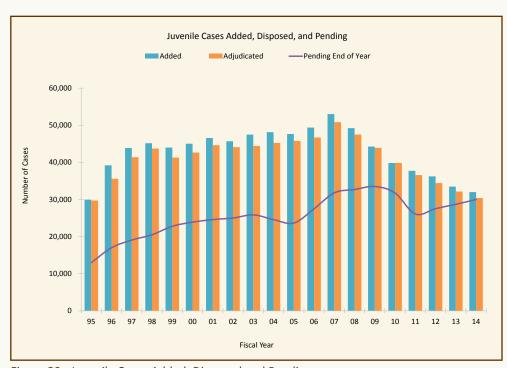


Figure 80 - Juvenile Cases Added, Disposed and Pending

Adjudication and Manner of Disposition - Of the 30,415 cases adjudicated in 2014, 5,084 cases involved motions to modify disposition. Of the remaining 25,331 cases adjudicated during the year, findings of delinquent conduct or CINS were made in approximately 51 percent of cases overall, compared to the 1.2 percent of cases in which a finding of no delinquent conduct or CINS was made. Approximately 87 percent of findings of delinquent conduct or CINS were the result of the juvenile entering a plea of true.

Findings of delinquent conduct or CINS were most frequently made in cases involving aggravated robbery or robbery (70.5 percent), burglary (65.1 percent), automobile theft (64.3 percent), contempt of court (63.2 percent), and driving while intoxicated (61.8 percent).

Bench trials accounted for 7.6 percent of adjudications, while jury trials accounted for only 0.3 percent. Cases involving burglary most frequently went to trial (10.6 percent) followed closely by indecency or sexual assault of a child (10.1 percent).

Overall, findings of delinquent conduct or CINS were made in 84.6 percent of cases decided by a judge, compared to 68.2 percent of cases decided by a jury.

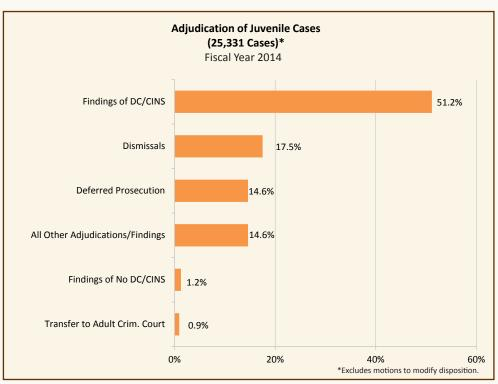


Figure 81 - Adjudication of Juvenile Cases

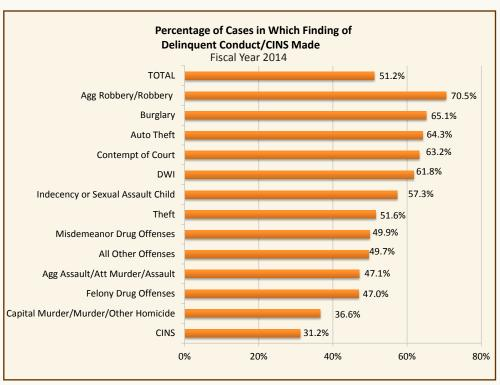


Figure 82 - Percentage of Cases in which Finding of Delinquent Conduct or CINS Made

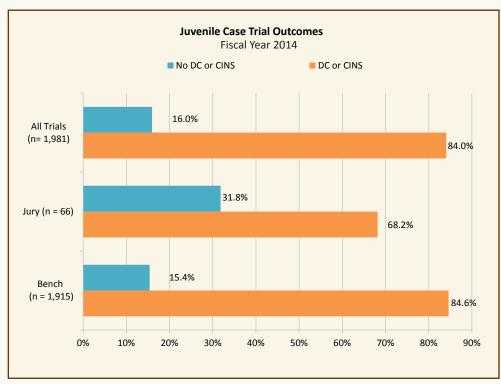


Figure 83 - Juvenile Case Trial Outcomes

Disposition of Cases in Which **Finding of Delinquent Conduct** or CINS was Made - Of those cases in which a finding of delinquent conduct or CINS was made, juveniles were most likely to be placed on probation not involving a determinate sentence (54.9 percent) or probation for a determinate sentence (35.5 percent). For the past three years, the percentage of cases in which iuveniles were committed to the Juvenile Justice Department (JJD) has been at the lowest levels in at least two decades. In 2014, juveniles were committed to JJD in 482 cases (representing 2.7 percent of cases adjudicated); in just over two-thirds (67.0 percent) of cases, the juvenile received an indeterminate sentence, while the remainder received a determinate sentence.31

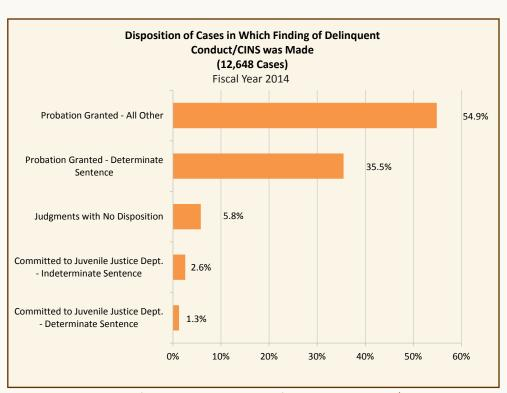


Figure 84 - Disposition of Cases in Which Finding of Delinquent Conduct/CINS was Made

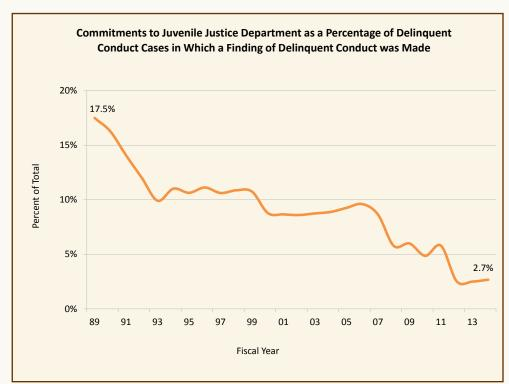


Figure 85 - Commitments to Juvenile Justice Department as a Percentage of Delinquent Conduct Cases in Which a Finding of Delinquent Conduct was Made

# 67.5% of juvenile cases adjudicated within 90 days

Age of Cases Disposed – In 2014, 67.5 percent of juvenile cases were adjudicated within 90 days. In district courts, 69.4 percent of cases were adjudicated within the same timeframe, compared to 61.0 percent in statutory county courts and 60.6 percent in constitutional county courts.

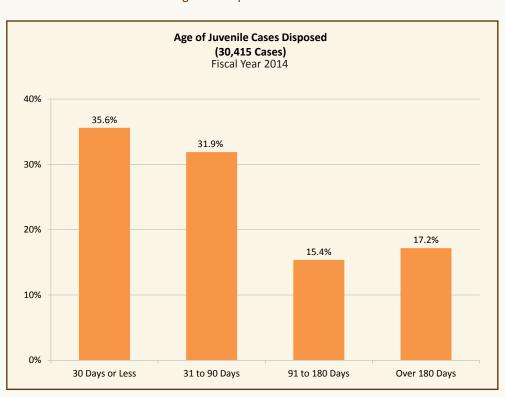


Figure 86 - Age of Juvenile Cases Disposed

# District and County-Level Courts Juvenile Case Activity Detail

September 1, 2013 to August 31, 2014

			JU	VENILE CA	ASES						
						Delinque	nt Conduct				
Cases on Docket:	CINS	Capital Murder	Murder	Other Homicide	Agg. Assault or Attempted Murder	Assault	Indecency with or Sexual Assault of Child	Agg. Robbery or Robbery	Burglary	Theft	Auto Theft
Cases Pending 9/1/2013:											
Active Cases	1,062	17	18	3	935	2,110	941	451	1,275	1,268	306
Inactive Cases	100	8	2	1	158	374	89	75	181	235	29
Docket Adjustments	(127)	1	0	0	80	238	(7)	29	45	131	47
Cases Added:											
New Petitions Filed	596	20	18	6	1,545	3,861	1,037	690	1,651	2,268	504
Petitions for Transfer to Adult Crim. Court		7	5	0	20	12	40	22	13	9	0
Other Cases Reaching Docket:											
Motions to Modify/Enforce/Proceed Filed	47	3	0	1	491	991	219	224	538	789	171
Cases Reactivated	19	7	2	0	172	442	105	148	179	327	58
All Other Cases Added	59	0	0	0	20	35	37	12	36	27	10
Total Cases on Docket	1,783	54	43	10	3,183	7,451	2,379	1,547	3,692	4,688	1,049
Adjudications: Findings of Delinquent Conduct or CINS:											
Plea of True	130	9	5	0	775	1,568	499	441	992	1,175	295
By the Court	26	0	1	0	68	250	70	46	122	150	33
By the Jury	0	0	0	0	6	9	9	3	1	1	1
Total Findings of DC/CINS	156	9	6	0	849	1,827	578	490	1,115	1,326	329
Deferred Prosecution	156	0	0	0	210	838	50	25	150	381	31
Transferred to Adult Criminal Court		14	3	0	12	1	42	50	12	3	0
Findings of No DC or No CINS:											
By the Court	6	0	1	0	42	33	20	9	56	10	13
By the Jury	0	0	0	0	1	5	3	1	2	1	0
Total Findings of No DC/No CINS	6	0	1	0	43	38	23	10	58	11	13
Dismissals	129	1	0	0	276	741	210	44	273	419	71
Motions to Modify Disposition:											
Denied	8	0	0	0	33	71	16	25	41	56	15
Granted	28	2	0	1	294	452	143	144	399	365	122
All Other Adjudications/Findings	53	4	2	1	183	666	106	76	104	430	68
Total Cases Adjudicated	536	30	12	2	1,900	4,634	1,168	864	2,152	2,991	649
Placed on Inactive Status	32	3	3	0	173	388	103	148	185	239	41
Cases Pending 8/31/2014:											
Active Cases	1,117	19	27	8	1,095	2,480	1,070	516	1,368	1,374	343
Inactive Cases	92	3	3	1	165	401	81	102	178	244	40
Dispositions:											
Cases with Findings of DC/CINS											
Probation Granted											
Determinate Sentence Probation		1	1	0	263	590	154	190	231	529	113
All Other Probation	129	1	0	1	499	1,011	339	199	784	659	161
Committed to Texas Juvenile Justice Dept.											
Determinate Sentence		8	3	0	17	5	20	40	16	4	(
Indeterminate Sentence		0	1	0	39	20	28	20	42	20	16
Final Judgment Without Any Disposition	2	0	1	0	59	112	23	44	37	95	26
Cases with Granted Motion to Modify Disp.											
Probation Revoked, Child sent to TJJD		0	0	0	24	14	28	10	49	23	5
All Other Dispositions	37	2	0	1	223	402	105	113	306	329	98

## District and County-Level Courts Juvenile Case Activity Detail

September 1, 2013 to August 31, 2014

		JUV	ENILE CAS	SES				
		Del	inquent Condu	ict				Delinquent luct Cases
Cases on Docket:	Felony Drug Offenses	Misdemeanor Drug Offenses	DWI	Contempt of Court	All Other Offenses	Total Cases	Felonies	Misdemeanors
Cases Pending 9/1/2013:								
Active Cases	571	1,533	34	242	15,460	26,226	5,393	6,494
Inactive Cases	66	208	0	38	790	2,354	671	917
Docket Adjustments	78	161	5	(8)	(92)	581	13,618	19,579
Cases Added:								
New Petitions Filed	795	2,904	41	126	7,421	23,483	8,158	12,153
Petitions for Transfer to Adult Crim. Court	3	6	0	1	30	168	104	36
Other Cases Reaching Docket:								
Motions to Modify/Enforce/Proceed Filed	225	802	3	69	3,322	7,895	3,036	4,392
Cases Reactivated	76	343	2	19	754	2,653	983	1,509
All Other Cases Added	14	31	0	2	167	450	156	137
Total Cases on Docket	1,684	5,619	80	459	27,154	60,875	17,830	24,721
Adjudications: Findings of Delinquent Conduct or CINS:								
Plea of True	358	1,355	20	104	3,569	11,295	4,372	5,571
By the Court	44	225	1	6	578	1,620	535	828
By the Jury	1	2	0	0	12	45	26	18
Total Findings of DC/CINS	403	1,582	21	110	4,159	12,960	4,933	6,417
Deferred Prosecution	184	592	5	3	1,072	3,697	1,056	2,391
Transferred to Adult Criminal Court	5	2	0	0	87	231	120	13
Findings of No DC or No CINS:								
By the Court	31	2	0	0	72	295	196	81
By the Jury	2	1	0	0	5	21	8	8
Total Findings of No DC/No CINS	33	3	0	0	77	316	204	89
Dismissals	127	514	4	42	1,580	4,431	1,192	2,508
Motions to Modify Disposition:								
Denied	19	72	0	2	323	681	254	407
Granted	123	356	3	17	1,954	4,403	1,925	2,130
All Other Adjudications/Findings	106	475	4	19	1,399	3,696	1,064	2,313
Total Cases Adjudicated	1,000	3,596	37	193	10,651	30,415	10,748	16,268
Placed on Inactive Status	57	303	5	20	589	2,289	868	1,192
Cases Pending 8/31/2014:								
Active Cases	621	1,690	40	244	15,505	27,517	19,307	26,308
Inactive Cases	64	258	4	37	807	2,480	724	944
Dispositions:								
Cases with Findings of DC/CINS								
Probation Granted								
Determinate Sentence Probation	133	649	4	9	1,622	4,489	1,683	2,523
All Other Probation	235	804	15	120	1,986	6,943	2,782	3,390
Committed to Texas Juvenile Justice Dept.								
Determinate Sentence	7	9	0	0	30	159	105	1′
Indeterminate Sentence	12	7	0	1	117	323	224	39
Final Judgment Without Any Disposition	19	94	2	5	215	734	273	417
Cases with Granted Motion to Modify Disp.								
Probation Revoked, Child sent to TJJD	10	1	1	0	96	261	201	44
All Other Dispositions	94	353	2	19	1,526	3,610	1,481	1,891

# District and County-Level Courts Juvenile Case Activity Detail

September	1, 2013	to August 31,	, 2014
-----------	---------	---------------	--------

					ENILE CASES			
ed:					Additional Court Activity:	CINS	DC	Total
30 Days	31 to	91 to	Over	Total	Grand Jury Approvals		462	462
or Less	90 Days	180 Days	180 Days	Cases	Release or Transfer Hearings		135	135
10,826	9,696	4,672	5,221	30,415	Detention Hearings	2,070	29,932	32,002
					Cases Set for Review	602	7,247	7,849
					Competency Hearings	0	250	250
					Motions to Suppress Granted/Denied	1	93	94
					Applications for Sealing Records	10	983	993
					Motions for Sex Offender Un- or			
					Deregistration	0	66	60
					Cases in Which Attorney Appointed			
					as Counsel	469	24,362	24,83
					Cases with Retained Counsel	112	3,490	3,60
3	0 Days or Less	0 Days 31 to or Less 90 Days	0 Days 31 to 91 to or Less 90 Days 180 Days	0 Days 31 to 91 to Over or Less 90 Days 180 Days 180 Days	0 Days 31 to 91 to Over <b>Total</b> or Less 90 Days 180 Days 180 Days <b>Cases</b>	0 Days 31 to 91 to Over Total or Less 90 Days 180 Days 180 Days Cases 10,826 9,696 4,672 5,221 30,415  Cases Set for Review Competency Hearings Motions to Suppress Granted/Denied Applications for Sealing Records Motions for Sex Offender Un- or Deregistration Cases in Which Attorney Appointed as Counsel	O Days	O Days   31 to   91 to   Over   Total   Grand Jury Approvals     462

## **Probate and Guardianship Cases**

## 99,182 probate and guardianship cases added

In 2014, 99,182 probate and guardianship cases were added to the dockets of the county-level courts, an increase of 3.6 percent from the number added during the previous year and a 7.0 percent increase from the number filed in 2012.

Cases involving the handling or transfer of property by reason of the death of an individual (decedents' estate cases) accounted for 64.4 percent of the cases filed. Guardianships of an adult accounted for 17.7 percent of cases, guardianships of a minor comprised 1.5 percent, and all other cases accounted for the remaining 16.4 percent.

Of the 99,182 cases, 67.0 percent were new cases or contests filed, 0.9 percent were ancillary cases,<sup>32</sup> and 32.1 percent were other applications, petitions, or motions filed within already existing cases or after original judgment to obtain compliance with statutory requirements.

# More than 66,000 probate and guardianship hearings

Courts reported conducting more than 66,000 probate and guardianship hearings during the year.

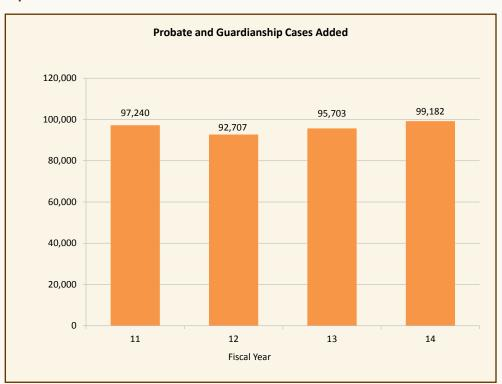


Figure 87 - Probate and Guardianship Cases Added

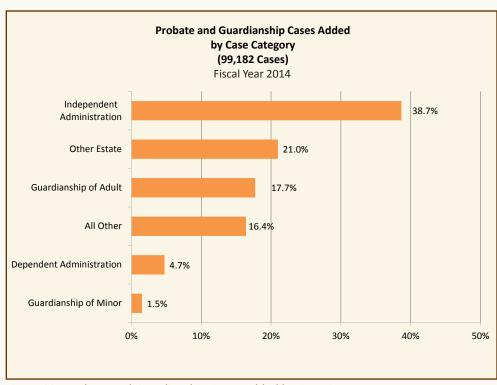


Figure 88 - Probate and Guardianship Cases Added by Case Category

<sup>32</sup> Ancillary cases involve contested matters that bear no direct relationship to the administration of the estate and that would have the possibility of becoming an independently-tried lawsuit (e.g., fiduciary breaches, debt/claims cases, personal injury, etc.).

Independent Administrations—the administration of an estate without judicial supervision—accounted for approximately 60 percent of decedents' estate cases filed during 2014. Dependent administrations—cases in which nearly every action taken in the case must be reviewed and approved by the court—comprised only 7.4 percent of decedents' estate cases.

In 2014, more than 25,500 inventories were reported filed in estate cases, and nearly 2,000 annual or final accounts were reported filed in dependent administration cases.

Guardianship of an adult accounted for 92.1% of guardianship cases filed

**Guardianship** Cases — The vast majority (92.1 percent) of guardianship cases filed in 2014 were for guardianship of an adult.

Most (92.6 percent) of applications for a guardianship were granted, while 7.4 percent were dismissed or denied. Another 2,432 guardianships were reported closed during the year. As of August 31, 2014, there were 50,414 guardianships reported active.<sup>33</sup>

In 2014, more than 1,400 inventories, nearly 23,800 guardianship of person reports, and more than 7,400 annual or final accounts were filed in guardianship cases.

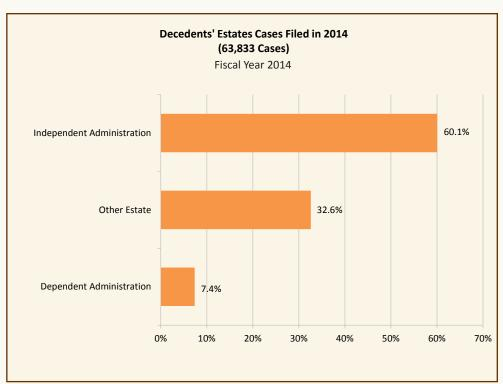


Figure 89 - Decedents' Estates Cases Filed



<sup>33</sup> The number of guardianships reported active is inflated due to cases not being closed though the ward is deceased, is no longer a minor and under a guardianship, etc.

### **County-Level Courts**

### Probate and Mental Health Activity from September 1, 2013 to August 31, 2014

#### 99.6 Percent Reporting Rate 3,036 Reports Received Out of a Possible 3,036

	PRO	BATE AND GUARD	IANSHIP CASES				
		Decedents' Estates		Guardia	nships		
Cases on Docket:	Independent Administration	Dependent Administration	All Other Estate Proceedings	Minor	Adult	All Other Cases	Total Cases
New Cases, Applications or Contests Filed	33,991	2,396	18,835	883	4,912	5,470	66,487
Other Cases Added:							
Ancillary Cases	423	171	135	3	79	56	867
All Other Matters	3,926	2,130	1,826	612	12,581	10,753	31,828
Inventories Filed	22,922	1,228		141	1,280		25,571
Guardianship of Person Reports Filed				843	22,945		23,788
Annual or Final Accounts Filed		1,929		1,298	6,117		9,344
Additional Information:							
Guardiansh	ips: Total						Total
Dismissed or Den	ied	347			Sec. 683 Ir	nvestigations	4,552
Gran	ted	4,370			Ch. 4	48 Removals	122
Clos	sed	2,432			Н	earings Held	66,483
Act	ive	50,414	Cases in Which Plaintiff/Petitioner Represented Self				

## **Applications for Involuntary Mental Health Services**

The number of new applications for involuntary temporary mental health services filed in 2014 decreased 0.3 percent from the previous year to 42,945 cases. Of the 13,411 cases that reached a final hearing, proposed patients were released in 30.5 percent of cases, committed to inpatient treatment in 66.9 percent of cases, and committed to outpatient treatment in 2.6 percent of cases.

In 2014, 4,525 applications were filed for an order authorizing, reauthorizing, or modifying the administration of psychoactive medication; this was a decrease of 2.3 percent filed during the previous year. Of the 3,269 applications disposed at a hearing, 96.4 percent of applications were granted and 3.6 percent were denied.

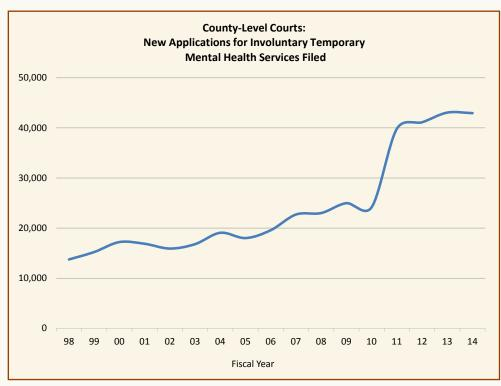


Figure 90 - County-Level Courts New Applications for Involuntary Temporary Mental Health Services Filed

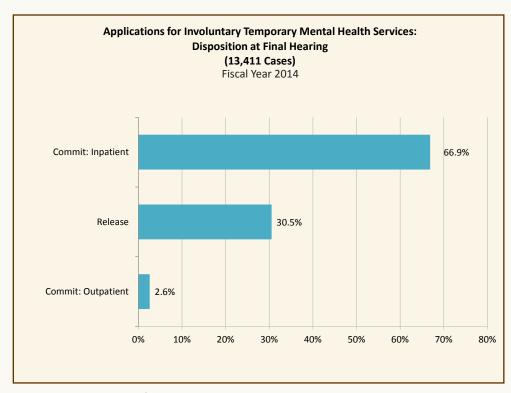


Figure 91 - Applications for Involuntary Temporary Mental Health Services Disposition at Final Hearing

### **County-Level Courts**

## Probate and Mental Health Activity from September 1, 2013 to August 31, 2014

## 99.6 Percent Reporting Rate 3,036 Reports Received Out of a Possible 3,036

		MENTAL HEA	LTH CASES			
			Modif	ication		Order to
	Temporary Mental Health Services	Extended Mental Health Services	Inpatient to Outpatient	Outpatient to Inpatient		Authorize Psychoactive Medications
Intake					New Applications Filed	4,525
New Applications Filed	42,945	499	111	93	Dismissal Prior to Hearing	484
Orders for Protective Custody Signed	39,548				Hearings Held	2,983
					Disposition at Hearing	
Hearings					Denied	119
Probable Cause Hearings Held	28,401				Granted	3,150
Release/Dismissal Prior to Final Hearing	24,930	21	10	5		
Final Commitment Hearings Held	9,920	334	97	34		
Other Information						
Disposition at Final Hearing  Denied (Release)	4,094	30	1	0		
Granted (Commit)	4,024	30	•	v		
Inpatient	8,970	269	5			
Outpatient	347	33		20		

## **Justice Courts**

## 2.5 million cases filed

Cases Filed — More than 2.5 million cases were filed in the state's justice courts in 2014, a decrease of 7.1 percent from the number of cases filed the previous year. A very slight part of the decline was due to one populous county — Cameron — not submitting reports for the year.

## Top case category: Traffic 66.9%

Criminal cases accounted for 85 percent of all cases filed. However, criminal cases generally declined over the last decade as a percentage of the justice courts' caseload. In 2014, cases involving violations of state traffic laws not related to parking accounted for 66.9 percent of total cases added during the year. The next largest share of cases involved non-traffic misdemeanors (16.8 percent), a majority of which involved violations of statutes other than the Penal Code.

The number of Penal Code cases dropped 32.7 percent from the number filed in the previous year and the number of other state law non-traffic misdemeanors fell by 8.6 percent, while traffic cases declined by only 3.5 percent.

In 2014, the number of landlord/ tenant cases filed decreased by 3.3 percent from the previous year and accounted for 8.9 percent of all cases filed in the justice courts. Debt claims accounted for 3.5 percent, and small claims suits (and other miscellaneous matters classified under that category for reporting purposes) accounted for 2.6 percent, of total filings.

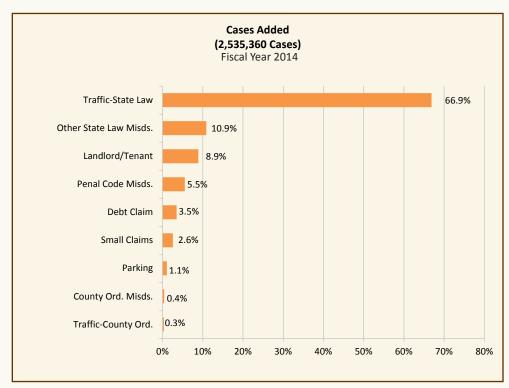


Figure 92 - Cases Added

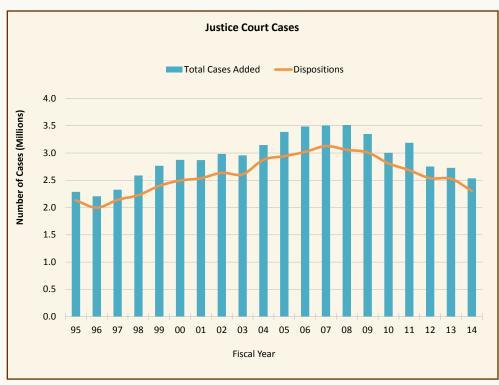


Figure 93 - Justice Court Cases

Clearance Rates — Justice courts disposed of more than 2.3 million cases in 2014, a decrease of 8.8 percent from the number disposed of the previous year. The overall clearance rate was 90.9 percent, compared to 92.7 percent in 2013. The criminal clearance rate was 89.6 percent, and the civil clearance rate was 98.4 percent.

Manner of Disposition — In 2014, justice courts disposed of more than 1.5 million traffic and parking cases, 42.4 percent of which were disposed of by an uncontested disposition prior to court appearance or trial (payment of a fine without a plea being entered or the submission of a guilty or no contest plea). Approximately 17 percent of cases were dismissed by a prosecutor, 9.7 percent were disposed of by a guilty or no contest plea submitted in court, 9.1 percent were dismissed due to completion of a driver's safety course, 7.1 percent were dismissed after completion of deferred disposition. Approximately 2 percent were disposed of by bench trial, and 0.03 percent of cases were disposed of by jury trial.

**Justice** disposed of courts more than 390,000 non-traffic misdemeanor cases (i.e., Penal Code, other state law, and county ordinance cases). Approximately 39 percent of these cases were uncontested and disposed of prior to a court appearance or trial, while another 26 percent were dismissed by a prosecutor. Approximately 3 percent were disposed of by bench trial, and 0.03 percent of cases were disposed of by jury trial.

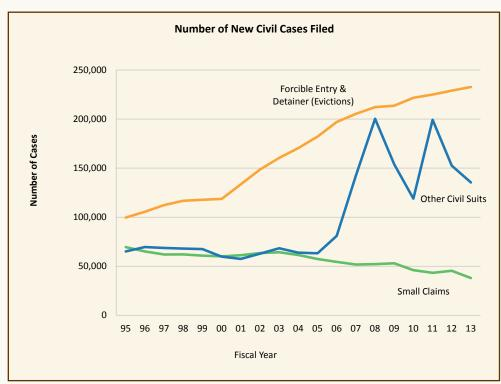


Figure 94 - Number of New Civil Cases Filed

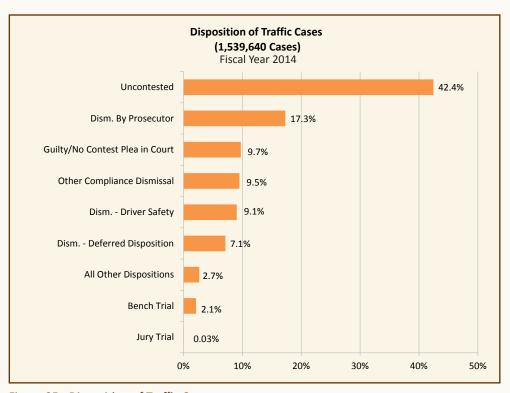


Figure 95 - Disposition of Traffic Cases

Overall, guilty findings were made in 93.0 percent of the 46,147 cases that went to bench trial. In contrast, guilty verdicts accounted for 80.2 percent of the 591 cases that went to jury trial.

Failure to attend cases dropped 16% from the previous year and was the lowest number reported since data collection began in 2004

Approximately 29 percent of the nearly 373,000 civil cases closed in 2014 were disposed of by default judgment, 25.7 percent were disposed of by bench trial or hearing by a judge, and 24.5 percent were non-suited or dismissed by the plaintiff. Only 0.2 percent of cases were resolved by jury trial.

Juvenile Activity - In 2014. cases involving failure to attend school accounted for the largest share (62.4 percent) of juvenile cases reported filed in the justice courts; however, the number of cases reported (57,829 cases) was approximately 16 percent lower than the number reported the year before and was the lowest number reported since data began to be collected in 2004. Filings in all case categories involving juveniles or minors declined from the previous year, with the exception of violations of local daytime curfew ordinances. The most significant declines were in cases involving the Education Code (other than failure to attend school) (down 80.2 percent), "all other non-traffic, fine-only" cases (69.1 percent), tobacco (53.2) percent), and drug paraphernalia (43.6 percent).

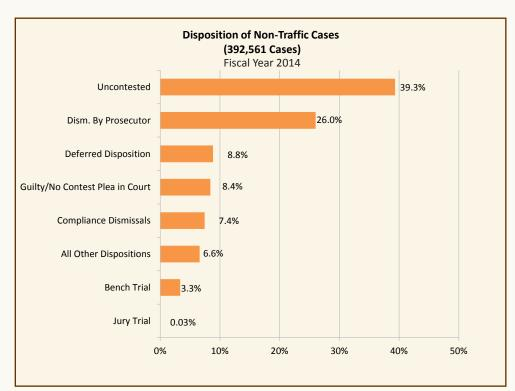


Figure 96 - Disposition of Non-Traffic Cases

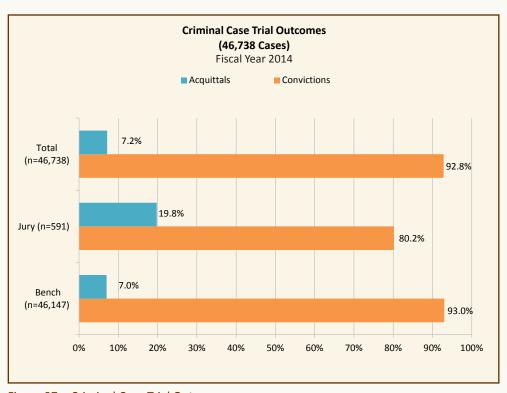


Figure 97 - Criminal Case Trial Outcomes

Magistrate activity involving juveniles or minors also declined. Juvenile detention hearings fell by 28.4 percent, and warnings administered to juveniles declined by 7.4 percent.

Magistrate Activity — In 2014, justice courts issued more than a half million arrest warrants, more than 318,000 magistrate warnings to adults, and more than 7,700 magistrate orders for emergency protection. Justices of the peace also held more than 9,500 emergency mental health hearings.

Collected approximately \$318 million in court costs, fees, and fines

Court Collections — In 2014, courts collected approximately \$318 million in court costs, fees, and fines, a decrease of 2.6 percent from the previous year. The amount collected in 2014 was nearly identical to the amount collected in 2005, or 18.9 percent lower when adjusted for inflation. Since 1995, collections increased 133.4 percent, or 48.5 percent when adjusted for inflation.<sup>34</sup>

Average amount collected per criminal case disposition was \$203

Excluding cases dismissed prior to or at trial, the amount collected per criminal case disposition averaged \$203.

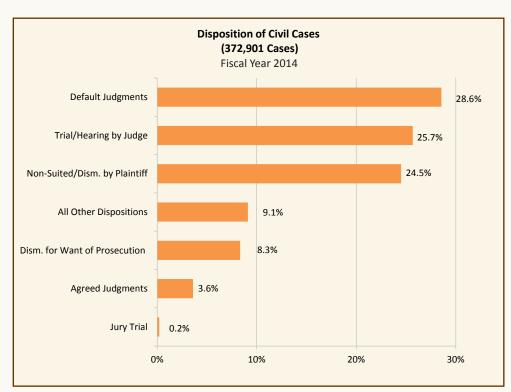


Figure 98 - Disposition of Civil Cases

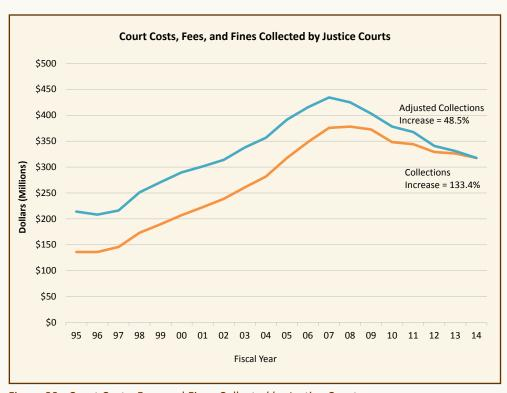


Figure 99 - Court Costs, Fees and Fines Collected by Justice Courts

## **Justice Courts Activity Detail**

## September 1, 2013 to August 31, 2014

## 93.3 Percent Reporting Rate

your referre reporting raite
9,150 Reports Received Out of a Possible 9,809

	C	CRIMINAL CA	ASES				
	Tra	iffic Misdemean	ors		Non-Traffic M	Iisdemeanors	
	Non-Parking	Parking	County Ordinance	Penal Code	Other State Law	County Ordinance	Total
Cases Pending 9/1/2013:							
Active Cases	2,220,779	52,057	16,269	425,312	678,948	16,683	3,410,048
Inactive Cases	941,885	8,925	16,222	251,290	247,852	4,171	1,470,345
Docket Adjustments	138,562	11,627	(434)	(15,591)	99,352	1,306	234,822
Cases Added:							
New Cases Filed	1,690,777	26,547	8,011	139,089	274,238	10,317	2,148,979
Cases Reactivated	218,088	3,212	1,204	44,119	42,283	956	309,862
All Other Cases Added	4,914	168	11	1,001	1,299	3	7,396
Total Cases On Docket	4,273,120	93,611	25,061	593,930	1,096,120	29,265	6,111,107
Dispositions:							
Dispositions Prior to Court Appearance or Trial:							
Uncontested Dispositions	637,823	10,949	4,774	60,832	90,044	3,499	807,921
Dismissed by Prosecution	98,589	1,523	798	17,219	34,698	3,792	156,619
Total Dispositions Prior to Court Appearance or Trial	736,412	12,472	5,572	78,051	124,742	7,291	964,540
Dispositions at Court Appearance or Trial: Convictions:							
Guilty Plea or Nolo Contendere	148,160	1,629	94	10,513	21,431	995	182,822
By the Court	30,042	429	455	5,518	6,170	301	42,915
By the Jury	366	13	2	40	50	3	474
Acquittals:							
By the Court	1,929	176	12	306	699	110	3,232
By the Jury	80	3	0	21	13	0	117
Dismissed by Prosecution	162,287	3,088	65	12,496	32,702	1,273	211,911
Total Dispositions at Court Appearance or Trial	342,864	5,338	628	28,894	61,065	2,682	441,471
Compliance Dismissals:							
After Driver Safety Course	139,346						139,346
After Deferred Disposition	107,839	1,168	606	8,557	25,580	567	144,317
After Teen Court	587	2	0	87	128	10	814
After Tobacco Awareness Course					122		122
After Treatment for Chemical Dependency				20	98		118
After Proof of Financial Responsibility	48,525						48,525
All Other Transportation Code Dismissals	94,847	2,244	84	10,209	18,092	434	125,910
Total Compliance Dismissals	391,144	3,414	690	18,873	44,020	1,011	459,152
All Other Dispositions	38,501	2,438	167	9,846	15,375	711	67,038
Total Cases Disposed	1,508,921	23,662	7,057	135,664	245,202	11,695	1,932,201
Cases Placed on Inactive Status	303,605	5,078	2,426	57,879	59,526	1,288	429,802
Cases Pending 8/31/2014:							
Active Cases	2,282,473	48,764	12,462	369,028	732,602	13,302	3,458,631
Inactive Cases	994,923	9,975	11,041	222,809	273,914	4,369	1,517,031
Show Cause Hearings Held	76,915	413	48	7,689	27,656	416	113,137
Cases Appealed:							
After Trial	1,930	1	2	112	258	5	2,308
Without Trial	17,584	22	67	295	772	3	18,743

## Justice Courts Activity Detail September 1, 2013 to August 31, 2014

## 93.3 Percent Reporting Rate 9,150 Reports Received Out of a Possible 9,809

	CIVIL CASES			
	Debt Claim	Landlord/Tenant	Small Claims	Total
Cases Pending 9/1/2013:				
Active Cases	42,789	91,508	268,810	403,10
Inactive Cases	8,175	7,630	6,724	22,52
Docket Adjustments	(493)	(582)	3,422	2,34
Cases Added:				
New Cases Filed	88,281	225,080	62,830	376,19
Cases Reactivated	369	460	845	1,6
All Other Cases Added	423	78	2,293	2,79
Total Cases on Docket	132,128	316,366	337,485	785,9
Dispositions:				
Default Judgments	15,379	69,737	21,379	106,49
Agreed Judgments	6,702	1,755	4,946	13,40
Trial/Hearing by Judge/Hearing Officer	6,168	66,126	23,481	95,7
Trial by Jury	99	232	444	7
Cases Dismissed for Want of Prosecution	3,023	16,797	11,241	31,00
Cases Non-Suited or Dismissed by Plaintiff	16,874	49,445	25,091	91,4
All Other Dispositions	5,321	14,008	14,653	33,98
Total Cases Disposed	53,566	218,100	101,235	372,90
Cases Placed on Inactive Status	2,863	4,315	3,537	10,7
C Day 1: 9/21/2014.				
Cases Pending 8/31/2014: Active Cases	70,497	89,005	221,877	381,3
Inactive Cases	9,071	8,538	5,373	22,98
	,	-,	,	,
Cases Appealed:	546	4.404	704	5.00
After Trial	546	4,494	784	5,82
Without Trial	305	530	185	1,02
	JUVENILE/MINOR AC	CTIVITY		
			_	Total
Transportation Code Cases Filed				16,26
Non-Driving Alcoholic Beverage Code Cases Filed				7,92
Driving Under the Influence of Alcohol Cases Filed				94
Drug Paraphernalia Cases Filed				1,37 87
Tobacco Cases Filed				57,82
Failure to Attend School Cases Filed				1,17
Education Code (Except Failure to Attend) Cases Filed Violation of Local Daytime Curfew Ordinance Cases Filed				24
All Other Non-Traffic Fine-Only Cases Filed				6,04
Fransfer to Juvenile Court:				0,04
Mandatory Transfer				55
Discretionary Transfer				70
Accused of Contempt and Referred to Juvenile Court (Delino				30
Held in Contempt by Criminal Court (Fined or Denied Drivin	•			2,86
Juvenile Statement Magistrate Warning:	<i></i>			,
Warnings Administered				2,15
Statements Certified				2,47
Detention Hearings Held				524
Orders for Non-Secure Custody Issued				4
Parent Contributing to Nonattendance Cases Filed				63,68

## **Justice Courts Activity Detail**

September 1, 2013 to August 31, 2014

93.3 Percent Reporting Rate 9,150 Reports Received Out of a Possible 9,809

ADDITIONAL ACTIVITY		
	Number Given	Number Requests for Counsel
Magistrate Warnings:		
Class C Misdemeanors	61,253	
Class A and B Misdemeanors	149,519	38,489
Felonies	107,402	36,513
	_	Total
Arrest Warrants Issued:  Class C Misdemeanors		443,348
Class A and B Misdemeanors.		28,526
Felonies.		31,748
Capiases Pro Fine Issued.		73,205
Search Warrants Issued		2,381
Warrants for Fire, Health and Code Inspections Filed		2,381
Examining Trials Conducted		836
Emergency Mental Health Hearings Held		9.545
Magistrate's Orders for Emergency Protection Issued.		7,734
Magistrate's Orders for Ignition Interlock Device Issued		4,189
All Other Magistrate's Orders Issued Requiring Conditions for Release on Bond		17,882
Driver's License Denial, Revocation or Suspension Hearings Held		17,744
Handgun License Denial, Revocation of Suspension Hearings Held		202
Disposition of Stolen Property Hearings Held		
		2,180
Peace Bond Hearings Held		18,064
Inquests Conducted		18,064
Cases in Which Fine and Court Costs Satisfied by Community Service:  Partial Satisfaction		5,648
Full Satisfaction		12,662
Cases in Which Fine and Court Costs Satisfied by Jail Credit		129,619
Cases in Which Fine and Court Costs Waived for Indigency		5,029
Amount of Fines and Court Costs Waived for Indigency		\$1,292,881
Fines, Court Costs and Other Amounts Collected:		Ψ1,272,001
Kept by County		\$195,008,716
Remitted to State		\$101,048,211
Total		\$317,694,520

## **Municipal Courts**

## 6.4 million new cases filed

Cases Filed — Approximately 6.4 million new cases were reported filed in the state's municipal courts in 2014, a decrease of 2.4 percent from the more than 6.6 million new cases filed the previous year.

Cases involving violations of state traffic laws not related to parking accounted for 69.7 percent of total cases added during the year. Civil and administrative cases accounted for the next largest share of cases; this category includes, among other things, civil parking, red light camera, and abandoned motor vehicle citations.

Traffic cases declined over each of the last six years and fell by 3.1 percent from 2013. Non-traffic misdemeanors also declined over five of the last six years and fell by 8.6 percent from the previous year. Civil and administrative cases, however, increased by 13.4 percent from 2013.

Clearance Rates — Municipal courts disposed of almost 5.6 million criminal cases in 2014, for a clearance rate of 97.2 percent. The courts also disposed of more than 625,000 civil and administrative cases, for a clearance rate of 84.2 percent. Since the clearance rates were less than 100 percent, the courts' pending caseloads grew 1.3 percent to more than 14.8 million cases.

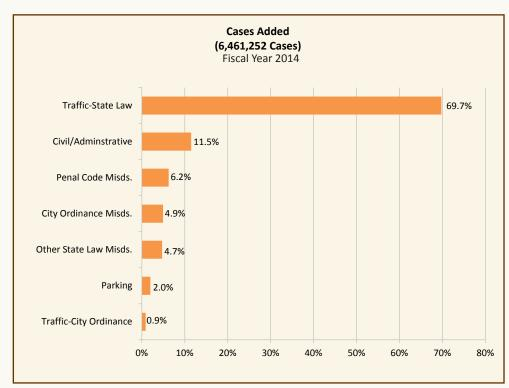


Figure 100 - Cases Added

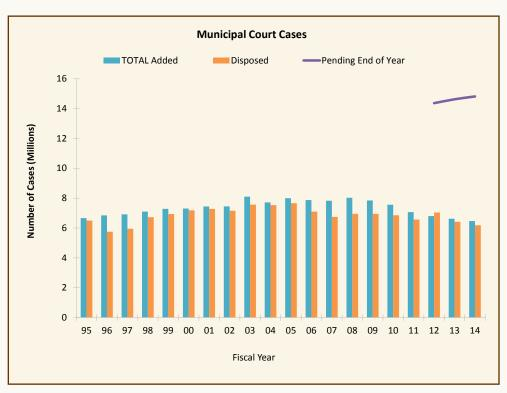


Figure 101 - Municipal Court Cases

## 4.6 million traffic and parking cases disposed

Manner of Disposition — In 2014, the courts disposed of approximately 4.6 million traffic and parking cases. The largest share of these cases, 32.0 percent, was disposed of by an uncontested disposition prior to court appearance or trial (payment of a fine or the submission of a guilty or no contest plea), and another 12.5 percent were disposed of by a guilty or no contest plea in court. Only 3.8 percent of cases were disposed of by bench trial and 0.1 percent by jury trial.

Municipal courts disposed of almost 968,000 non-traffic cases (i.e., Penal Code, other state law, and city ordinance cases). Approximately 34 percent of these cases were uncontested and disposed of prior to a court appearance or trial and another 17.8 percent were disposed of by a guilty or no contest plea in court. Nearly one-quarter of cases were dismissed by the prosecutor or judge. Only 3.6 percent of cases were disposed of by bench trial and 0.1 percent by jury trial.

Overall, guilty verdicts were made in 81.4 percent of the 210,042 cases that went to bench trial. In contrast, guilty verdicts accounted for 76.1 percent of the 4,688 cases that went to jury trial.

Municipal courts also disposed of 625,434 civil/administrative cases. The largest share of these cases, 65.9 percent, was uncontested civil fines and penalties. Approximately 21 percent were default judgments, and 9.8 percent were disposed of after a trial or other hearing by a judge or hearing officer.

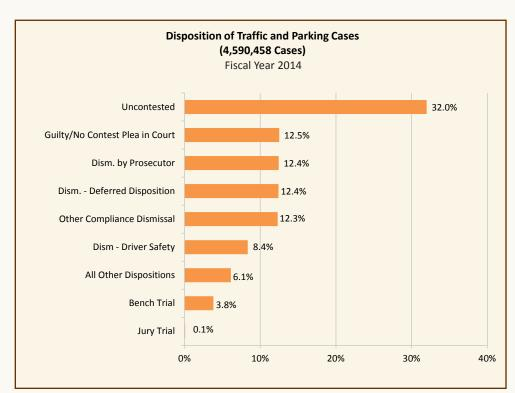


Figure 102 - Disposition of Traffic and Parking Cases

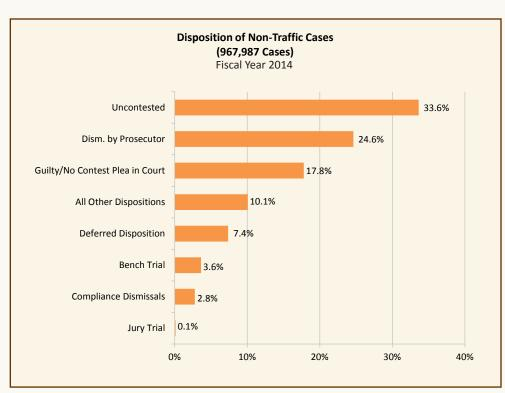


Figure 103 - Disposition of Non-Traffic Cases

Appeals — The rate of appeals has remained steady since 2005 (between 0.3 and 0.5 percent of cases involving a guilty or uncontested disposition). In 2014, two-thirds of appeals in traffic cases and 60 percent of appeals in non-traffic cases involved cases in which no trial had been held.

## Education Code violations down 88%

Juvenile Case Activity — Filings in all case categories involving juveniles or minors declined from the previous year. Total filings fell each year since 2008 and reached an all-time low in 2014 (for the 16 years for which data was collected). The most significant declines were in cases involving the Education Code (other than failure to attend school) (down 88.0 percent), "all other non-traffic, fine-only" cases (51.2 percent), drug paraphernalia (42.8 percent), and tobacco (39.1 percent). The significant decline was likely due to legislative changes that took effect in September 2013 to reduce court referrals for disciplinary issues on school campuses.

Transportation Code (traffic) cases remained relatively unchanged from the previous year but accounted for a much larger share (39.1 percent) of the total juvenile and minor cases than in the past due to the steep declines in other case categories.

Magistrate activity involving juveniles or minors also declined; warnings administered to juveniles fell by 23.1 percent.

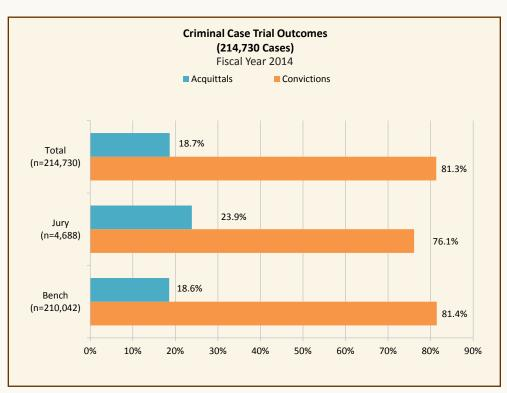


Figure 104 - Criminal Case Trial Outcomes



freeimages.com

Magistrate Activity — In 2014, municipal courts issued 14,600 search warrants, 1.8 million arrest warrants, 9,615 magistrate orders for emergency protection, and more than 509,000 magistrate warnings to adults.

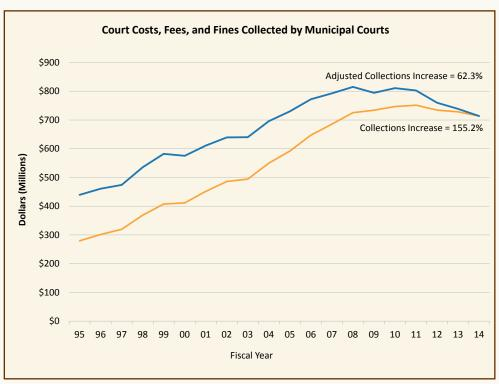


Figure 105 - Court Costs, Fees, and Fines Collected by Municipal Courts



## **Municipal Courts Activity Detail**

September 1, 2013 to August 31, 2014

## 95.0 Percent Reporting Rate 10,544 Reports Received Out of a Possible 11,100

		CRIMINAL CA	ASES				
	Tra	affic Misdemean	ors		Non-Traffic M	Iisdemeanors	
	Non-Parking	Parking	City Ordinance	Penal Code	Other State Law	City Ordinance	Total
Cases Pending 9/1/2013:	Non-r ar King	rarking	Orumance	Coue	State Law	Orumance	Totai
Active Cases	4,631,849	234,114	84,297	509,648	737,526	583,898	6,781,332
Inactive Cases	4,585,865	106,137	109,783	1,059,780	502,868	347,171	6,711,60
Docket Adjustments	(140,911)	14,131	(1,782)	241,954	(270,990)	(17,070)	(174,668
•	( ','	, -	( ), - )	, .	( , ,	( ,,,,,,	( , , , , , ,
Cases Added:	4 405 272	127.069	56 126	205 977	200 546	217.072	5,692,27
New Cases Filed	4,495,272	127,068	56,436	395,877	300,546	317,072	
Cases Reactivated	1,458,935	22,837	9,707	272,878	153,234	163,704	2,081,29
All Other Cases Added	11,402	863	259	6,888	5,006	1,980	26,39
Total Cases on Docket	10,456,547	399,013	148,917	1,427,245	925,322	1,049,584	14,406,62
Dispositions: Dispositions Prior to Court Appearance or Trial: Uncontested Dispositions	1,391,385	56,901	20,079	133,501	115,925	76,064	1,793,85
Dismissed by Prosecution	217,309	19,822	18,234	36,172	28,656	39,462	359,65
Total Dispositions Prior to Court Appearance or Trial	1,608,694	76,723	38,313	169,673	144,581	115,526	2,153,51
Dispositions at Court Appearance or Trial: Convictions:							
Guilty Plea or Nolo Contendere	564,309	5,198	4,564	83,492	41,537	47,169	746,26
By the Court	135,055	1,963	3,189	10,590	10,574	9,701	171,0
By the Jury	2,633	37	50	293	134	421	3,50
Acquittals:							
By the Court	33,528	126	1,075	1,692	1,024	1,525	38,97
By the Jury	819	14	9	104	46	128	1,12
Dismissed by Prosecution	311,014	3,247	1,396	68,756	11,834	53,481	449,72
Total Dispositions at Court Appearance or Trial	1,047,358	10,585	10,283	164,927	65,149	112,425	1,410,72
Compliance Dismissals:							
After Driver Safety Course	383,308						383,30
After Deferred Disposition	553,279	3,420	13,150	27,268	23,879	20,156	641,1:
After Teen Court	3,365	17	135	1,352	578	321	5,70
After Tobacco Awareness Course					555		5.
After Treatment for Chemical Dependency				1,178	1,539		2,7
After Proof of Financial Responsibility	163,384						163,3
All Other Transportation Code Dismissals	392,018	2,924	2,823	2,098	8,290	10,868	419,0
Total Compliance Dismissals	1,495,354	6,361	16,108	31,896	34,841	31,345	1,615,90
All Other Dispositions	261,842	17,670	1,167	56,832	20,060	20,732	378,30
Total Cases Disposed	4,413,248	111,339	65,871	423,328	264,631	280,028	5,558,44
Cases Placed on Inactive Status	1,654,577	24,421	12,111	279,755	182,416	213,476	2,366,75
Cases Pending 8/31/2014:							
Active Cases	4,292,341	263,587	71,375	698,739	484,124	547,023	6,357,18
Inactive Cases	4,848,867	107,110	111,663	1,090,465	518,391	404,601	7,081,09
Show Cause Hearings Held	256,524	1,528	3,058	17,216	29,447	9,296	317,06
Cases Appealed:							
After Trial	2,728	32	18	274	303	193	3,54
Without Trial	5,471	45	19	491	499	170	6,69

## **Municipal Courts Activity Detail**

September 1, 2013 to August 31, 2014

## 95.0 Percent Reporting Rate 10,544 Reports Received Out of a Possible 11,100

CIVIL/ADMINISTRATIVE CASES	
	Total
Cases Pending 9/1/2013:	714.00
Active Cases	714,00 544,00
Inactive Cases	1,89
Docket Adjustments	1,02
Cases Added:	
New Cases Filed	742,24
Cases Reactivated	8,32
All Other Cases Added	33
Total Cases on Docket	1,466,8
Dispositions:	
Uncontested Civil Fines or Penalties	411,9
Default Judgments	131,9°
Agreed Judgments	8,31
Trial/Hearing by Judge/Hearing Officer	61,1
Trial by Jury	
Dismissed for Want of Prosecution	8,6.
All Other Dispositions	3,3
Total Cases Disposed	625,43
Cases Placed on Inactive Status	37,7
Cases Pending 8/31/2014:	
Active Cases	805,4
Inactive Cases	571,6
Cases Appealed:	
After Trial	
Without Trial	
JUVENILE/MINOR ACTIVITY	
	Total
Transportation Code Cases Filed.	45,2
Non-Driving Alcoholic Beverage Code Cases Filed	21,1
Driving Under the Influence of Alcohol Cases Filed	
Duya Paranhamalia Casas Filad	3,9
Drug Farapheniana Cases Fried	
Drug Paraphernalia Cases Filed	
Tobacco Cases Filed	3,0
Tobacco Cases Filed	3,0
Tobacco Cases Filed	3,0 12,0 6
Tobacco Cases Filed.  Failure to Attend School Cases Filed  Education Code (Except Failure to Attend) Cases Filed  Violation of Local Daytime Curfew Ordinance Cases Filed	3,0 12,0 6 5,4
Tobacco Cases Filed.  Failure to Attend School Cases Filed.  Education Code (Except Failure to Attend) Cases Filed.  Violation of Local Daytime Curfew Ordinance Cases Filed.  All Other Non-Traffic Fine-Only Cases Filed.	3,0 12,0 6 5,4
Tobacco Cases Filed.  Failure to Attend School Cases Filed.  Education Code (Except Failure to Attend) Cases Filed.  Violation of Local Daytime Curfew Ordinance Cases Filed.  All Other Non-Traffic Fine-Only Cases Filed.	3,0 12,0 6 5,4 22,6
Tobacco Cases Filed.  Failure to Attend School Cases Filed.  Education Code (Except Failure to Attend) Cases Filed.  Violation of Local Daytime Curfew Ordinance Cases Filed.  All Other Non-Traffic Fine-Only Cases Filed.  Transfer to Juvenile Court:	3,0 12,0 6 5,4 22,6
Tobacco Cases Filed.  Failure to Attend School Cases Filed.  Education Code (Except Failure to Attend) Cases Filed.  Violation of Local Daytime Curfew Ordinance Cases Filed.  All Other Non-Traffic Fine-Only Cases Filed.  Transfer to Juvenile Court:  Mandatory Transfer.  Discretionary Transfer.	3,0 12,0 6 5,4 22,6 4 6 7
Tobacco Cases Filed  Failure to Attend School Cases Filed.  Education Code (Except Failure to Attend) Cases Filed.  Violation of Local Daytime Curfew Ordinance Cases Filed	3,0 12,0 6 5,4 22,6 4 6 7
Tobacco Cases Filed  Failure to Attend School Cases Filed.  Education Code (Except Failure to Attend) Cases Filed.  Violation of Local Daytime Curfew Ordinance Cases Filed	3,0 12,0 6 5,4 22,6 4 6 7 7,1
Tobacco Cases Filed  Failure to Attend School Cases Filed.  Education Code (Except Failure to Attend) Cases Filed.  Violation of Local Daytime Curfew Ordinance Cases Filed	3,0 12,0 6 5,4 22,6 4 6 7,1
Tobacco Cases Filed Failure to Attend School Cases Filed.  Education Code (Except Failure to Attend) Cases Filed.  Violation of Local Daytime Curfew Ordinance Cases Filed	3,0 12,0 6 5,4 22,6 4 6 7,1 8 8
Tobacco Cases Filed Failure to Attend School Cases Filed.  Education Code (Except Failure to Attend) Cases Filed.  Violation of Local Daytime Curfew Ordinance Cases Filed.  All Other Non-Traffic Fine-Only Cases Filed.  Transfer to Juvenile Court:  Mandatory Transfer.  Discretionary Transfer.  Accused of Contempt and Referred to Juvenile Court (Delinquent Conduct).  Held in Contempt by Criminal Court (Fined or Denied Driving Privileges).  Juvenile Statement Magistrate Warning:  Warnings Administered.  Statements Certified.	3,0 12,0 6 5,4 22,6 4 6 7,1 8 8
Failure to Attend School Cases Filed  Education Code (Except Failure to Attend) Cases Filed  Violation of Local Daytime Curfew Ordinance Cases Filed  All Other Non-Traffic Fine-Only Cases Filed  Transfer to Juvenile Court:  Mandatory Transfer  Discretionary Transfer  Accused of Contempt and Referred to Juvenile Court (Delinquent Conduct)  Held in Contempt by Criminal Court (Fined or Denied Driving Privileges)  Juvenile Statement Magistrate Warning:  Warnings Administered	3,0 12,0 6 5,4 22,6 4 6 7 7,1

## **Municipal Courts Activity Detail**

September 1, 2013 to August 31, 2014

## 95.0 Percent Reporting Rate 10,544 Reports Received Out of a Possible 11,100

	Number Given	Number Requests for Counsel
Magistrate Warnings:		
Class C Misdemeanors	294,303	
Class A and B Misdemeanors	142,591	34,352
Felonies	72,834	21,479
	_	Total
Arrest Warrants Issued:	_	
Class C Misdemeanors		1,730,866
Class A and B Misdemeanors		44,672
Felonies		32,300
Capiases Pro Fine Issued		658,618
Search Warrants Issued		14,600
Warrants for Fire, Health and Code Inspections Filed		1,648
Examining Trials Conducted		60
Emergency Mental Health Hearings Held		1,753
Magistrate's Orders for Emergency Protection Issued		9,615
Magistrate's Orders for Ignition Interlock Device Issued		3,024
All Other Magistrate's Orders Issued Requiring Conditions for Release on Bond		2,478
Driver's License Denial, Revocation or Suspension Hearings Held		1,295
Disposition of Stolen Property Hearings Held		1,753
Peace Bond Hearings Held		31
Cases in Which Fine and Court Costs Satisfied by Community Service:		
Partial Satisfaction		8,088
Full Satisfaction		56,880
Cases in Which Fine and Court Costs Satisfied by Jail Credit		564,031
Cases in Which Fine and Court Costs Waived for Indigency		21,426
Amount of Fines and Court Costs Waived for Indigency		\$ 4,786,094
Fines, Court Costs and Other Amounts Collected:		
Kept by City		\$ 474,965,279
Remitted to State		\$ 419,231,228
Total		\$ 713,716,151

## **Court Security Incidents**

Security **Incidents** Article Criminal 102.017(f), Code of Procedure, requires local а administrative judge to submit a written report to OCA regarding any incident involving court security that occurs in or around a building housing a court. A security incident is defined as any adverse event that threatens the security of a person or property, or causes or may cause significant disruption to functions of the court due to a breach in security.

### 132 incidents reported

In 2014, OCA received a total of 132 incident reports, 32 percent of which were submitted by district courts, 10 percent by county-level courts, 4 percent by justice courts, 33 percent by municipal courts, and 22 percent by courthouses serving multiple court types.

Thirty-six percent of all reported incidents were not related to a particular case. Nearly one-quarter (23 percent) of all reported incidents were related to criminal cases involving Class B misdemeanors or higher-level offenses, and another 23 percent of incidents involved Class C misdemeanor offenses.

Of the 152 behaviors reported, 32 percent involved disorderly behavior. The next most common behaviors reported were attempts to take a weapon into a courthouse (25 percent) and physical assault (13 percent).

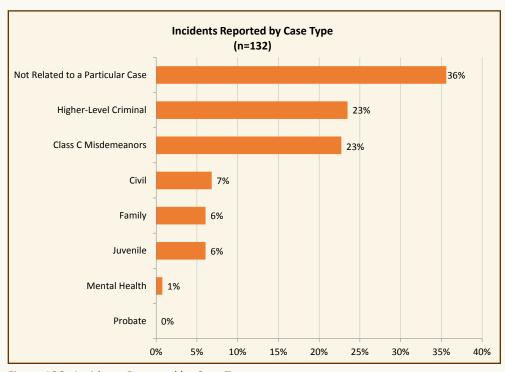


Figure 106 - Incidents Reported by Case Type

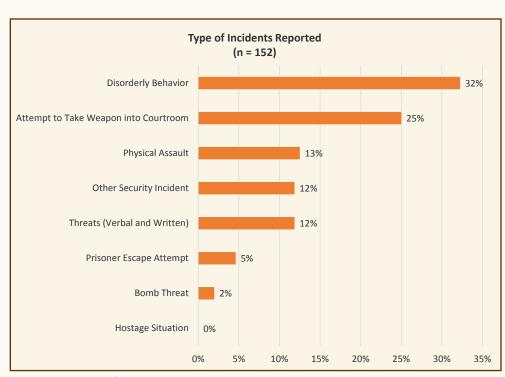


Figure 107 - Type of Incidents Reported

## No injuries reported in 89% of 118 incidents

In 89 percent of 118 incidents, no injuries were reported. Of the 14 reported incidents that resulted in injury, more than 70 percent were related to cases involving Class B misdemeanor or higher-level offenses.

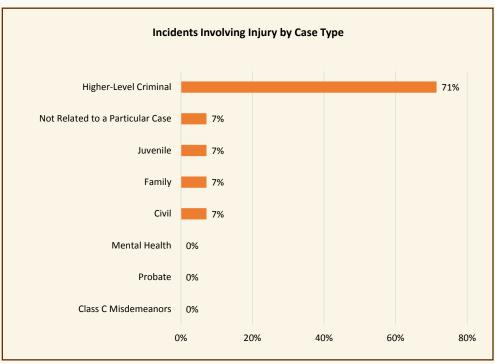


Figure 108 - Incidents Involving Injury by Case Type

#### The following are examples of incidents that occurred in the trial courts during 2014:

**District Courts** - At a detention hearing a judge ordered a juvenile to be detained at another county's juvenile detention center. The juvenile became agitated, vocal and demanded to be held at the local county jail, stating that he would hurt the other juveniles at the detention center if he wasn't sent to jail. The judge told a deputy to advise the detention center staff of the juvenile's threats and dismissed the juvenile from court. As bailiffs escorted the juvenile to a holding cell, he threatened and became combative with the bailiffs and made threats against the judge. Once alone in the holding cell, the juvenile began hitting his head on the walls and kicking the cage gate until transport arrived. After a struggle to restrain and remove the juvenile, he was escorted back to the detention center.

**County-Level Courts** - A criminal defendant assaulted a mental health counselor in open court as he was being evaluated by the counselor.

**Municipal Courts** - A defendant refused multiple times to state his name before a judge. He then stated that he was a sovereign citizen with special rights and that the court had no jurisdiction or laws over him. He turned on his cell phone and began to video record the judge. The judge instructed the bailiff to tell the defendant to turn off his cell phone and leave the courtroom, but the defendant refused. The judge found the defendant in contempt of court, and he was escorted out of the courtroom.

For more information on court security incidents, visit <a href="http://www.txcourts.gov/statistics/court-security-incident-reports.">http://www.txcourts.gov/statistics/court-security-incident-reports.</a> aspx.

## Explanation of Trial Court Case Activity Categories



## Case Status and Clearance Rate Definitions

### **All Trial Courts**

#### **CASE STATUS**

For more specific information about the case status categories listed below, as well as definitions of the various disposition types, refer to the reporting instructions posted at http://www.txcourts.gov/reporting-to-oca/judicial-council-trial-court-activity-reports/district-county-court-reports.aspx.

Cases Pending Beginning of Month-Active: The number of cases that were awaiting disposition at the beginning of the reporting period.

Cases Pending Beginning of Month-Inactive: The number of cases that had been classified as inactive at the beginning of the reporting period.

New Cases Filed: The number of cases that were filed with the court for the first time during the reporting period.

Reactivated: The number of cases that had previously been placed on inactive status, but were restored to the court's control during the reporting period. Further court proceedings in these cases could be resumed during the reporting period and proceed toward disposition. The rules for reactivating a case are the reverse of those for placing a case on inactive status, (e.g., the lifting of a stay, arrest of a defendant with an outstanding warrant, etc.).

All Other Cases Added (Reopened): The number of cases in which a judgment had previously been entered but which were restored to the court's pending caseload during the reporting period. These cases come back to the court due to the filing of a request to modify or enforce that existing judgment and a hearing before a judicial officer is requested to review the status of the case or initiate further proceedings in the case.

Total Cases on Docket: The sum of the number of new cases filed, cases appealed from lower courts, reactivated and reopened cases.

**Total Dispositions:** The number of cases for which an original entry of judgment has been entered during the reporting period. For cases involving multiple parties/issues, the disposition is not to be reported until all parties/issues have been resolved.

Placed on Inactive Status: The number of cases whose status was administratively changed to inactive during the reporting period due to events beyond the court's control. These cases were removed from court control, and the court could take no further action until an event restored the case to the court's active pending caseload. Examples include cases in which a warrant of arrest was issued, a stay was issued while a defendant undergoes temporary or extended inpatient mental health treatment, or a stay was issued due to bankruptcy.

Cases Pending End of Month-Active: The number of cases that were awaiting disposition at the end of the reporting period.

Cases Pending End of Month-Inactive: The number of cases that had been classified as inactive at the end of the reporting period.

**Set for Review:** The number of cases that, following an initial entry of judgment, were awaiting regularly scheduled reviews involving a hearing before a judicial officer.

#### **CLEARANCE RATE**

Clearance Rate: The number of cases disposed or placed on inactive status divided by the number of cases added to the docket (including reactivated cases). The clearance rate is a measure of how effectively a court is disposing the cases added to its docket.

A clearance rate of 100 percent indicates that the court disposed of the same number of cases during the year as were added to the docket during the year, resulting in no changes to the court's case backlog.

#### Formula:

Number of cases disposed + number of cases placed on inactive status

divided by

number of new cases filed + number of cases reactivated + cases appealed from lower courts + all other cases added

### **DISTRICT COURTS**

#### **CRIMINAL DOCKET**

A criminal case is counted as one defendant per indictment or information. For example, if an indictment names more than one defendant, there is more than one case; three defendants named in one indictment equals three cases. If the same defendant is charged in more than one indictment, even if for the same criminal episode, there is more than one case; the same person named in four indictments equals four cases. Finally, if an indictment contains more than one count (Art. 21.24, Code of Criminal Procedure), only one case per person named in the indictment is reported. The case is reported under the classification for the most serious offense alleged.

The case type categories are:

CAPITAL MURDER: An offense under Penal Code Sec. 19.03 (Capital Murder).

MURDER: An offense under Penal Code Sec. 19.02 (Murder).

**OTHER HOMICIDES:** An offense under Penal Code Sec. 19.04 (Manslaughter), 19.05 (Criminally Negligent Homicide), or 49.08 (Intoxication Manslaughter).

ASSAULT OR ATTEMPTED MURDER: A felony offense under Penal Code Sec. 22.01 (Assault), 22.04 (Injury to a Child, Elderly Individual or Disabled Individual), 22.05 (Deadly Conduct), 22.07 (Terroristic Threat), or 22.08 (Aiding Suicide); an offense under Penal Code Sec. 22.015 (Coercing, Soliciting or Inducing Gang Membership), 22.02 (Aggravated Assault), 22.041 (Abandoning or Endangering Child), 22.09 (Tampering with Consumer Product), or 22.11 (Harassment by Persons in Certain Correctional Facilities; Harassment of Public Servant); or an offense of Attempt (as defined in Sec. 15.01) to Commit: Murder (19.02) or Capital Murder (19.03).

**SEXUAL ASSAULT OF AN ADULT**: An offense under Penal Code Sec. 22.011 (Sexual Assault) or 22.021 (Aggravated Sexual Assault) where the victim is an adult (17 years or older).

INDECENCY OR SEXUAL ASSAULT OF A CHILD: An offense under Penal Code Secs. 22.011 (Sexual Assault) or 22.021 (Aggravated Sexual Assault) where the victim is a child (younger than 17 years); an offense under Sec. 21.02 (Continuous Sexual Abuse of Young Child or Children); an offense under Sec. 21.11 (Indecency with a Child); or an offense under Sec. 21.12 (Improper Relationship Between Educator and Student).

**FAMILY VIOLENCE ASSAULT:** A **felony** offense under Penal Code Sec. 22.01(b) (2) against a person whose relationship to the defendant is described by Sec. 71.0021(b), 71.003, or 71.005 of the Family Code.

**AGGRAVATED ROBBERY OR ROBBERY:** An offense under Penal Code Sec. 29.03 (Aggravated Robbery) or 29.02 (Robbery).

**BURGLARY:** A **felony** offense under Penal Code Sec. 30.02 (Burglary) or 30.04 (Burglary of Vehicles).

**THEFT**: A **felony** offense under Ch. 31 of the Penal Code, except when the property involved is a motor vehicle; or a felony offense under Sec. 32.31 (Credit Card Abuse or Debit Card Abuse) or 33A.04 (Theft of Telecommunications Service).

**AUTOMOBILE THEFT:** A **felony** offense under Penal Code Sec. 31.03 (Theft) if the property involved is a motor vehicle, or an offense under Sec. 31.07 (Unauthorized Use of a Vehicle).

**DRUG SALE OR MANUFACTURE:** A **felony** offense under the Texas Controlled Substances Act (Ch. 481, Health and Safety Code), Ch. 482, Health and Safety Code (Simulated Controlled Substances), the Texas Dangerous Drugs Act (Ch. 483, Health and Safety Code), or Ch. 485, Health and Safety Code (Abusable Volatile Chemicals) for the manufacture, delivery, sale, or possession with intent to deliver or sell a drug or controlled substance.

DRUG POSSESSION: A felony offense for possession under the Texas Controlled

Substances Act (Ch. 481, Health and Safety Code) or the Texas Dangerous Drugs Act (Ch. 483, Health and Safety Code), other than possession with intent to deliver or sell.

**FELONY D.W.I.:** A **felony** offense under Penal Code Sec. 49.04 (Driving While Intoxicated), 49.045 (Driving While Intoxicated with Child Passenger), or 49.09 (Enhanced Offenses and Penalties). Also include an offense under Penal Code Sec. 49.07 (Intoxication Assault) when the case involves a motor vehicle.

**OTHER FELONIES:** A **felony** offense not clearly identifiable as belonging in one of the preceding categories, including cases previously categorized as forgery.

ALL MISDEMEANORS: Any offense classified as a misdemeanor.

#### **CIVIL DOCKET**

A civil case, unlike a criminal case, does not depend on the number of persons involved. Instead, each separate suit, normally commenced by the filing of the plaintiff's original petition, defines an individual civil case.

The case type categories are:

**INJURY OR DAMAGE—MOTOR VEHICLE**: All cases for damages associated in any way with a motor vehicle (automobile, truck, motorcycle, etc.), with or without accompanying personal injury. Examples include personal injury, property damage, and wrongful death cases that involve motor vehicles.

**INJURY OR DAMAGE—MEDICAL MALPRACTICE:** Cases that allege misconduct or negligence by a person or entity in the medical profession (doctors, nurses, physician assistants, dentists, etc. and their firms: hospitals, nursing homes, etc.) acting in a professional capacity, thereby causing physical or financial harm.

**INJURY OR DAMAGE—OTHER PROFESSIONAL MALPRACTICE:** Cases that allege misconduct or negligence by a person or entity not in the medical profession (lawyers, accountants, architects, etc. and their firms) acting in a professional capacity, thereby causing physical or financial harm.

**INJURY OR DAMAGE—PRODUCT LIABILITY—ASBESTOS/SILICA:** Cases involving the alleged responsibility of the manufacturer or seller for an injury caused to a person or property by exposure to, or ingestion of, asbestos or silica or an alleged breach of duty to provide suitable instructions to prevent injury.

**INJURY OR DAMAGE—OTHER PRODUCT LIABILITY:** All other cases, not involving asbestos or silica, involving the alleged responsibility of the manufacturer or seller of an article for an injury caused to a person or property by a defect in, or the condition of, the article sold or an alleged breach of duty to provide suitable instructions to prevent injury.

**OTHER INJURY OR DAMAGE:** All other cases not falling into categories above alleging an injury or wrong committed against a person, their reputation, or their property by a party who either did something that he was obligated not to do or failed to do something that he was obligated to do. Examples include damages on premises, "slip-and-fall" cases, construction damages, assault, battery, animal attack, vandalism, slander/libel/defamation, malicious prosecution, and false imprisonment.

**REAL PROPERTY—EMINENT DOMAIN:** Suits by a unit of government or a corporation with the power of eminent domain for the taking of private land for public use; or cases in which a property owner challenges the amount of remuneration offered by the government for the taking of a parcel of land.

**OTHER REAL PROPERTY:** All other cases involving real property. Examples include disputes over the ownership, use, boundaries, or value of real property, including trespass to try title.

**CONTRACT—CONSUMER/COMMERCIAL/DEBT:** Cases involving a buyer of goods or services bringing a suit against the seller for failure either to deliver said goods

or services or to honor a warranty as promised in an expressed or implied contract. Also, cases involving a seller of goods or services bringing a suit against a buyer for failure to pay for said goods or services as promised in an expressed or implied contract (debt collection). Examples include agreements, breach of contract, contracts, fraud, notes, sworn accounts, debts, and assignment of creditors.

**OTHER CONTRACT:** All other cases involving a dispute over an agreement, express or implied, between two parties. Examples include employment cases (including discrimination, retaliation, termination, and other employment cases), landlord/tenant disputes, mortgage foreclosures, homeowners association disputes, etc.

**CIVIL CASES RELATING TO CRIMINAL MATTERS:** All civil cases associated with criminal matters, including bond forfeiture, expunction, nondisclosure, occupational license, seizure and forfeiture, extradition, contempt (in criminal cases only), and writ of habeas corpus (in criminal cases only) cases. Include petitions for relief from a firearms disability related to criminal cases (Sec. 574.088, Health and Safety Code).

**OTHER CIVIL CASES:** All non-tax civil cases not clearly identifiable as belonging in one of the preceding categories. Include occupational license cases in civil and family matters and cases appealing the finding of a lower court, department, or administrative agency (e.g., workers' compensation, business dissolution, liquor license appeal, etc.).

**TAX CASES:** Suits brought by governmental taxing entities against an individual or business for the collection of taxes.

#### FAMILY LAW DOCKET

A family law case is counted and reported when: 1) an original petition is filed (no matter how many parties or children are involved); 2) a show cause motion, motion to modify, or similar motion is filed following entry of original judgment; or 3) some other case is filed.

The case type categories are:

**DIVORCE—CHILDREN:** Suits brought by a party to a marriage to dissolve the marriage pursuant to Ch. 6, Family Code that also include a suit affecting the parent-child relationship due to the existence of children born or adopted of the marriage who are under 18 years of age or who are otherwise entitled to support as provided by Ch. 154, Family Code. Include petitions for annulment and petitions to declare a marriage void.

**DIVORCE—NO CHILDREN:** Suits brought by a party to a marriage to dissolve the marriage pursuant to Ch. 6, Family Code. Include petitions for annulment and petitions to declare a marriage void.

**PARENT-CHILD—NO DIVORCE:** Cases involving issues of custody, support, paternity, visitation (by parents, grandparents or other family members) that do not involve a current or previously decided divorce/marriage dissolution case. Include voluntary legitimation of paternity (Sec. 160.201, Family Code).

**CHILD PROTECTIVE SERVICES:** Cases filed under Ch. 262 of the Family Code on behalf of the Department of Family and Protective Services; a motion in aid of investigation filed under Sec. 261.303 of the Family Code; a motion to participate filed under Sec. 264.203 of the Family Code; or a civil action filed by the Department requesting a determination of an at-risk child under Sec. 264.303 of the Family Code.

**TERMINATION OF PARENTAL RIGHTS:** Cases filed under Ch. 161 of the Family Code requesting that the court extinguish the legal relationship of parent and child.

**ADOPTION:** Cases filed under Ch. 162 of the Family Code requesting the establishment of a new, permanent relationship of parent and child between persons not having that relationship naturally. Include gestation agreements.

**PROTECTIVE ORDERS—NO DIVORCE:** Cases filed under Ch. 82, Family Code, requesting an order designed to limit or eliminate contact between two or more family/household members or individuals involved in a dating relationship.

**TITLE IV-D—PATERNITY:** Cases filed by the Title IV-D Agency (Office of Attorney General) requesting a determination of parentage under Ch. 160, Family Code and the setting of a child support obligation. These cases may also involve custody and visitation issues.

**TITLE IV-D—SUPPORT ORDER:** Cases filed by the Title IV-D Agency (Office of Attorney General) requesting the setting of a child support obligation where the parentage of the child has been established by an Acknowledgment of Paternity or the child was born during the marriage. These cases may also involve custody and visitation issues.

**TITLE IV-D—UIFSA:** Cases filed by the Title IV-D Agency (Office of the Attorney General) seeking to establish a Texas child support order. The issue of paternity may be addressed. UIFSA cases are distinguished by the fact that not all parties reside in Texas. Issues of custody and visitation are not generally involved.

**ALL OTHER FAMILY CASES:** Includes all cases filed under the Family Code that are not reported elsewhere, including, but not limited to:

- Judicial bypass of parental notification of abortion (Sec. 33.003);
- Changes of name (Ch. 45);
- Adult adoptions (Sec. 152.502);
- Removal of disability of minority (Ch. 31);
- Removal of disability of minority for marriage (Sec. 2.103);
- Suits for parental liability for damages caused by conduct of child (Ch. 41);
   and
- Suits for liability for interference with possession of a child (Ch. 42).

**POST-JUDGMENT MODIFICATION—CUSTODY:** Post-judgment suits or motions filed pursuant to Subchapter B, Ch. 156, Family Code, for modification of an order that provides for the conservatorship of, possession of, or determination of residence of a child (e.g., motions to modify conservatorship [custody], motions to modify right to determine primary residence of child, motions for further orders of the court).

**POST-JUDGMENT MODIFICATION—OTHER:** Post-judgment suits or motions requesting modification of orders not involving custody of a child, including, but not limited to:

- Suits filed pursuant to Subchapter B, Ch. 156, Family Code for modification
  of an order that provides for the access to a child (motions to modify
  visitation privileges; motions to modify rights, privileges and duties of
  conservator);
- Suits filed pursuant to Subchapter C, Ch. 156, Family Code for modification
  of an order that provides for the support of a child (motions to modify
  or set child support; motions to terminate wage withholding; motions for
  further orders of the court); and
- Suits filed pursuant to Sec. 8.057, Family Code for modification of an order that provides for spousal maintenance (petition to terminate/modify order/writ of income withholding).

**POST-JUDGMENT ENFORCEMENT:** Post-judgment suits or motions requesting the enforcement of a final order, including, but not limited to:

- Motions filed pursuant to Ch. 157, Family Code to enforce a final order for
  conservatorship, child support, possession of or access to a child, property
  provisions, injunctions, or other provisions of a final order (e.g., motions
  for contempt; motions for enforcement of judgments or prior orders;
  motions to revoke community supervision/probation for failure to pay
  child support);
- Suits to enforce a divorce or annulment decree filed pursuant to Ch. 9,
   Family Code (petition for enforcement of property division; petitions to divide assets not divided on divorce or annulment; post-decree qualified domestic relations orders); and
- Suits to enforce spousal maintenance filed pursuant to Ch. 8, Family Code.

**POST-JUDGMENT TITLE IV-D:** Suits or motions filed by the Title IV-D agency (Office of the Attorney General) pursuant to Chs. 156, 157 or 159, Family Code, to enforce and/or modify a child support obligation.

#### JUVENILE DOCKET

Juvenile cases are based upon petitions for adjudication of a child alleged to have engaged in delinquent conduct or conduct indicating a need for supervision (C.I.N.S.) as governed by Title 3 of the Texas Family Code.

Delinquent conduct cases are further broken down into case categories similar to the ones used in the Criminal section. See OCA's Required Reporting webpage (http://www.txcourts.gov/reporting-to-oca/judicial-council-trial-court-activity-reports/district-county-court-reports.aspx) for full definitions.

### STATUTORY COUNTY COURTS

#### **MISDEMEANOR CASE DOCKET**

A criminal case is counted as one defendant per information or complaint. For example, if an information names more than one defendant, there is more than one case; three defendants named in one information equals three cases. If the same defendant is charged in more than one information, even if for the same criminal episode, there is more than one case; the same person named in four informations equals four cases. Finally, if an information contains more than one count (Art. 21.24, Code of Criminal Procedure) only one case per person named in the information is reported. The case is reported under the classification for the most serious offense alleged.

Case categories are identical to the ones used in the Criminal section of the Constitutional County Court reports.

#### **FELONY CASE DOCKET**

A criminal case is counted as one defendant per indictment or information. For example, if an indictment names more than one defendant, there is more than one case; three defendants named in one indictment equals three cases. If the same defendant is charged in more than one indictment, even if for the same criminal episode, there is more than one case; the same person named in four indictments equals four cases. Finally, if an indictment contains more than one count (Art. 21.24, Code of Criminal Procedure), only one case per person named in the indictment is reported. The case is reported under the classification for the most serious offense alleged.

Case categories are identical to the ones used in the Criminal section of the District Court reports.

#### **CIVIL DOCKET**

A civil case, unlike a criminal case, does not depend on the number of persons involved. Instead, each separate suit, normally commenced by the filing of the plaintiff's original petition, defines an individual civil case.

Case categories are identical to the ones used in the Civil section of the District Court reports.

#### **FAMILY LAW DOCKET**

A family law case is counted and reported when: 1) an original petition is filed (no matter how many parties or children are involved); 2) a show cause motion, motion to modify, or similar motion is filed following entry of original judgment; or 3) some other case is filed.

Case categories are identical to the ones used in the Civil section of the District Court reports.

#### JUVENILE DOCKET

Juvenile cases are based upon petitions for adjudication of a child alleged to have engaged in delinquent conduct or conduct indicating a need for supervision (C.I.N.S.) as governed by Title 3 of the Texas Family Code.

Delinquent conduct cases are further broken down into case categories similar to the ones used in the Criminal section. See OCA's Required Reporting webpage (http://www.txcourts.gov/reporting-to-oca/judicial-council-trial-court-activity-

reports/district-county-court-reports.aspx) for full definitions.

#### PROBATE AND GUARDIANSHIP DOCKET

These cases are governed by the Texas Probate Code, and include matters involving the probate of wills, the administration of estates, and guardianships. A single probate case may involve more than one person.

Case categories are identical to the ones used in the Probate and Guardianship section of the Constitutional County Court reports.

#### **COURT-ORDERED MENTAL HEALTH CASES**

Sec. 574.014 of the Health and Safety Code requires a report to the Office of Court Administration on the number of applications for involuntary mental health commitment orders filed and the disposition of those cases. Information is also collected on applications seeking an order to authorize psychoactive medications.

Case categories are identical to the ones used in the Court-Ordered Mental Health Services section of the Constitutional County Court reports.

### **CONSTITUTIONAL COUNTY COURTS**

#### **CRIMINAL DOCKET**

A criminal case is counted as one defendant per information or complaint. For example, if an information names more than one defendant, there is more than one case; three defendants named in one information equals three cases. If the same defendant is charged in more than one information, even if for the same criminal episode, there is more than one case; the same person named in four informations equals four cases. Finally, if an information contains more than one count (Art. 21.24, Code of Criminal Procedure) only one case per person named in the information is reported. The case is reported under the classification for the most serious offense alleged.

The case type categories are:

**D.W.I.—FIRST OFFENSE:** An offense under Sec. 49.04, Penal Code (Driving While Intoxicated).

**D.W.I.—SECOND OFFENSE:** A second offense of driving while intoxicated (Sec. 49.04, Penal Code) under Sec. 49.09, Penal Code (Enhanced Offenses and Penalties).

**THEFT:** A misdemeanor offense under Ch. 31 (Theft) of the Penal Code, except Sec. 31.06, or an offense under Penal Code Sec. 33A.04 (Theft of Telecommunications Service).

**THEFT BY CHECK:** Any offense of theft or theft of service in which the defendant allegedly obtained property or secured performance of service by issuing or passing a check or similar sight order for the payment of money, when the issuer did not have sufficient funds in or on deposit with the bank or other drawee for the payment in full of the check or order as well as all other checks or orders then outstanding (Sec. 31.06, Penal Code). Also included are appeals of cases brought under Sec. 32.41, Penal Code (Issuance of Bad Checks).

**DRUG POSSESSION—MARIJUANA:** A misdemeanor offense under Sec. 481.120 (Delivery of Marihuana), Sec. 481.121 (Possession of Marihuana) or Sec. 481.134(f) (Drug Free Zones), Health and Safety Code.

**DRUG POSSESSION—OTHER:** Any other misdemeanor offense for possession, manufacture, delivery, sale, or possession with intent to deliver or sell a drug or controlled substance under the Texas Controlled Substances Act (Ch. 481, Health and Safety Code), the Texas Dangerous Drug Act (Ch. 483, Health and Safety Code), or Ch. 485 (Abusable Volatile Chemicals), Health and Safety Code.

**FAMILY VIOLENCE ASSAULT:** A misdemeanor offense under Penal Code Sec. 22.01(a)(1) against a person whose relationship to the defendant is described by Sec. 71.0021(b), 71.003, or 71.005 of the Family Code.

**ASSAULT—OTHER:** Any other misdemeanor offense under Ch. 22 of the Penal Code.

**TRAFFIC:** Violations of the provisions of Title 7, Transportation Code and related statutes, except D.W.I. Sec. 49.04 (or Sec. 49.09 for a subsequent offense), Penal Code, and Sec. 521.457, Transportation Code (Driving While License Invalid).

**D.W.L.S./D.W.L.I.:** An offense under Sec. 521.457, Transportation Code (Driving While License Invalid).

**OTHER MISDEMEANOR CASES:** A misdemeanor not clearly identifiable as belonging in one of the preceding categories.

#### CIVIL DOCKET

A civil case, unlike a criminal case, does not depend on the number of persons involved. Instead, each separate suit, normally commenced by the filing of the plaintiff's original petition, defines an individual civil case.

The case type categories are:

**INJURY OR DAMAGE—MOTOR VEHICLE:** All cases for damages associated in any way with a motor vehicle (automobile, truck, motorcycle, etc.), with or without accompanying personal injury. Examples include personal injury, property damage, and wrongful death cases that involve motor vehicles.

**OTHER INJURY OR DAMAGE:** All other cases alleging an injury or wrong committed against a person, their reputation, or their property by a party who either did something that he was obligated not to do or failed to do something that he was obligated to do. Examples include damages on premises, "slip-and-fall" cases, construction damages, assault, battery, animal attack, vandalism, slander/libel/defamation, malicious prosecution, and false imprisonment.

**REAL PROPERTY:** Cases involving disputes over the ownership, use, boundaries, or value of real property.

**CONTRACT—CONSUMER/COMMERCIAL/DEBT:** Cases involving a buyer of goods or services bringing a suit against the seller for failure either to deliver said goods or services or to honor a warranty as promised in an expressed or implied contract. Also, cases involving a seller of goods or services bringing a suit against a buyer for failure to pay for said goods or services as promised in an expressed or implied contract (debt collection). Examples include agreements, breach of contract, contracts, notes, sworn accounts, debts, and assignment of creditors.

**CONTRACT**—**LANDLORD/TENANT:** Cases alleging a breach of contract (lease) between a landlord and tenant, including unlawful detainer.

**OTHER CONTRACT:** All other cases involving a dispute over an agreement, express or implied, between two parties. Examples include employment cases (including discrimination, retaliation, termination, and other employment cases), fraud, mortgage foreclosures, homeowners association disputes, etc.

**CIVIL CASES RELATING TO CRIMINAL MATTERS:** All civil cases associated with criminal matters, including bond forfeiture, nondisclosure, occupational license, seizure and forfeiture, contempt (in criminal cases only), and writ of habeas corpus (in criminal cases only) cases. Include petitions for relief from a firearms disability related to a criminal case (Sec. 574.088, Health and Safety Code).

**ALL OTHER CIVIL CASES:** All other civil cases not clearly identifiable as belonging in one of the preceding categories. Include petitions for relief from a firearms disability related to an involuntary mental health commitment case (Sec. 574.088, Health and Safety Code).

#### JUVENILE DOCKET

Juvenile cases are based upon petitions for adjudication of a child alleged to have engaged in delinquent conduct or conduct indicating a need for supervision (C.I.N.S.) as governed by Title 3 of the Texas Family Code.

Delinquent conduct cases are further broken down into case categories similar to the ones used in the Criminal section. See OCA's Required Reporting webpage

(http://www.courts.state.tx.us/oca/required.asp) for full definitions.

#### PROBATE AND GUARDIANSHIP DOCKET

These cases are governed by the Texas Probate Code, and include matters involving the probate of wills, the administration of estates, and guardianships. A single probate case may involve more than one person.

The case type categories are:

**INDEPENDENT ADMINISTRATION:** A proceeding to probate a will and for issuance of letters testamentary under Probate Code Sec. 145(b), or an estate opened under Probate Code Secs. 145(c), 145(d) or 145(e).

**DEPENDENT ADMINISTRATION:** An estate opened under Probate Code Sec. 178. These estate cases require court monitoring. Also include applications to appoint a temporary administrator under Ch. VI, Probate Code.

**ALL OTHER ESTATE PROCEEDINGS:** Other proceedings involving the handling or transfer of property by reason of the death of an individual.

**GUARDIANSHIP:** Cases involving the establishment of, or a controversy over, the relation existing between a person (guardian) lawfully invested with the power and charged with the duty of taking care of the rights of a minor or adult (ward) who is considered by the court as incapable of caring for himself/herself.

**ALL OTHER CASES:** All other cases not clearly identifiable as belonging in one of the preceding categories. Include petitions for relief from a firearms disability related to a guardianship case (Sec. 574.088, Health and Safety Code).

#### **COURT-ORDERED MENTAL HEALTH CASES**

Sec. 574.014 of the Health and Safety Code requires a report to the Office of Court Administration on the number of applications for involuntary mental health commitment orders filed and the disposition of those cases. Information is also collected on applications seeking an order to authorize psychoactive medications.

The case type categories are:

**TEMPORARY MENTAL HEALTH SERVICES:** Applications for commitment under Sec. 574.034(a) or 574.034(b), Health and Safety Code for not longer than 90 days. Do not include requests for modification of existing commitment orders.

**EXTENDED MENTAL HEALTH SERVICES:** Applications for commitment under Sec. 574.035(a) or 574.035(b), Health and Safety Code for greater than 90 days, but not longer than 12 months. Do not include requests for modification of existing commitment orders.

**MODIFICATION—INPATIENT TO OUTPATIENT:** Applications for the modification of an existing order for commitment for inpatient services to provide for commitment for outpatient services (Sec. 574.061, Health and Safety Code).

**MODIFICATION—OUTPATIENT TO INPATIENT:** Applications for the modification of an existing order for commitment for outpatient services to provide for commitment for inpatient services (Sec. 574.065(d)(2), Health and Safety Code).

**ORDER TO AUTHORIZE PSYCHOACTIVE MEDICATIONS:** Applications seeking an order authorizing, reauthorizing or modifying the administration of psychoactive medication (Sec. 574.106, Health and Safety Code).

Case categories are identical to the ones used in the Court-Ordered Mental Health Services section of the Constitutional County Court reports.

### JUSTICE COURTS

#### **CRIMINAL DOCKET**

A criminal case is reported based on the number of defendants named in a complaint. For example, if one defendant is charged in more than one complaint, it is counted as more than one case; the same person named in four separate complaints equals four cases. When a clerk receives a citation with multiple offenses listed, each offense is a separate charge and must be alleged on separate complaints; each complaint is therefore counted as a separate case.

The case type categories are:

**TRAFFIC MISDEMEANORS:** Cases relating to motor vehicle operation or ownership for which the maximum punishment does not involve confinement in jail or prison (i.e., class C misdemeanors).

**Non-Parking.** Cases involving violations of the provisions of Title 7, Transportation Code and related statutes that do not involve parking (e.g., speeding, passing a school bus, driving without a valid inspection sticker, driving with an expired or no driver's license).

**Parking.** Cases involving violations of Secs. 545.301 through 545.304, Ch. 681 or Ch. 683, Transportation Code and related statutes concerning the improper stopping, standing, or parking of a vehicle (e.g., parking in an intersection, parking within 15 feet of a fire hydrant, parking where an official sign prohibits parking).

**County Ordinance.** Cases involving violations of traffic or parking-related ordinances enacted by the county (e.g., vehicle weight limitations set by the county pursuant to Transportation Code, Sec. 621.301).

**NON-TRAFFIC MISDEMEANORS:** Cases not involving traffic or parking violations for which the maximum punishment does not involve confinement in jail or prison.

**Penal Code.** Cases involving laws enacted by the Texas Legislature that are set out in the Penal Code (e.g., disorderly conduct, public intoxication, theft of property valued at less than \$50).

Other State Law. Cases involving laws enacted by the Texas Legislature that are set out in statutes other than the Penal Code (e.g., Alcoholic Beverage Code, Education Code, Health and Safety Code, Occupations Code, Parks and Wildlife Code, etc.).

**County Ordinance.** Cases involving ordinances enacted by the county (e.g., building codes, zoning, sanitation, and animal ordinances).

#### CIVIL DOCKET

A civil case, unlike a criminal case, does not depend on the number of persons involved. Instead, each separate suit, normally commenced by the filing of the plaintiff's original petition, defines an individual civil case.

The case type categories are:

**DEBT CLAIM SUITS**: Cases filed on or after September 1, 2013 to recover a debt by an assignee of a claim, a debt collector or collection agency, a financial institution, or a person or entity primarily engaged in the business of lending money at interest. The claim can be for no more than \$10,000, excluding statutory interest and court costs but including attorney fees, if any.

### LANDLORD/TENANT SUITS: Includes:

Eviction. All suits for eviction (recovery of possession of premises) brought to recover possession of real property under Ch. 24 of the Texas Property Code, often by a landlord against a tenant. A claim for rent may be joined with an eviction case if the amount of rent due and unpaid is not more than \$10,000, excluding statutory interest and court costs but including attorney fees, if any.

Repair and Remedy. A case by a residential tenant under Ch. 92, Subchapter B, of the Texas Property Code to enforce the landlord's duty to repair or remedy a

condition materially affecting the physical health or safety of an ordinary tenant.

#### **SMALL CLAIMS SUITS: Includes:**

Small Claims Suits (filed on or after September 1, 2013). Cases filed for the recovery of money damages, civil penalties, personal property, or other relief allowed by law. The claim cannot exceed \$10,000, excluding statutory interest and court costs but including attorney fees, if any. For reporting purposes, this "catch all" category also includes occupational licenses, writs of re-entry, tax cases, tax warrants, dangerous dog cases (in which no criminal charges have been filed), tow hearings, habitual toll violator hearings, junk vehicle, deed restriction cases, and bond forfeiture (nisi) proceedings conducted pursuant to Art. 22.02 of the Code of Criminal Procedure. Property hearings are not included, as they are statutorily defined as a magistrate duty (Art. 47.01-47.02, Code of Criminal Procedure).

Small Claims Suits (filed prior to September 1, 2013). Suits filed for the recovery of money (damages or debt up to \$10,000) brought to the justice of the peace as judge of the Small Claims Court in accordance with Ch. 28 of the Government Code.

Other Civil Suits (filed prior to September 1, 2013). All other suits filed that were within the civil jurisdiction of the justice court, including those for recovery of money (damages or debt up to \$10,000) and for foreclosure of mortgages and enforcement of liens on personal property in cases in which the amount in controversy was otherwise within the justice court's jurisdiction as provided by Sec. 27.031 of the Government Code.

### **MUNICIPAL COURTS**

#### **CRIMINAL DOCKET**

A criminal case is reported based on the number of defendants named in a complaint. For example, if one defendant is charged in more than one complaint, it is counted as more than one case; the same person named in four separate complaints equals four cases. When a clerk receives a citation with multiple offenses listed, each offense is a separate charge and must be alleged on separate complaints; each complaint is therefore counted as a separate case.

The case type categories are:

**TRAFFIC MISDEMEANORS:** Cases relating to motor vehicle operation or ownership for which the maximum punishment does not involve confinement in jail or prison (i.e., class C misdemeanors).

**Non-Parking.** Cases involving violations of the provisions of Title 7, Transportation Code and related statutes that do not involve parking (e.g., speeding, passing a school bus, driving without a valid inspection sticker, driving with an expired or no driver's license).

**Parking.** Cases involving violations of Sec. 545.301 through 545.304, Ch. 681 or Ch. 683, Transportation Code and related statutes concerning the improper stopping, standing, or parking of a vehicle (e.g., parking in an intersection, parking within 15 feet of a fire hydrant, parking where an official sign prohibits parking).

*City Ordinance.* Cases involving violations of traffic or parking-related ordinances enacted by municipalities.

**NON-TRAFFIC MISDEMEANORS:** Cases not involving traffic or parking violations for which the maximum punishment does not involve confinement in jail or prison.

**Penal Code.** Cases involving laws enacted by the Texas Legislature that are set out in the Penal Code (e.g., disorderly conduct, public intoxication, theft of property valued at less than \$50).

Other State Law. Cases involving laws enacted by the Texas Legislature that are set out in statutes other than the Penal Code (e.g., Alcoholic Beverage Code, Education Code, Health and Safety Code, Occupations Code, etc.).

*City Ordinance.* Cases involving ordinances enacted by municipalities (e.g., building codes, zoning laws, dog ordinances). Ordinance violations involving litter, fire safety, zoning, public health, and sanitation are punishable by fines only, up to a maximum of \$2,000. Punishment for violation of other types of city ordinances is limited to fines only, not to exceed \$500.

#### **CIVIL DOCKET**

A civil case, unlike a criminal case, does not depend on the number of persons involved. Instead, each separate suit, normally commenced by the filing of the plaintiff's original petition, defines an individual civil case.

Civil cases are those involving all complaints, citations or suits within the civil or administrative jurisdiction of the municipal court, including red light camera, vehicle parking and stopping (Transportation Code, Ch. 682), dangerous dog, substandard building, and abandoned motor vehicle cases, as well as any other cases involving the enforcement of health and safety and nuisance abatement ordinances. Bond forfeiture (nisi) proceedings conducted pursuant to Code of Criminal Procedure, Art. 22.02 are also included.

## **Counties or Courts That Did Not Submit All Monthly Activity Reports for Fiscal Year 2014**

**District** - No reports were received from Castro and Maverick counties.

**County** - All reports received.

Justice Courts							
County	Precinct	Rec'd	County	Precinct	Rec'd		
Angelina	Pct. 3 Pl. 1 (At large)	0 of 12	Hidalgo	Pct. 3 Pl. 1	4 of 12		
Archer	Pct. 2 Pl. 1	11 of 12	Hidalgo	Pct. 4 Pl. 2	9 of 12		
Atascosa	Pct. 3	7 of 12	Hill	Pct. 2 Pl. 1	0 of 12		
Atascosa	Pct. 4	0 of 12	Hudspeth	Pct. 3 Pl. 1	0 of 12		
Bowie	Pct. 3 Pl. 1	3 of 12	Jasper	Pct. 1 Pl. 1	0 of 12		
Bowie	Pct. 7 Pl. 1	6 of 12	Jasper	Pct. 2 Pl. 1	0 of 12		
Brazoria	Pct. 1 Pl. 1	9 of 12	Kendall	Pct. 4 Pl. 1	10 of 12		
Brazoria	Pct. 1 Pl. 2	9 of 12	Kleberg	Pct. 1 Pl. 1	0 of 12		
Brazoria	Pct. 2 Pl. 2	9 of 12	Kleberg	Pct. 4 Pl. 1	0 of 12		
Brazoria	Pct. 3 Pl. 2	9 of 12	La Salle	Pct. 2 Pl. 1	0 of 12		
Brazoria	Pct. 4 Pl. 1	9 of 12	Lamar	Pct. 2 Pl. 1	0 of 12		
Burleson	Pct. 4	0 of 12	Lamb	Pct. 2 Pl. 1	0 of 12		
Cameron	Pct. 1	0 of 12	Llano	Pct. 2 Pl. 1	6 of 12		
Cameron	Pct. 2 Pl. 1	1 of 12	Lynn	Pct. 1 Pl. 1	0 of 12		
Cameron	Pct. 2 Pl. 2	0 of 12	Maverick	Pct. 2 Pl. 1	0 of 12		
Cameron	Pct. 3 Pl. 1	0 of 12	Maverick	Pct. 3 Pl. 1	0 of 12		
Cameron	Pct. 3 Pl. 2	0 of 12	McLennan	Pct. 2	7 of 12		
Cameron	Pct. 4	0 of 12	McLennan	Pct. 3	0 of 12		
Cameron	Pct. 5 Pl. 1	0 of 12	McLennan	Pct. 5	9 of 12		
Cameron	Pct. 5 Pl. 2	0 of 12	McLennan	Pct. 7 Pl. 1	0 of 12		
Cameron	Pct. 5 Pl. 3	0 of 12	McLennan	Pct. 8	3 of 12		
Chambers	Pct. 3 Pl. 1	0 of 12	Menard	Countywide	0 of 12		
Childress	Countywide	9 of 12	Milam	Pct. 2 Pl. 1	0 of 12		
Coleman	Countywide	0 of 12	Nueces	Pct. 4 Pl. 1	9 of 12		
Culberson	Pct. 2 Pl. 1	0 of 12	Starr	Pct. 3 Pl. 1	8 of 12		
Culberson	Pct. 3 Pl. 1	1 of 12	Tyler	Pct. 2 Pl. 1	0 of 12		
Culberson	Pct. 4 Pl. 1	0 of 12	Tyler	Pct. 3 Pl. 1	0 of 12		
Dimmit	Pct. 2 Pl. 1	11 of 12	Tyler	Pct. 4 Pl. 1	0 of 12		
Dimmit	Pct. 4 Pl. 1	3 of 12	Upshur	Pct. 1 Pl. 1	4 of 12		
Donley	Pct.s 1 & 2 Pl. 1	7 of 12	Upshur	Pct. 2 Pl. 1	0 of 12		
Fannin	Pct. 3 Pl. 1	0 of 12	Waller	Pct. 1 Pl. 1	1 of 12		
Hays	Pct. 1 Pl. 2	0 of 12	Webb	Pct. 2 Pl. 1	8 of 12		
Hays	Pct. 4 Pl. 1	0 of 12	Webb	Pct. 2 Pl. 2	11 of 12		
Hidalgo	Pct. 1 Pl. 1	0 of 12	Wilson	Pct. 2 Pl. 1	0 of 12		
Hidalgo	Pct. 1 Pl. 2	7 of 12	Zavala	Pct. 1 Pl. 1	0 of 12		

Table 12 - Justice Courts That Did Not Submit All Monthly Activity Reports

## **Counties or Courts That Did Not Submit All Monthly Activity Reports for Fiscal Year 2014**

Municipal Courts							
City	Rec'd	City	Rec'd				
Amherst	0 of 12	Ladonia	0 of 12				
Aurora	0 of 12	Lake City	0 of 12				
Bloomburg	0 of 12	Levelland	1 of 12				
Blue Ridge	0 of 12	Lipan	0 of 12				
Brackettville	7 of 12	Livingston	0 of 12				
Briaroaks	11 of 12	Marfa	0 of 12				
Bryson	4 of 12	Mathis	0 of 12				
Buckholts	9 of 12	Milford	0 of 12				
Buffalo Springs	0 of 12	New Fairview	11 of 12				
Caney City	0 of 12	New Hope, Town of	0 of 12				
Carrizo Springs	0 of 12	Oakwood	4 of 12				
Clear Lake Shores	0 of 12	Paducah	11 of 12				
Crawford	0 of 12	Palacios	0 of 12				
Dayton Lakes	1 of 12	Pelican Bay	0 of 12				
Denver City	3 of 12	Penitas	7 of 12				
Dimmitt	0 of 12	Pine Forest	0 of 12				
Earth	0 of 12	Premont	0 of 12				
El Cenizo	0 of 12	Santa Rosa	0 of 12				
Ennis	0 of 12	Savoy	0 of 12				
Falfurrias	0 of 12	Somerset	3 of 12				
Falls City	0 of 12	Southside Pl.	11 of 12				
Freer	0 of 12	Strawn	0 of 12				
Garrett	9 of 12	Texline	0 of 12				
Garrison	0 of 12	Waelder	0 of 12				
Hooks	0 of 12	Wallis	7 of 12				
Howardwick	0 of 12	Weinert	0 of 12				
Joaquin	0 of 12	West	6 of 12				
Kaufman	0 of 12	Windthorst	0 of 12				
Kirbyville	10 of 12	Wolfforth 0 of 1					
La Villa	0 of 12	Yorktown	10 of 12				

Table 13 - Municipal Courts That Did Not Submit All Monthly Activity Reports