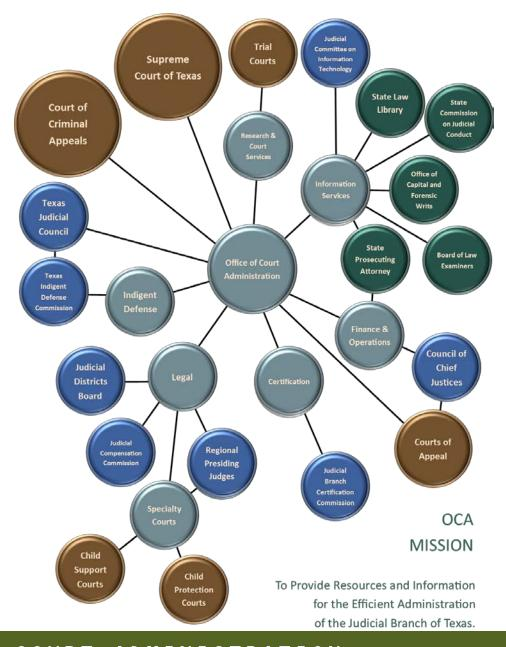
# House Criminal Jurisprudence Invited Testimony February 27, 2017



Office of Court Administration, Texas Judicial Council
David Slayton
Administrative Director





## **Texas Judicial Council**

- Policy-making body for the Judicial Branch
- 22 members Judicial, Legislative, Executive Appointees
  - Chief Justice, Chair
  - Presiding Judge, CCA Vice Chair
  - 2 appellate justices
  - 2 district court judges
  - 2 county court judges
  - 2 justices of the peace
  - 2 municipal court judges
  - 2 senators
  - 2 representatives
  - 6 public members appointed by Governor
- Executive Director statutorily Administrative Director, OCA
- OCA provides staff support



# Texas Judicial Council Efforts & Accomplishments

- Data Collection Improvements
- Juvenile Justice
  - School Ticketing Reform
  - Decriminalization of failure to attend school
- Guardianship
  - Strengthened guardianship alternatives and procedures in guardianship cases
- Pretrial Detention Reform (Current)
- Mental Health Improvements (Current)
- Elder and Incapacitated Adult Exploitation Reforms (Current)
- Courthouse Security Improvements (Current)
- Criminal Court Cost Assessment Improvements (Current)



## Judicial Council has proposed pretrial bail reform


Pretrial Population in Texas Jails by Year





Annual cost to house pretrial inmates = \$908 million



# Texas Judicial Council Reports on Mental Health and Pretrial Reform



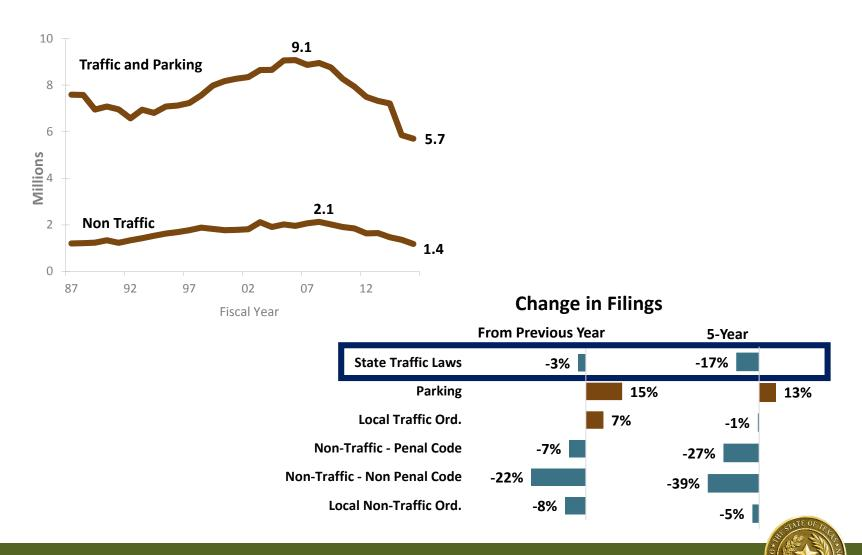




Statistical
Information from approximately 2800 courts across Texas



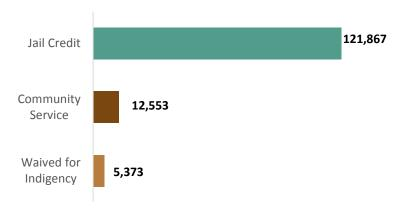
The number of new **misdemeanors cases punishable by fine only** continue to decline. Filings **fell** by **5%** overall from the previous year.

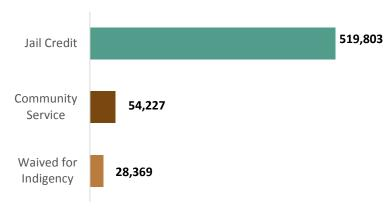


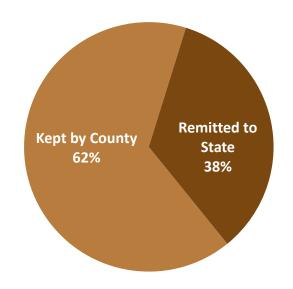
## The amount of court costs and fines assessed in totaled over \$1 billion.

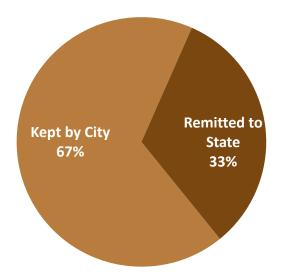


## **Municipal Courts**



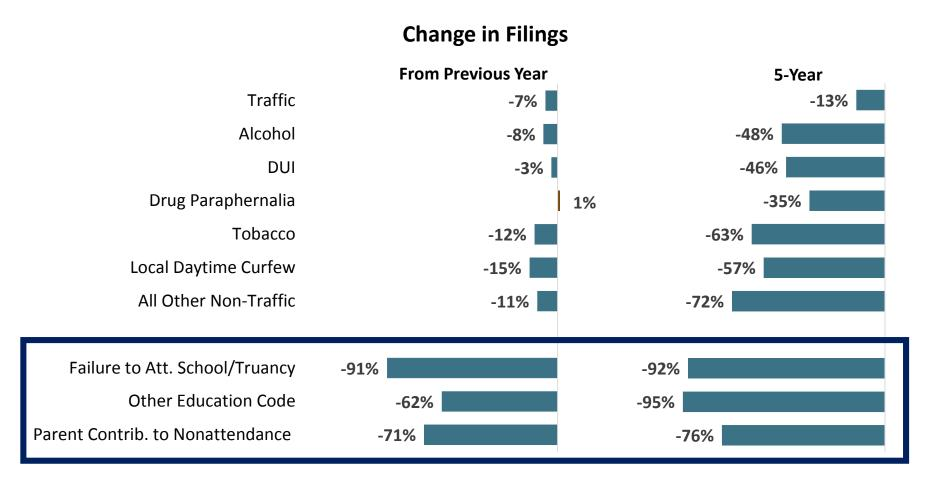






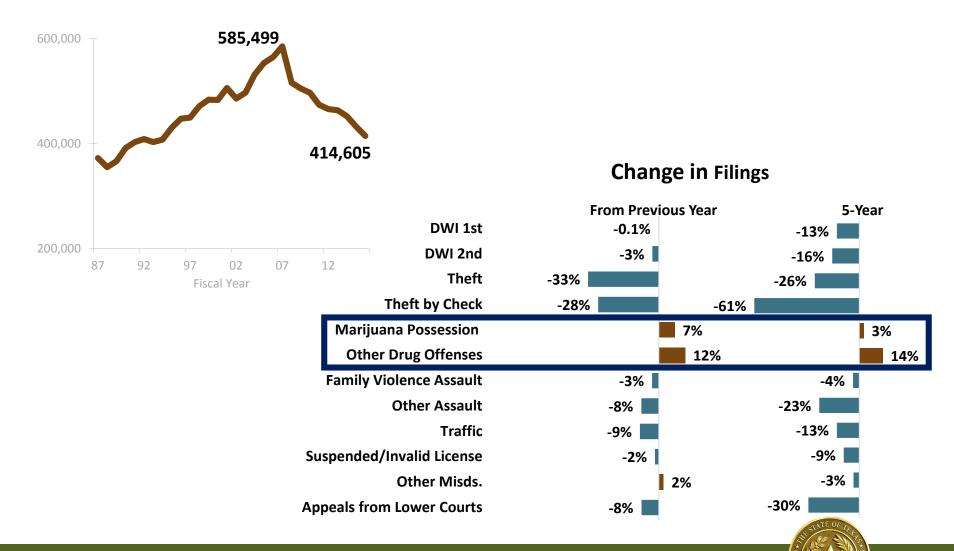


The number of Class C cases involving **juveniles or minors declined** by **36**% overall from the previous year and by 60% over the last 5 years.

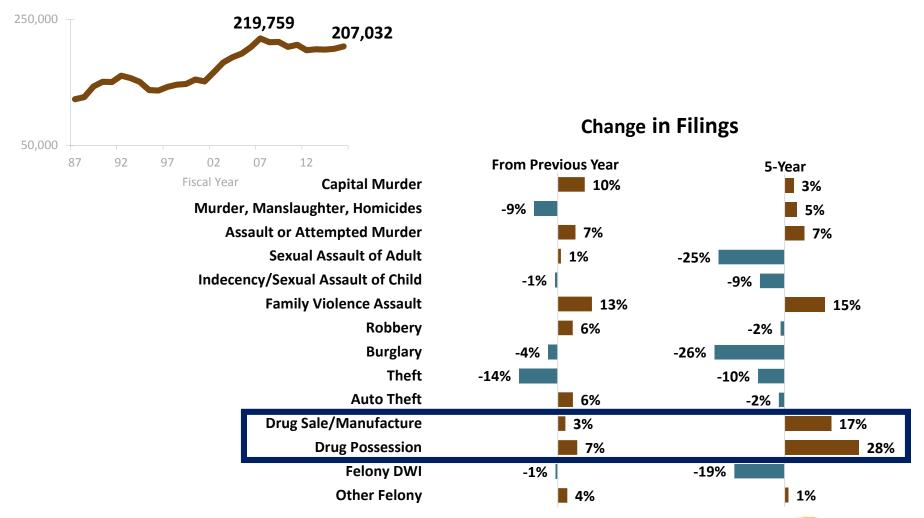




The number of new Class A and B Misdemeanors continue to decline. Filings have fallen by 29% since 2007.



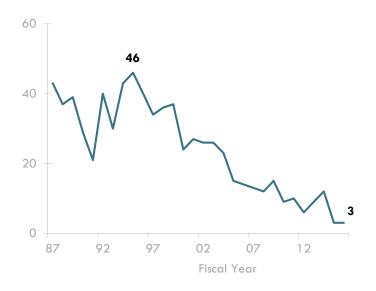
The number of new **Felony** cases continue to increase slightly. Filings **increased** by **2%** overall from the previous year, but have **fallen by 6%** since 2007.



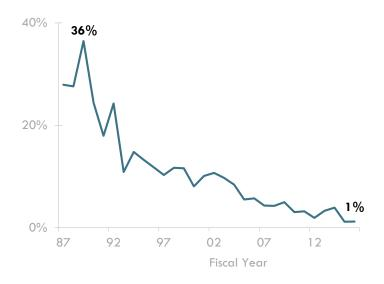


The number of new Capital Murder cases continue to decrease.

The number of **death sentences** declined from 46 in 1995 to an **all-time low of 3** in 2016.

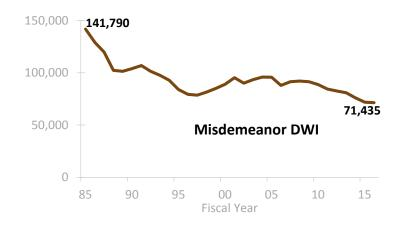


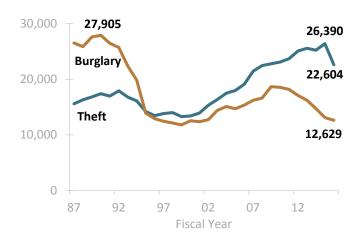
Convictions resulting in the **death penalty** declined from 36% in 1989 to **1% in 2016**.

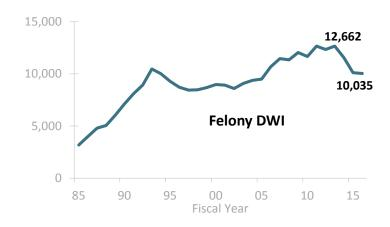


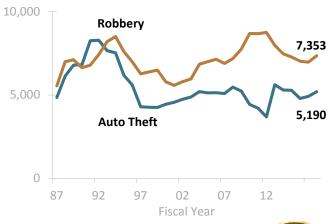


## Most categories of felony and misdemeanor cases have fallen significantly.



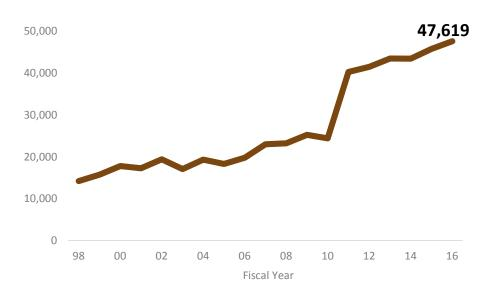








The number of new applications for involuntary mental health commitments increased by 5% overall from the previous year.



#### **Change in Filings**

