## Joint Interim Hearing to Study State Judicial Salaries Written Testimony September 28, 2018



Office of Court Administration, Texas Judicial Council
David Slayton
Administrative Director

#### **Current Judicial Salaries in Texas**

Salaries of Elected State Judges				
	State Salary	County Supplemental	Maximum Compensation	
Justice/Judge — Supreme Court, Court of Criminal Appeals	\$168,000*		\$168,000	
Justice — Court of Appeals	\$154,000*	Up to \$9,000	\$163,000	
Judge – District Court	\$140,000	Up to \$18,000	\$158,000	
*Chief Justice of appellate court receives additional \$2,500				

County Supplements					
% of Judges  Receiving Average Total Average  Supplement Supplement Compensation					
Courts of Appeals Justice	100%	\$8,963	\$162,915		
District Judge	98.5%	\$16,120	\$156,036		



#### **Judicial Salaries in Other States**

Court	Texas State Salary	Average Salary of 5 Most Populous States	Percent Difference
Justice/Judge – Supreme Court and Court of Criminal Appeals	\$168,000	\$227,040	-35.1%
Justice – Court of Appeals	\$154,000	\$204,800	-33.0%
District Judge	\$140,000	\$190,000	-35.7%

Percentage Change in State Salaries from 2013 to 2018			
California	13%		
Pennsylvania	4%		
Illinois	12%		
New York	31%		
Florida	33%		
Texas	0%		

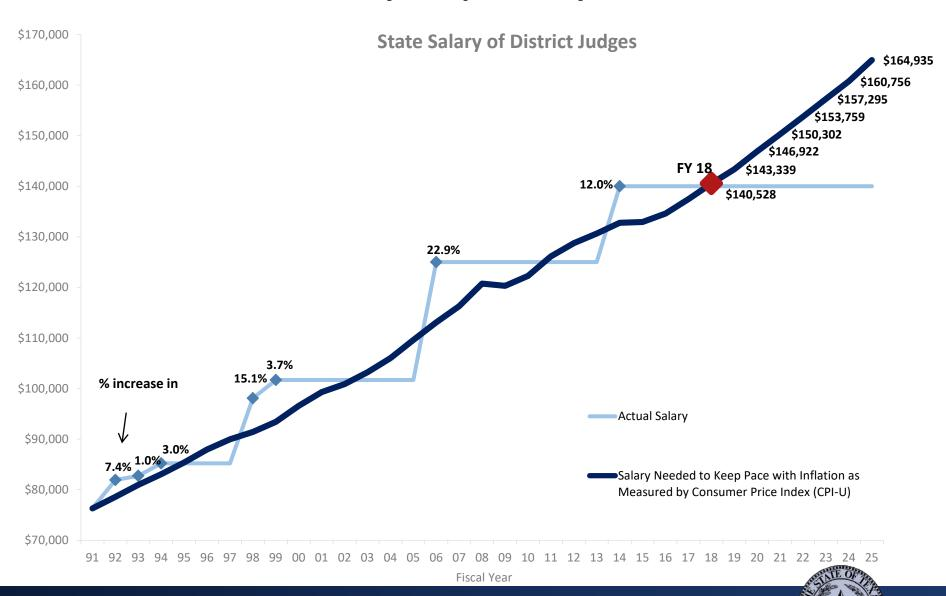
reactar Jaag	o Juliul ICS
District Judges	\$208,000
Appeals Court Judges	\$220,600
Supreme Court Justices	\$255,300
Chief Justice	\$267,000

Federal Judge Salaries

The state salary of Texas judges is at least 33 percent lower than the average salary of their counterparts in the five states closest to Texas in population.



## **State Salary Outpaced by Inflation**

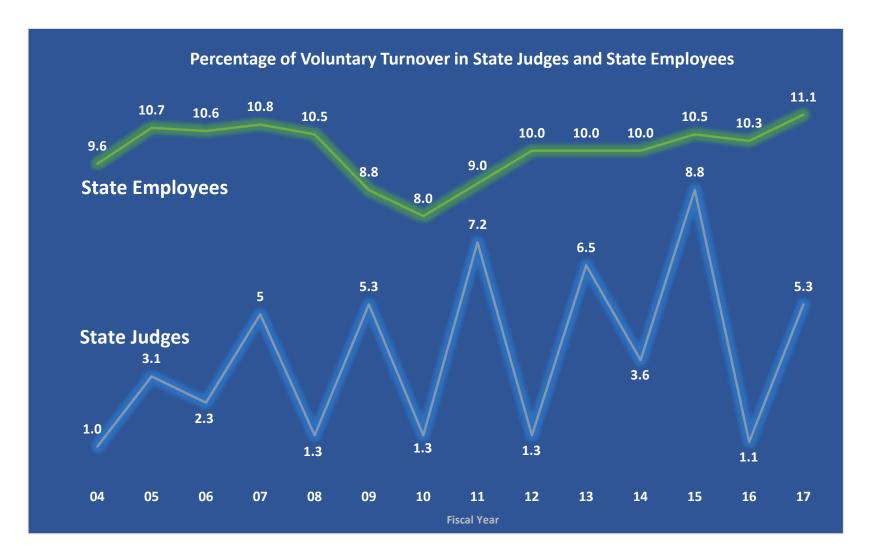


# Compensation Lags Attorney Salaries, Even with Significant Experience



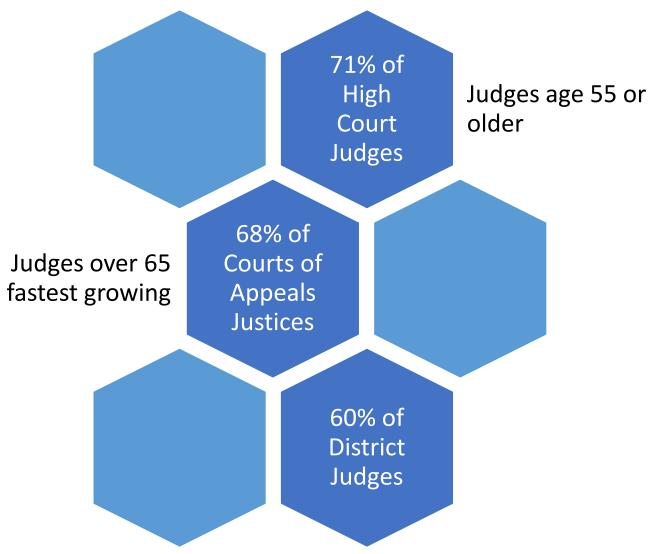
Average Year Judges Licensed		
Supreme Court	1986	
Court of Criminal Appeals	1987	
Court of Appeals	1987	
District Courts	1990	

#### **Judicial Turnover**





## Age of Judges on Courts is Increasing





## **Cost Factors**

- State Judge Salary & Retirement Increases (57% of cost)
- Linked Salaries & Retirement Increases (43% of cost)
  - District Attorney Salaries
  - County Attorney Supplements
  - Statutory County Court Judge Salary Supplements
  - Constitutional County Court Judge Salary Supplements
  - Elected Class Retirement



# **Cost Options**

Proposal	15%	10%	5%
Biennial Cost	\$57,445,489	\$35,653,715	\$17,823,822

Proposal	1 Factor	2 Factor	3 Factor
	Formula	Formula	Formula
Biennial Cost	~\$101M	~\$109M	~\$87M

Proposal	Longevity	Longevity	Longevity	Longevity
	(+15%)	(+10%)	(+5%)	(Current Salary)
Biennial Cost	\$2,627,916	\$2,445,691	\$2,263,465	\$2,072,840



#### **Judicial Retirement Benefits**

- Almost all current judges are in Judicial Retirement System 2 (after 9/1/85)
  - Eligible after 10 years if 65 or older (currently in office)
    - Reduced benefit at age 60
  - Eligible after 12 years if 65 or older (not currently in office)
    - Reduced benefit at age 60
  - Eligible after 20 years at any age
  - Eligible after 12 years on appellate court at Rule of 70
- Retirement is 50% of state salary at retirement
  - Increased by 10% if still in office at retirement or if a visiting judge
  - Can increase by 2.3% per year if a member contributes after 20 years of service – maximum is 90%
- Judges who retire and then resume service (elected again or appointed) may not rejoin and annuity is suspended (not recalculated upon leaving office again)



#### **Judicial Retirement Contributions**

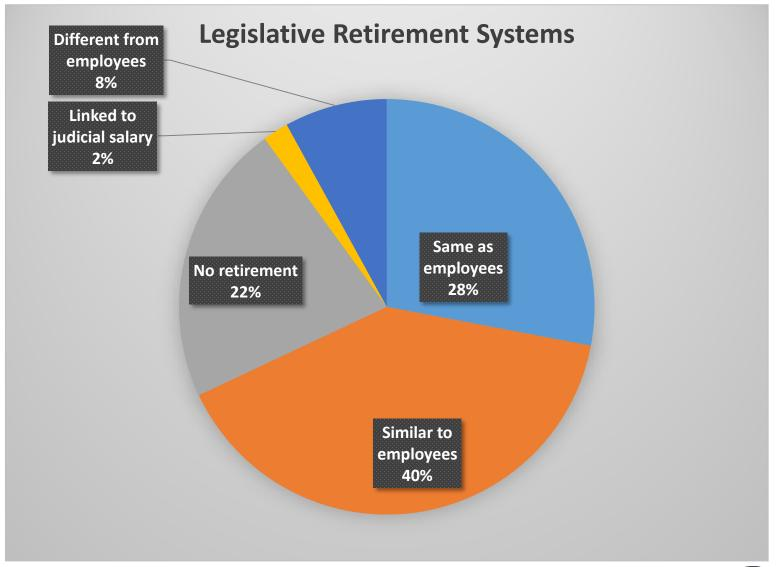
- Judges currently contribute 7.5%
  - Increased from 6% prior to 2013 to 7.5% on September 1, 2017
  - No increase in compensation provided to cover increase in contribution

Actuarial Valuation Results as of August 31, 2017					
ERS LECOSRF JRS 2					
Actuarial Accrued Liability	\$37.6 B	\$1,399.9 M	\$463.6 M		
Actuarial Value of Assets	\$26.4 B	\$924.0 M	\$420.9 M		
<b>Unfunded Accrued Liability</b>	\$11.3 B	\$475.9 M	\$42.8 M		
Funded Ratio	70.1%	66.0%	90.8%		
Funding Period (Years)*	Never	Never	63		
<b>Estimated Depletion Date</b>	2084	2044	None		

Breakdown of Contribution Funding Gap (% of payroll)				
ERS LECOSRF JRS 2				
Normal Cost (Base Benefit)	13.95%	2.11%	20.57%	
FY18 Contribution	19.50%	1.80%*	23.10%	
Actuarially Sound Contribution (ASC) (Covers normal cost + paying off unfunded liability)  23.21% 3.67% 23.85%				
Contribution Shortfall	(3.71%)	(1.87%)	(0.76%)	



## **Retirement Linkage**



#### State Legislator Salaries

