

Annual Statistical Report for the Texas Judiciary



Office of Court Administration A Message from the Administrative Director

A recent national survey by the National Center for State Courts found that the majority of those surveyed felt that the state courts, despite their traditional role in protecting constitutional rights and serving as a check on the other branches of government, must be innovative in responding to its customer needs.¹ This challenge is one that the Texas courts have fully embraced this year.

After a two year roll out, all of the appellate, district and county courts are accepting electronic filing of documents – over 8.6 million in 2016. In addition, the courts have taken a hard look at the way they assess and collect court costs and fines – totaling over \$1 billion in the justice and municipal courts alone - leading to revisions in collection methods and recommendations for future change.

After much study, the courts initiated the review of over 54,000 guardianship cases and the estimated \$5 billion under guardian control in the state. The findings were significant – additional resources to fully monitor these cases is needed, especially where there is a high risk of abuse and exploitation of adults and children The needs of those who are mentally ill in the justice system led the judiciary to review how we interact with those individuals and how to best serve their needs. Finally, reeling from the shock after the attempted assassination of Travis County District Judge Julie Kocurek, the Judiciary took a hard look at protecting not only the more than 3,300 judges serving our state, but also all of those individuals seeking access to courts in our communities. All of these innovations pushed Texas to the forefront of the conversation nationally among our sister state courts and promises to improve the administration of our judiciary.

Perhaps the largest potential innovation is in front of us. After an eighteen-month period of study, the judiciary has recommended modernizing our method of determining bail for those accused of crimes. Our system of pretrial bail determination has remained largely unchanged since the formation of our state. Our research shows that Innovations to this practice would increase public safety, decrease costs and minimize the adverse impacts of an extended pretrial detention for those who are a low risk to society. The numbers tell an even bigger story – roughly 75 percent of the Texas jail population is awaiting trial at an annual cost of nearly \$1 billion. The judiciary recognizes the importance of using tools at our disposal to improve our pretrial detention decisions.

1

http://www.ncsc.org/~/media/Files/PDF/Topics/Public%20Trust%20and%20Confidence/SoSC 2016 Survey Analysis.ashx

OUR MISSION TO PROVIDE RESOURCES AND INFORMATION FOR THE EFFICIENT ADMINISTRATION OF THE JUDICIAL BRANCH OF TEXAS.



All of this innovation is necessary to address the shifting caseloads occurring in the Texas courts, including:

- The number of civil cases filed in the municipal courts, which account for over half of all civil cases statewide, decreased 11 percent, while the civil caseload in the other levels of court increased slightly;
- The number of traffic and parking cases fell 37 percent from its peak in 2006 and is at the lowest level in more than 30 years traffic and parking cases make up over 80 percent of the fine-only misdemeanor cases in the state;
- The number of truancy cases fell 91 percent and parent contributing to nonattendance fell 71 percent on the heels of truancy reforms that went into effect at the beginning of the fiscal year;
- The number of new family cases increased to the second highest level ever, driven mostly by post-judgment suits for modification or enforcement;
- The number of new child support cases filed by the Office of the Attorney General and child protection cases were both up 14 percent;
- The number of capital murder convictions (3) and death sentences (3) dropped to an all-time low;
- Despite the fact that new misdemeanor cases have fallen 29 percent in the last ten years and is at the lowest rate since 1992, new misdemeanor drug cases increased 9 percent to a new peak;
- Felony drug possession cases increased 7 percent and is up 28 percent in the last five years;
- The number of misdemeanor and felony theft cases dropped 32 percent and 14 percent, respectively, with the misdemeanor thefts marking the lowest number in at least 30 years;
- The case processing times for the Supreme Court and Courts of Appeals fell to the lowest levels in the last decade (Supreme Court) and since 1989 (Court of Appeals); and
- The number of opinions issued by the Court of Criminal Appeals increased 64 percent, pushing the time to process petitions for discretionary review slightly upward.

Texas' first president, Sam Houston, who was sworn into office 180 years ago, once stated that "a leader is someone who helps improve the lives of other people or improve the system they live under." The Texas Judiciary is giving meaning to those words as we seek to continue to lead through innovation.

Dan't Slagt



David Slayton Administrative Director Office of Court Administration

Introduction

Texas Courts: A Descriptive Summary	. iv
Funding of the Texas Judicial Branch	
Court Structure and Function	
Judicial Administration	xix
Profile of Appellate and Trial Court Judges	

Statewide

Civil Cases	
Family Cases	
Criminal Cases	
Fine-Only Criminal Cases	
Juvenile Cases	
Probate and Guardianship Cases	
Mental Health Cases	
Assigned Judges	
5 5	

Court-Level

Supreme Court of Texas	2
Court of Criminal Appeals	6
Courts of Appeals	
District Courts	
Statutory County Courts	20
Constitutional County Courts	26
Justice Courts	
Municipal Courts	
•	

Detail

Supreme Court	2
Activity Report	2
Disposition of Petitions for Review by the Supreme Court	3
Court of Criminal Appeals	4
Activity Report	4
Disposition of Cases by the Court of Criminal Appeals	5
Courts of Appeals	6
10-Year Activity Report	6
Individual Court Activity Report	

District Court	9
Criminal Case Activity Report	9
Civil Case Activity Report	11
Family Case Activity Report	13
Juvenile Case Activity Report	15
Statutory County Courts	17
Felony Case Activity Report	17
Misdemeanor Case Activity Report	19
Civil Case Activity Report	21
Family Case Activity Report	23
Juvenile Case Activity Report	25
Probate and Guardianship Case Activity Report	27
Mental Health Case Activity Report	28
Constitutional County Courts	29
Criminal Case Activity Report	29
Civil Case Activity Report	31
Juvenile Case Activity Report	33
Probate and Guardianship Case Activity Report	35
Mental Health Case Activity Report	36
District and Statutory County Courts	37
Civil Case Activity Report	37
Family Case Activity Report	39
Felony Case Activity Report	41
County-Level Courts	43
Misdemeanor Case Activity Report	43
Probate and Guardianship Case Activity Report	45
Mental Health Case Activity Report	46
Justice and Municipal Courts	47
Criminal Case Activity Report	47
Juvenile/Minor Activity	48
Additional Activity	49
Justice Courts	50
Criminal Case Activity Report	50
Civil Case Activity Report	51
Additional Activity	52
Municipal Courts	53
Criminal Case Activity Report	53
Civil/Administrative Case Activity Report	
Additional Activity	55

Appendix

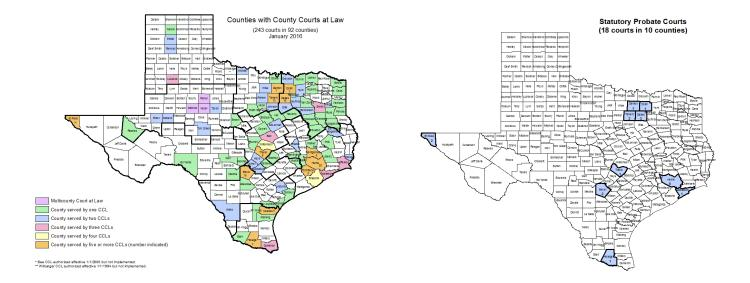
Case Status and Clearance Rate Definitions	
Case Status	
Clearance Rate	
Case Type Categories	
District Courts	
Criminal Docket	
Civil Docket	
Family Law Docket	IV
Juvenile Docket	
Statutory County Courts	V
Misdemeanor Case Docket	
Felony Case Docket	V
Civil Docket	
Family Law Docket	VI
Juvenile Docket	VI
Probate and Guardianship Docket	VI
Constitutional County Courts	
Criminal Docket	VI
Civil Docket	VI
Juvenile Docket	
Probate and Guardianship Docket	VII
Mental Health Docket	VII
Justice Courts	VII
Criminal Docket	VII
Civil Docket	VIII
Municipal Courts	VIII
Criminal Docket	VIII

Texas Courts: A Descriptive Summary

The basic structure of the present court system of Texas was established by an 1891 amendment to the Texas Constitution of 1876. The amendment established the Supreme Court as the highest state appellate court for civil matters, and the Court of Criminal Appeals as the highest state appellate court in criminal matters. The amendment also established courts of appeals that exercise intermediate appellate jurisdiction in civil and criminal cases.¹

District courts are the state trial courts of general jurisdiction. The geographical area served by each district court is established by the specific statute creating the court.

In addition to these state courts, the Texas Constitution provides for a county court in each county, presided over by the county judge. The county judge also serves as head of the county commissioners court, the governing body of the county. To aid the constitutional county court with its judicial functions, the Legislature has established statutory county courts, generally designated as county courts at law or statutory probate courts, in the more populous counties.



The Texas Constitution also authorizes not less than one nor more than 16 justices of the peace in each county. The justice courts generally have exclusive jurisdiction of civil matters when the amount in controversy does not exceed \$200 and concurrent jurisdiction with the county courts when the amount in controversy exceeds \$200 but does not exceed \$10,000. They also have jurisdiction in misdemeanor cases where punishment upon conviction may be by fine only.

By statute, the Legislature has created municipal courts in each incorporated city in the state. These courts have original jurisdiction over violations of municipal ordinances and concurrent jurisdiction with the justice courts over misdemeanor state law violations, limited to the geographical confines of the municipality. Municipal courts also have civil jurisdiction limited to a few specific types of cases.

Trials in the justice courts and most municipal courts are not of record, and appeals therefrom are by new trial

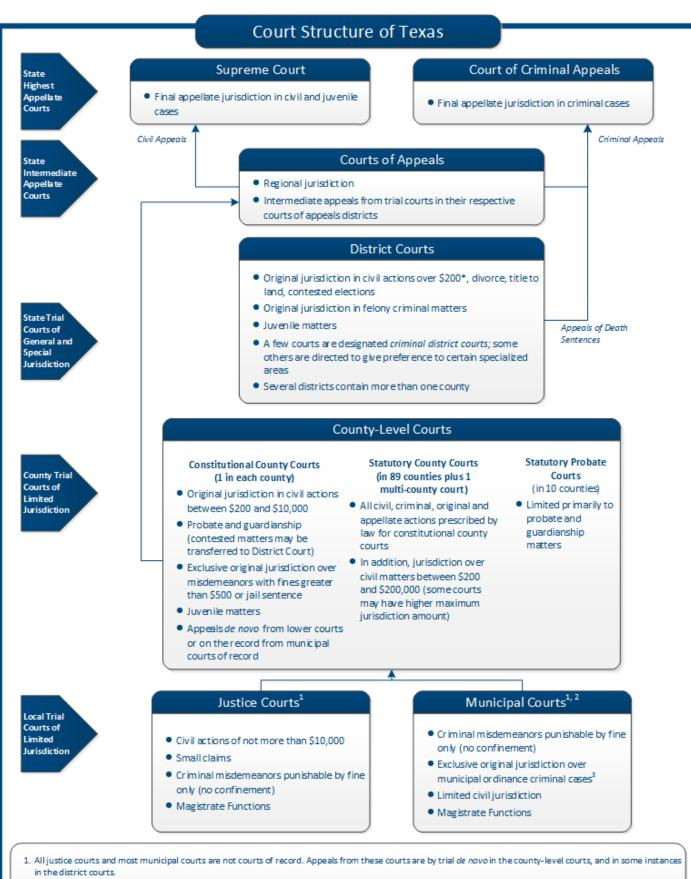
¹ The courts of appeals were given appellate criminal jurisdiction in 1981.

("trial *de novo*") to the county court, except in certain counties, where the appeal is to a county court at law or to a district court. When an appeal is by trial *de novo*, the case is tried again in the higher court, just as if the original trial had not occurred.

Jurisdiction of the various levels of courts is established by constitutional provision and by statute. Statutory jurisdiction is established by general statutes providing jurisdiction for all courts on a particular level, as well as by the statutes establishing individual courts. Thus, to determine the jurisdiction of a particular court, one must first examine the Constitution, second the general statutes establishing jurisdiction for that level of court, third the specific statute authorizing the establishment of the particular court in question, fourth the statutes creating other courts in the same county (whose jurisdictional provisions may affect the court in question), and fifth the statutes dealing with specific subject matters (such as the Family Code, which requires, for example, that judges who are lawyers hear appeals from cases heard by non-lawyer judges in juvenile cases).



Texas Capitol



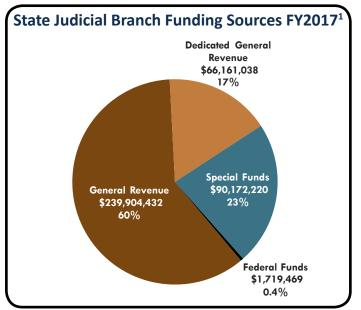
2. Some municipal courts are courts of record—appeals from the courts are taken on the record to the county-level courts.

An offense that arises under a municipal ordinance is punishable by a fine not to exceed: (1) \$2,000 for ordinances that govern fire safety, zoning, and public health
or (2) \$500 for all others.

Funding of the Texas Judicial Branch

The State provides funding for salaries and operating costs of the Supreme Court, Court of Criminal Appeals and intermediate appellate courts. The State funds a base salary for district judges and salary supplements for certain constitutional and statutory county court judges, as well as salaries, salary supplements, retirement and other payroll-related benefits for certain prosecutors. The State also pays for or supplements some other expenses of the judicial branch, including juror pay, basic civil legal services, indigent defense, electronic filing, and special prosecution units.

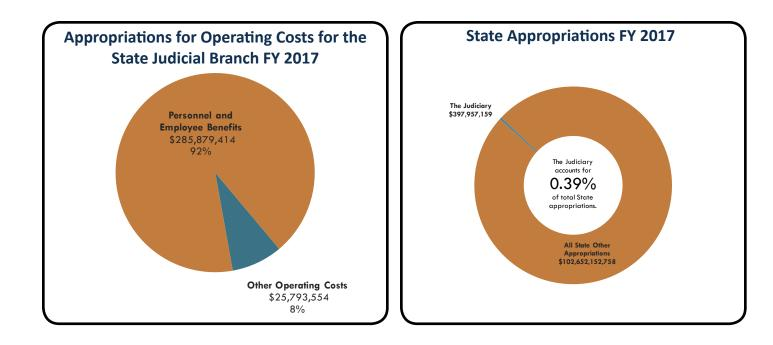
Most counties supplement the base salary of judges of the intermediate appellate courts and district courts. Counties pay the operating costs of district courts, as well as the base salary of judges, full salaries of other staff, and operating costs for constitutional county courts, county courts at law, and justice courts.

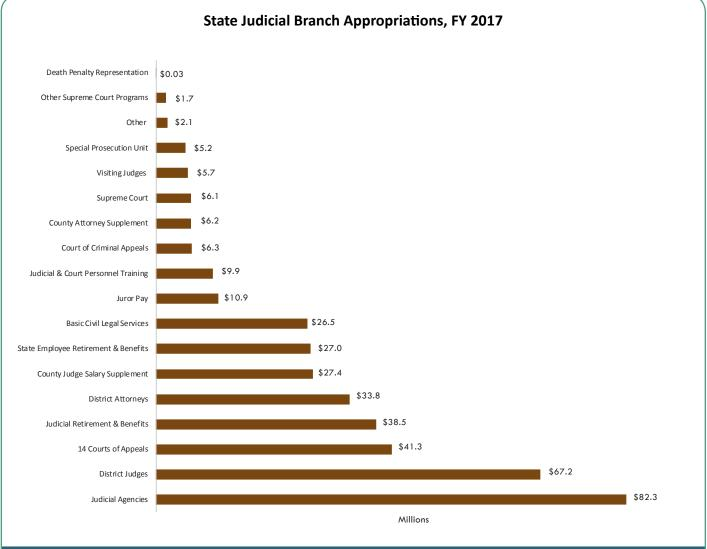


1. Does not include appropriation for 2.5% general state employee salary increase and certain other contingency riders.

Cities finance all costs related to the operation of municipal courts, including judges' salaries.

In FY 2017, state appropriations for the Texas judicial system accounted for approximately 0.39 percent of all state appropriations. Sixty percent of the financing for the judicial system came from General Revenue. Almost twenty percent came from dedicated General Revenue funds, such as the Fair Defense Account and the Judicial and Court Personnel Training Fund, while the remaining amounts came from other special funds, including the Judicial Fund, and federal funds.





Notes:

- 1. "Visiting Judges" includes salaries and per diem expenses.
- 2. "Other" includes Social Security and Benefit Replacement Pay and lease payments.
- 3. "Judicial Agencies" include the Office of Court Administration, Texas Judicial Council, Office of the State Prosecuting Attorney, Office of Capital and Forensic Writs, State Law Library, and State Commission on Judicial Conduct. Appropriations for Judicial Agencies include approximately \$7.5 million in interagency contracts.
- 4. "District Judges" includes salaries, travel, and local administrative judge salary supplement.



Left to Right: Texas Judicial Council members Presiding Judge Sharon Keller, Vice-Chair, David Slayton, Executive Director, Chief Justice Nathan Hecht, Chair, Nina Hess Hsu, Supreme Court of Texas General Counsel, Representative John Smithee, Member, Senator Judith Zaffirini, Member.

Court Structure and Function

Appellate Courts

The appellate courts of the Texas Judicial System are:

- The Supreme Court, the highest state appellate court for civil and juvenile cases;
- The Court of Criminal Appeals, the highest state appellate court for criminal cases; and
- The courts of appeals, the intermediate appellate courts for civil and criminal appeals from the trial courts.

Appellate courts do not try cases, have juries, or hear witnesses. Rather, they review actions and decisions of the lower courts on questions of law or allegations of procedural error. In carrying out this review, the appellate courts are usually restricted to the evidence and exhibits presented in the trial court.

The Supreme Court

In most civil and juvenile cases, the Supreme Court has statewide, final appellate jurisdiction

The Supreme Court of Texas was first established in 1836 by the Constitution of the Republic of Texas, which vested the judicial power of the Republic in "...one Supreme Court and such inferior courts as the Congress may establish." This court was re-established by each successive constitution adopted throughout the course of Texas history and currently consists of one chief justice and eight justices.²

The Supreme Court has statewide, final



appellate jurisdiction in most civil and juvenile cases.³ Its caseload is directly affected by the structure and jurisdiction of Texas' appellate court system, as the courts of appeals handle most of the state's criminal and civil appeals from the district and county-level courts, and the Court of Criminal Appeals handles all criminal appeals beyond the intermediate courts of appeals.

² The various constitutions and amendments provided for different numbers of judges to sit on the Court and different methods for the selection of the judges. The Constitution of 1845 provided that the Supreme Court consist of a chief justice and two associate justices. The Constitution of 1866 provided for five justices, and the Constitution of 1869 reverted to a three-judge court; the Constitution of 1873 increased the number to five, and the Constitution of 1876 again reduced the membership to three. To aid the three justices in disposing of the ever increasing workload, the Legislature created two "Commissions of Appeals," each to consist of three judges appointed by the Supreme Court. This system, begun in 1920, continued until the adoption of the constitutional amendment of 1945 which abolished the two Commissions of Appeals and increased the number of justices on the Supreme Court to nine, the present number.

³ A constitutional amendment adopted in 1980 provides that "The Supreme Court shall exercise the judicial power of the state except as otherwise provided in this Constitution. Its jurisdiction shall be coextensive with the limits of the State and its determinations shall be final except in criminal law matters. Its appellate jurisdiction shall be final and shall extend to all cases except in criminal law matters and as otherwise provided in this Constitution or by law."

The Supreme Court's caseload can be broken down into three broad categories:

- Determining whether to grant review of the final judgment of a court of appeals (i.e., to grant or not grant a petition for review);
- Disposition of regular causes⁴ (i.e., granted petitions for review, accepted petitions for writs of mandamus or habeas corpus, certified questions, accepted parental notification appeals, and direct appeals); and
- Disposition of numerous motions related to petitions and regular causes.

Much of the Supreme Court's time is spent determining which petitions for review will be granted, as it must consider all petitions for review that are filed. However, the Court exercises some control over its caseload in deciding which petitions will be granted. The Court usually takes only those cases that present the most significant Texas legal issues in need of clarification.

The Supreme Court also has jurisdiction to answer questions of state law certified from a federal appellate court;⁵ has original jurisdiction to issue writs and to conduct proceedings for the involuntary retirement or removal of judges; and reviews cases involving attorney discipline upon appeal from the Board of Disciplinary Appeals of the State Bar of Texas.

In addition, the Court:

- Promulgates all rules of civil trial practice and procedure, evidence, and appellate procedure;
- Promulgates rules of administration to provide for the efficient administration of justice in the state;⁶
- Monitors the caseloads of the courts of appeals and orders the transfer of cases between the courts in
 order to make the workloads more equal;⁷ and
- With the assistance of the Texas Equal Access to Justice Foundation, administers funds for the Basic Civil Legal Services Program, which provides basic civil legal services to the indigent.⁸

^{4 &}quot;Regular causes" involve cases in which four or more of the justices of the Supreme Court have decided in conference that a petition for review, petition for writ of mandamus or habeas corpus, or parental notification appeal should be reviewed. Regular causes also include direct appeals the court has agreed to review and questions of law certified to it by a federal appellate court that the court has agreed to answer. Most regular causes are set for oral argument in open court and are reported in written opinions. However, a petition may be granted and an unsigned opinion (per curiam) issued without oral argument if at least six members of the court vote accordingly.

⁵ A constitutional amendment, effective January 1, 1986, gave the Supreme Court, along with the Court of Criminal Appeals, jurisdiction to answer certified questions.

⁶ A constitutional amendment, adopted in November 1985, gave the Supreme Court responsibility and authority to promulgate rules of administration.

⁷ The Supreme Court has a rider in its appropriation pattern in the General Appropriations Act (H.B. 1, 85th Leg., R.S., Art. IV, page IV-2, Rider 3) that states, "It is the intent of the Legislature that the Supreme Court use funds appropriated above to equalize the dockets of the 14 Courts of Appeals. For the purposes of this rider equalization shall be considered achieved if the new cases filed each year per justice are equalized by 10 percent or less among all the courts of appeals. Multi-district litigation cases are exempted from this provision." Although the rider requiring the transfer of cases first appeared in fiscal year 2000 in the General Appropriations Act (H.B. 1, 76th Leg., R.S., Art. IV, page IV-1, Rider 3), the Supreme Court has transferred cases between the courts of appeals since 1895 (24th Leg., R.S., Ch. 53, 1895 Tex. Gen. Laws 79).

⁸ In 1997, the 75th Legislature enacted Chapter 51, Texas Government Code, Subchapter J, requiring the Supreme Court to administer funds for provision of basic civil legal services to the indigent. (In 1999, this was re-lettered as Subchapter L.)

The Court of Criminal Appeals

To relieve the Supreme Court of some of its caseload, the Constitution of 1876 created the Court of Appeals, composed of three elected judges, with appellate jurisdiction in all criminal cases and in those civil cases tried by the county courts. In 1891, a constitutional amendment:

- Changed the name of this court to the Court of Criminal Appeals;
- Limited its jurisdiction to appellate jurisdiction in criminal cases only; and
- Increased the number of judges to nine: one presiding judge and eight associate judges.⁹

The Court of Criminal Appeals is the highest state court for criminal appeals.¹⁰ Its caseload consists of both mandatory and discretionary matters. All cases that result in the death penalty are automatically directed to the Court of Criminal Appeals from the trial court level. A significant portion of the Court's workload also involves the mandatory review of applications for post conviction habeas corpus relief in felony cases without a death penalty,¹¹ over which the Court has sole authority. In addition, decisions made by the intermediate courts of appeals in criminal cases may be appealed to the Court of Criminal Appeals by petition for discretionary review, which may be filed by the State, the defendant, or both. However, the Court may also review a decision on its own motion.

In conjunction with the Supreme Court of Texas, the Court of Criminal Appeals promulgates rules of appellate procedure and rules of evidence for criminal cases. The Court of Criminal Appeals also administers public funds that are appropriated for the education of judges, prosecuting attorneys, criminal defense attorneys who regularly represent indigent defendants, clerks and other personnel of the state's appellate, district, county-level, justice, and municipal courts.¹²



⁹ The Court of Criminal Appeals was originally composed of three judges. As the court's workload increased, the Legislature granted it the authority to appoint commissioners to aid in the disposition of pending cases. In 1966, a constitutional amendment increased the number of judges on the court to five, and in 1977, a further amendment to the constitution added another four judges, for the current total of nine judges on the court.

¹⁰ A constitutional amendment adopted in 1980 provides that "The Court of Criminal Appeals shall have final appellate jurisdiction coextensive with the limits of the State, and its determination shall be final, in all criminal cases of whatever grade, with such exceptions and under such regulations as may be provided in this Constitution or as prescribed by law."

¹¹ Under Article 11.07, Texas Code of Criminal Procedure.

¹² In accordance with Chapter 56 and Section 74.025, Texas Government Code.

The Courts of Appeals

The first intermediate appellate court in Texas was created by the Constitution of 1876, which created a Court of Appeals with appellate jurisdiction in all criminal cases and in all civil cases originating in the county courts. In 1891, an amendment was added to the Constitution authorizing the Legislature to establish intermediate courts of civil appeals located at various places throughout the state. The purpose of this amendment was to preclude the large quantity of civil litigation from further congesting the docket of the Supreme Court, while providing for a more convenient and less expensive system of intermediate appellate courts for civil cases. In 1980, a constitutional amendment extended the appellate jurisdiction of the courts of civil appeals to include criminal cases and changed the name of the courts to the "courts of appeals."

Each court of appeals has jurisdiction over appeals from the trial courts located in its respective district. The appeals heard in these courts are based upon the "record" (a written transcription of the testimony given, exhibits introduced, and the documents filed in the trial court) and the written and oral arguments of the appellate lawyers. The courts of appeals do not receive testimony or hear witnesses in considering the cases on appeal, but they may hear oral argument on the issues under consideration.

The Legislature has divided the state into 14 court of appeals districts and has established a court of appeals in each. One court of appeals is currently located in each of the following cities:

Amarillo • Austin

- Dallas
- Eastland
- El Paso
 - Fort Worth

- San Antonio Texarkana
- Houston (2)

- Beaumont Corpus Christi/Edinburg
- Tyler Waco

Each of the courts of appeals has at least three justices—a chief justice and two associate justices. While 80 justices currently serve on the courts of appeals, the Legislature is empowered to increase this number whenever the workload of an individual court requires additional justices.

Trial Courts

In trial courts:


- Witnesses are heard;
- Testimony is received; ٠
- Exhibits are offered into evidence; and •
- A verdict is rendered.

The trial court structure in Texas has several different levels, each level handling different types of cases, with some overlap. The state trial court of general jurisdiction is known as the district court. The countylevel courts consist of the constitutional county courts, statutory county courts, and statutory probate courts. In addition, there is at least one justice court located in each county, and there are municipal courts located in each incorporated city.



District Courts

District courts are the primary trial courts in Texas. The Constitution of the Republic provided for not less than three or more than eight district courts, each having a judge elected by a joint ballot of both houses of the Legislature for a term of four years. Most constitutions of the state continued the district courts but provided that the judges were to be elected by the qualified voters. (The exceptions were the Constitutions



of 1845 and 1861 which provided for the appointment of judges by the Governor with confirmation by the Senate). All constitutions have

provided that the judges of these courts must be chosen from defined districts (as opposed to statewide election). In many locations, the geographical jurisdiction of two or more district courts is overlapping.

District courts are courts of general jurisdiction. Article V, Section 8 of the Texas Constitution extends a district court's potential jurisdiction to "all actions" but makes such jurisdiction relative by excluding any matters in which exclusive, appellate, or original jurisdiction is conferred by law upon some other court. For this reason, while one can speak of the "general" jurisdiction of a district court, the actual jurisdiction of any specific court will always be limited by the constitutional or statutory provisions that confer exclusive, original, or appellate jurisdiction on other courts serving the same county or counties.

With this caveat, it can be said that district courts generally have the following jurisdiction:

- Original jurisdiction in all criminal cases of the grade of felony and misdemeanors involving official misconduct;
- Cases of divorce or other family law disputes;
- Suits for title to land or enforcement of liens on land;
- Contested elections;
- Suits for slander or defamation; and
- Suits on behalf of the State for penalties, forfeitures and escheat.

Most district courts exercise criminal and civil jurisdiction, but in the metropolitan areas there is a tendency for the courts to specialize in civil, criminal, juvenile or family law matters. Thirteen district courts are designated "criminal district courts" but have general jurisdiction. A limited number of district courts also exercise the subject-matter jurisdiction normally exercised by county courts.

The district courts also have jurisdiction in civil matters with a minimum monetary limit but no maximum limit. The amount of the lower limit has for many years been the subject of controversy, with differing opinions from the courts of appeal. House Bill 79 from the 82nd Legislature, 1st Called Session (2011), included a provision in Section 24.007(b) of the Government Code which was intended to resolve the dispute and to set the minimum jurisdiction of district courts at \$500. However, there is still a potential conflict between Article V, Section 8 of the Texas Constitution (which gives the district courts jurisdiction of all actions...except in cases where exclusive) and the amendment. Therefore, there are still differing opinions as to whether the

minimum monetary jurisdiction of the district courts is \$200.01 or \$500. In counties having statutory county courts, the district courts generally have exclusive jurisdiction in civil cases where the amount in controversy is \$200,000 or more, and concurrent jurisdiction with the statutory county courts in cases where the amount in controversy exceeds \$500 but is less than \$200,000.

The district courts may also hear contested matters in probate and guardianship cases and have general supervisory control over commissioners courts. In addition, district courts have the power to issue writs of habeas corpus, mandamus, injunction, certiorari, sequestration, attachment, garnishment, and all writs necessary to enforce their jurisdiction. Appeals from judgments of the district courts are to the courts of appeals (except appeals of death sentences).

A 1985 constitutional amendment established the Judicial Districts Board to reapportion Texas judicial districts, subject to legislative approval. The same amendment also allows for more than one judge per judicial district.

County-Level Courts

CONSTITUTIONAL COUNTY COURTS

The Texas Constitution provides for a county court in each of the 254 counties of the state, though all such courts do not exercise judicial functions. In populous counties, the "county judge" may devote his or her full attention to the administration of county government.

Generally, the constitutional county courts have:

- Concurrent jurisdiction with justice courts in civil cases where the matter in controversy exceeds \$200 but does not exceed \$10,000;
- Concurrent jurisdiction with the district courts in civil cases where the matter in controversy exceeds \$500 but does not exceed \$5,000;
- General jurisdiction over probate and guardianship cases;
- Juvenile jurisdiction; and
- Exclusive original jurisdiction over misdemeanors, other than those involving official misconduct, where punishment for the offense is by fine exceeding \$500 or a jail sentence not to exceed one year.

County courts generally have appellate jurisdiction (usually by trial de novo) over cases tried originally in the justice and municipal courts. Original and appellate judgments of the county courts may be appealed to the courts of appeals.

In 36 counties, the county court, by special statute, has been given concurrent jurisdiction with the justice courts in all civil matters over which the justice courts have jurisdiction. In counties with a population of 1.75 million or more, the county court has jurisdiction over truancy cases.

STATUTORY COUNTY COURTS AND PROBATE COURTS

Under its constitutional authorization to "...establish such other courts as it may deem necessary... [and to] conform the jurisdiction of the district and other inferior courts thereto," the Legislature created the first statutory county court in 1907 to relieve the county judge of some or all of the judicial duties of office.

Statutory County Courts include:

County courts at law County civil courts at law County criminal courts at law County criminal courts County criminal courts of appeal

Section 25.003 of the Texas Government Code provides statutory county courts with jurisdiction over all causes and proceedings prescribed by law for constitutional county courts. In general, statutory county courts that exercise civil jurisdiction concurrent with the constitutional county court also have concurrent civil jurisdiction with the district courts in: 1) civil cases in which the matter in controversy exceeds \$500 but does not exceed \$200,000, and 2) appeals of final rulings and decisions of the Texas Workers' Compensation Commission. However, the actual jurisdiction of each statutory county court varies considerably according to the statute under which it was created. A few statutory county courts even hear felony cases. In addition, some of these courts have been established to exercise subject-matter jurisdiction in only limited fields, such as civil, criminal, or appellate cases (from justice or municipal courts).

In general, statutory probate courts have general jurisdiction provided to probate courts by the Texas Estates Code, as well as the jurisdiction provided by law for a county court to hear and determine cases and matters instituted under various sections and chapters of the Texas Health and Safety Code.

Associate Judges

The Legislature has authorized the appointment of various judicial officers to assist the judges of the district courts and county-level courts. These judicial officers are usually known as associate judges. They have some, but not all, of the powers of the judges they assist.

JUDICIAL OFFICERS APPOINTED UNDER GOVERNMENT CODE, CHAPTER 54 AND CHAPTER 54A

Chapter 54A of the Government Code authorizes the appointment of criminal associate judges, civil associate judges, statutory probate court associate judges, and associate judges for juvenile matters to assist district and county-level judges with their caseloads. Chapter 54 also contains provisions for the appointment of masters, magistrates, and hearing officers in certain counties identified by population and the following counties: Bexar, Brazoria, Burnet, Cameron, Comal, Dallas, El Paso, Harris, Lubbock, Tarrant, Travis, and Webb.

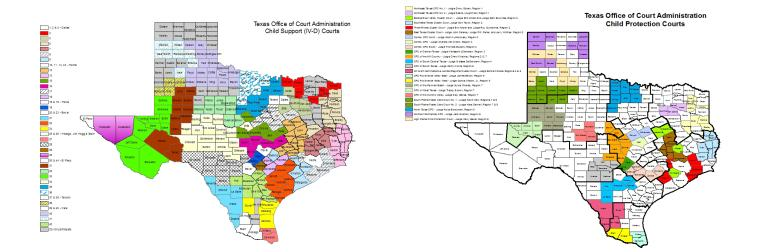
Cases are not directly filed with judicial officers, but are referred to them by district judges and county-level judges. Rather than rendering final orders, the judicial officers generally make recommendations to the referring court. Generally, judicial officers appointed under Chapter 54 and Chapter 54A of the Government Code are appointed by local judges with the consent of the county commissioners court, and the positions are funded by the county.

ASSOCIATE JUDGES APPOINTED UNDER FAMILY CODE, CHAPTER 201

Like judicial officers appointed under Chapter 54 and Chapter 54A of the Government Code, district and county-level judges refer certain cases to associate judges appointed under Chapter 201 of the Family Code.

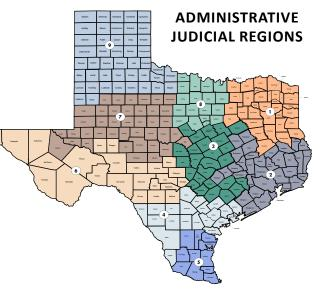
Three types of associate judges are appointed under Chapter 201. Associate judges authorized by Subchapter A of Chapter 201 are appointed by local judges with the consent of the commissioners court and are county employees. They are authorized to hear cases brought under Titles 1, 4 and 5 of the Family Code.

Associate judges authorized by Subchapters B and C of Chapter 201 are appointed by the presiding judge of the respective administrative judicial regions and are generally state employees.¹³ The associate judges appointed under Subchapter B are authorized to hear child support cases. Those appointed under Subchapter C are authorized to hear child support cases.



Assigned or Visiting Judges

The presiding judge of an administrative judicial region may assign a judge to handle a case or docket of an active judge in the region who is unable to preside (due to recusal, illness, vacation, etc.) or who needs assistance with a heavy docket or docket backlog. These "assigned judges" may be active judges of other courts in the region or may be individuals residing in the region who used to serve as active judges. Sections 74.054, 74.056, and 74.057 of the Government Code discuss the assignment of judges by the presiding judges and the chief justice of the Supreme Court.



¹³ The Harris County associate judge appointed under Subchapter C is a county employee.

Justice Courts

As amended in November 1983, the Texas Constitution provides that each county is to be divided, according to population, into at least one, and not more than eight, justice precincts, in each of which is to be elected one or more justices of the peace.

Generally, the justice courts have:

- Original jurisdiction in misdemeanor criminal cases where punishment upon conviction may be by fine only;
- Exclusive jurisdiction over civil matters when the amount in controversy does not exceed \$200;
- Concurrent jurisdiction with the county courts when the amount in controversy exceeds \$200 but does not exceed \$10,000;
- Exclusive jurisdiction over forcible entry and detainer (eviction) cases;
- Concurrent jurisdiction over repair and remedy cases; and
- Concurrent jurisdiction over truancy cases.

Trials in justice courts are not "of record." Appeals from these courts are by trial de novo in the constitutional county court, the county court at law, or the district court.

The justice of the peace also serves in the capacity of a committing magistrate, with the authority to issue warrants for the apprehension and arrest of persons charged with the commission of felony or misdemeanor offenses. As a magistrate, the justice of the peace may hold preliminary hearings, reduce testimony to writing, discharge the accused, or remand the accused to jail and set bail. In addition, the justice of the peace serves as the coroner in those counties where there is no provision for a medical examiner, serves as an ex officio notary public, and may perform marriage ceremonies for additional compensation.



Municipal Courts

Under its constitutional authority to create "such other courts as may be provided by law," the Legislature has created municipal courts in each incorporated municipality in the state. In lieu of a municipal court created by the Legislature, municipalities may choose to establish municipal courts of record.

The jurisdiction of municipal courts is provided in Chapters 29 and 30 of the Texas Government Code. Municipal courts have:

- Original and exclusive jurisdiction over criminal violations of certain municipal ordinances and airport board rules, orders, or resolutions that do not exceed \$2,000 in some instances and \$500 in others;
- Concurrent jurisdiction with the justice courts in certain misdemeanor criminal cases; and
- Concurrent jurisdiction over truancy cases.

In addition to the jurisdiction of a regular municipal court, municipal courts of record also have jurisdiction over criminal cases arising under ordinances authorized by certain provisions of the Local Government Code. The municipality may also provide by ordinance that a municipal court of record have additional jurisdiction in certain civil and criminal matters.

Municipal judges also serve in the capacity of a committing magistrate, with the authority to issue warrants for the apprehension and arrest of persons charged with the commission of felony or misdemeanor offenses. As a magistrate, the municipal judge may hold preliminary hearings, reduce testimony to writing, discharge the accused, or remand the accused to jail and set bail.

Trials in municipal courts are not generally "of record;" many appeals go to the county court, county court at law, or district court by a trial de novo. Appeals from municipal courts of record are generally heard in the county criminal courts, county criminal courts of appeal or municipal courts of appeal. If none of these courts exist in the county or municipality, appeals are to a county court at law.



Judicial Administration

The Texas Supreme Court has constitutional responsibility for the efficient administration of the judicial system and possesses the authority to make rules of administration applicable to the courts.¹⁴ Under the direction of the chief justice, the Office of Court Administration aids the Supreme Court in carrying out its administrative duties by providing administrative support and technical assistance to all courts in the state.

The Supreme Court and the Texas Legislature also receive recommendations on long-range planning and improvements in the administration of justice from the Texas Judicial Council, a 22-member policy-making body composed of two appointees from each level of court, as well as appointees from the Governor and legislative branches of government.

The chief justice of the Supreme Court, presiding judge of the Court of Criminal Appeals, chief justices of each of the courts of appeals, and judges of each of the trial courts are generally responsible for the administration of their respective courts. Furthermore, there is a local administrative district judge in each county, as well as a local administrative statutory county court judge in each county that has a statutory county court. In counties with two or more district courts, a local administrative district judge is elected by the district judges in the county for a term not to exceed two years.¹⁵ Similarly, in counties with two or more statutory county court judge is elected by the statutory county judges for a term not to exceed two years. The local administrative judge is charged with implementing the local rules of administration, supervising the expeditious movement of court caseloads, and other administrative duties.¹⁶

To aid in the administration of justice in the trial courts, the state is divided into nine administrative judicial regions. With the advice and consent of the Senate, the Governor appoints one of the active or retired district judges, or a retired appellate court judge who has district court experience residing in each region, as the presiding judge. The statutory probate court judges also select a presiding judge, who must be an active statutory probate court judge.

The chief justice of the Supreme Court may convene periodic conferences of the chief justices of the courts of appeals, as well as periodic conferences of the nine presiding judges to ensure the efficient administration of justice in the courts of the state.

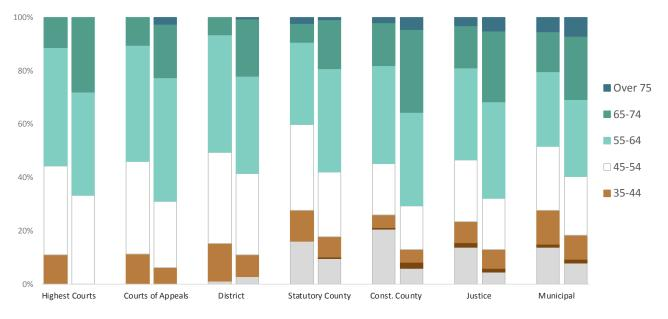
By statute, the Court has administrative control over judicial branch agencies and issues Administrative Orders to include orders for appointments to judicial boards, commissions, and task forces.

¹⁴ Article V, Section 31 of the Texas Constitution.

¹⁵ In accordance with Section 74.091 or Section 74.0911, Texas Government Code.

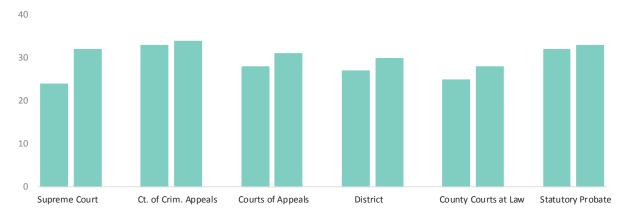
¹⁶ The administrative responsibilities of the local administrative judge are detailed in Section 74.092, Texas Government Code.

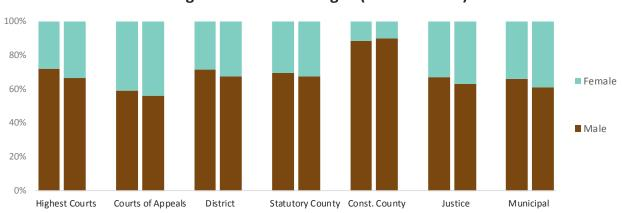
Profile of Appellate and Trial Court Judges



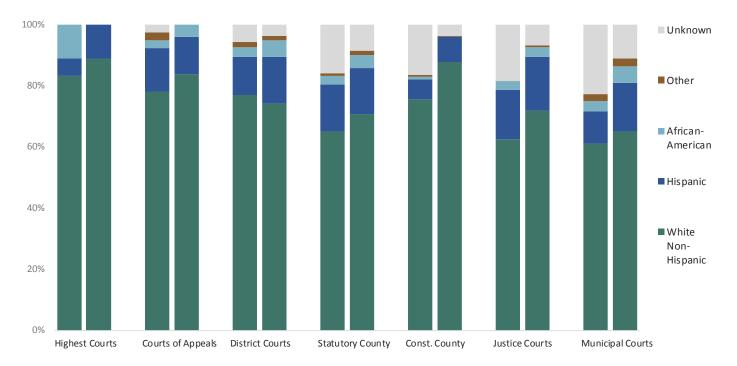
Change in Age of Judges (2007 to 2016)





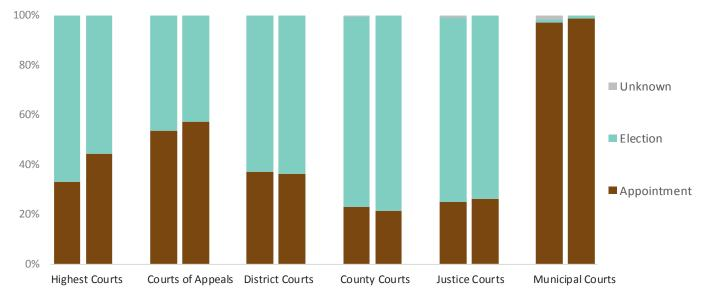


Change in Gender of Judges (2007 to 2016)




Change in Ethnicity of Judges (2007 to 2016)

Change in First Assumed Office on the Court By (2007 to 2016)

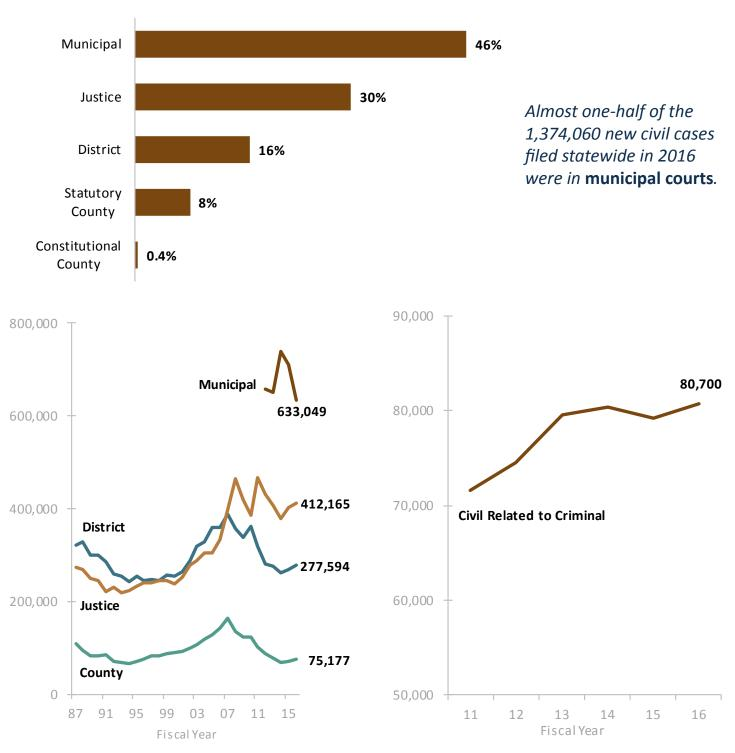


Statewide

Civil Cases	2
Family Cases	6
Criminal Cases	
Fine-Only Criminal Cases	
Juvenile Cases	
Probate and Guardianship Cases	
Mental Health Cases	
Assigned Judges	
5 5	

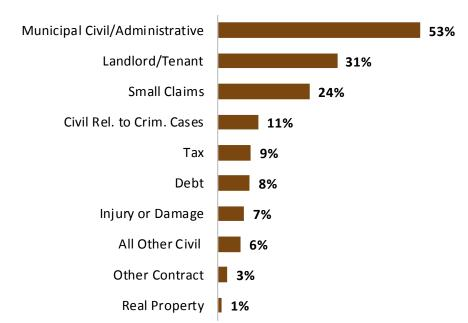


Civil Cases

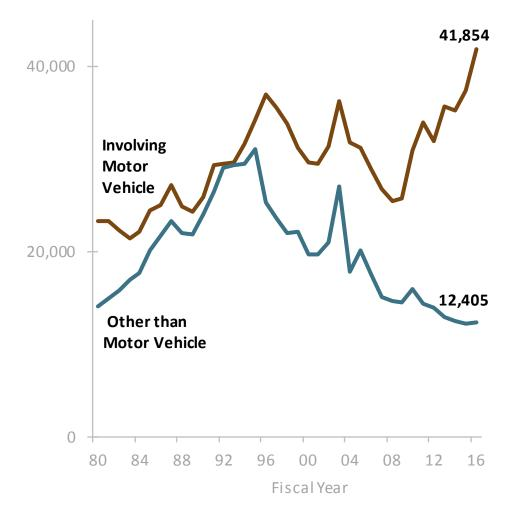


The number of new civil cases filed in the district, county and justice courts increased by three percent from 2015 to 2016. The number of civil/administrative cases filed in municipal courts declined 11 percent during the same period. In the district and county courts, the number of new civil cases related to criminal matters (i.e., bond forfeiture, occupational license, nondisclosure and other matters) increased two percent from the number filed in 2015.

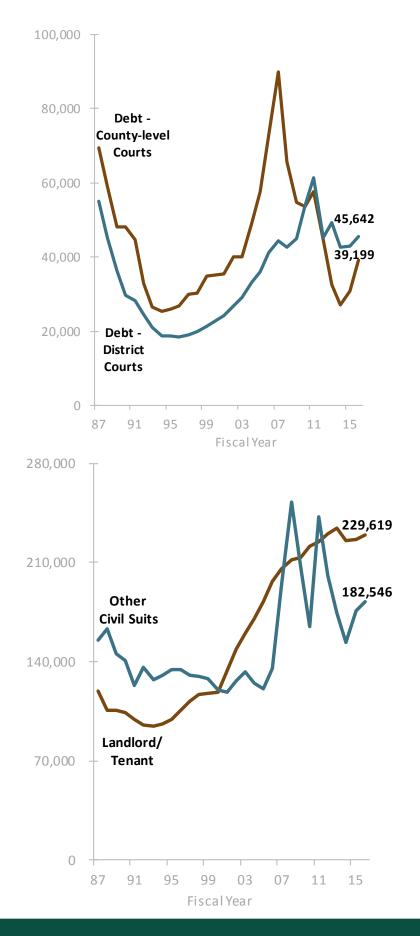
Civil Cases



Civil/administrative cases filed in the **municipal courts** *accounted for more than half of civil cases filed statewide in 2016.*

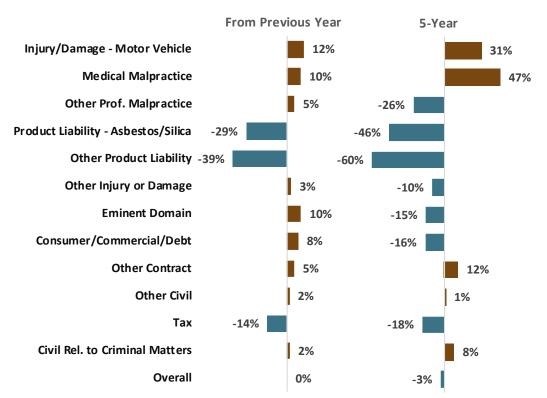


The number of new injury or damage cases filed involving a **motor vehicle** increased 12 percent from the previous year, reaching another all-time high. After five years of decline, the number of injury or damage cases **not involving a motor vehicle** increased by 1 percent from the number filed in 2015.



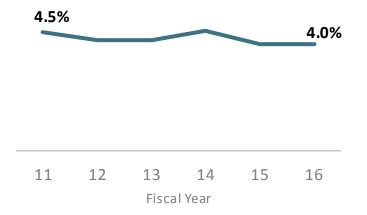
The number of new **debt** cases filed increased over the last two years by 45 percent in the county-level courts and by 7 percent in the district courts.

The number of new **landlord/tenant** cases filed in justice courts increased by two percent over the last 2 years, while other civil suits **(debt claims and small claims)** filed in justice courts increased by 19 percent.

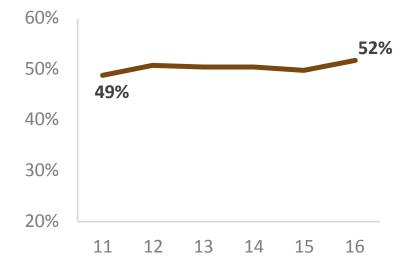


Change in New Cases Filed - District and County Courts

The number of new civil cases filed in district and county-level courts increased from the previous year in every category except for **product liability** and **tax** cases.

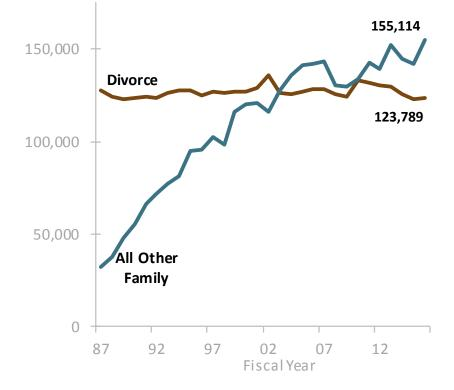


The plaintiff or petitioner was **self-represented** at the time of filing in four percent of civil cases filed in 2016.

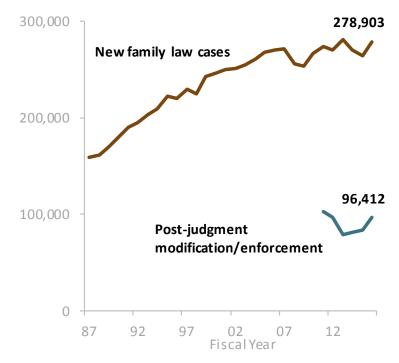


The number of new family cases filed slightly increased as a percentage of the district courts' and county courts' civil caseload (family, probate, mental health, and other civil cases).

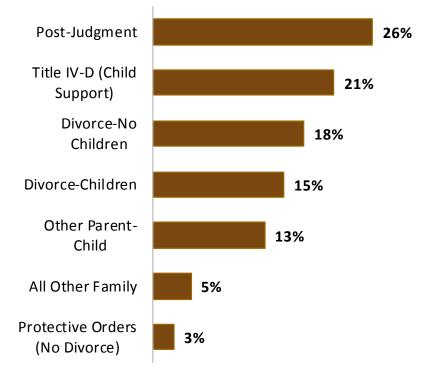




After falling to the lowest number since 1989, new **divorce** cases filed **increased** slightly in 2016. **All other family** cases (not including new post-judgment suits), however, increased by 9 percent to an all-time high.

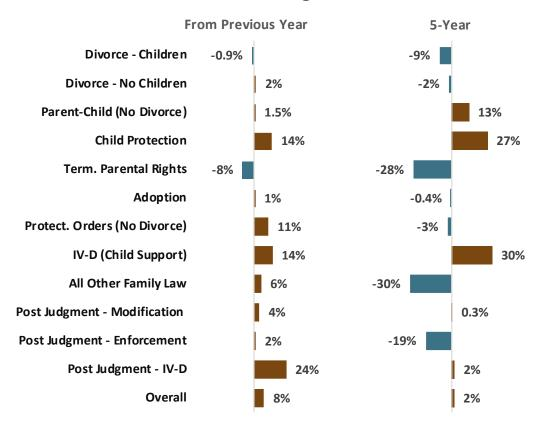


After a two-year decline, the number of **new** family cases filed increased 5 percent to the second highest level ever. The number of **post-judgment** cases filed also increased 16 percent from the previous year.



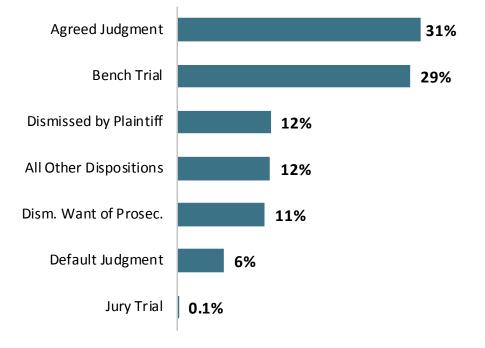
More than one-quarter of the 375,315 new family cases filed were **post-judgment suits for modification or enforcement**, and another 21 percent involved **Title IV-D** (child support) cases.

Family Cases

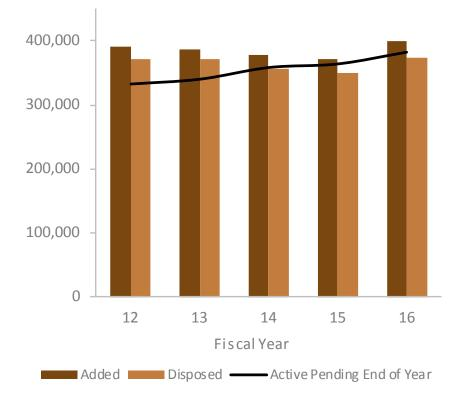


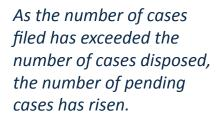
Change in New Cases Filed

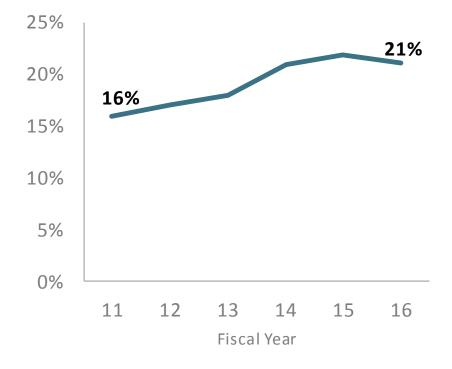
The number of new cases filed increased in every category except **divorce** cases involving children and termination of parental rights. The greatest percentage increases occurred in child protection cases, protective order cases not involving a divorce, and child support cases.



Nearly one-third of family cases were disposed of by agreed judgment in 2016. Only 0.1 percent of cases were decided by jury trial. A similar number were disposed by bench trial.

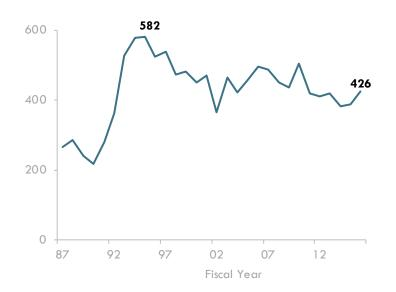




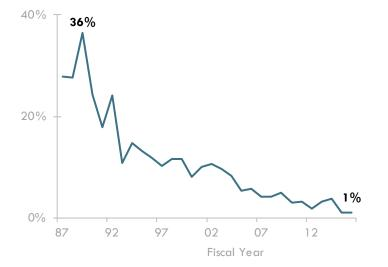


In approximately onefifth of family cases, the plaintiff or petitioner was **self-represented** at the time of filing.

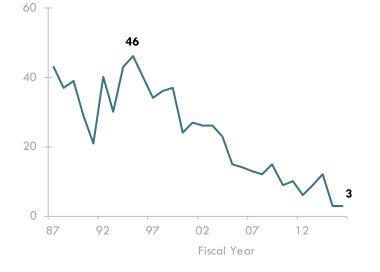
Criminal Cases



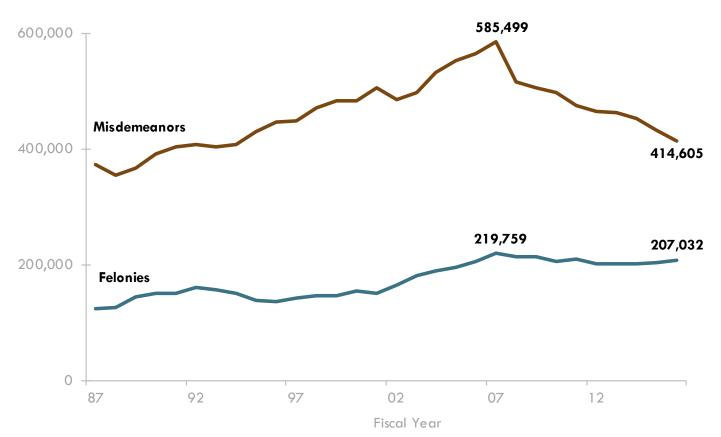
The number of new capital murder cases filed increased 10 percent from the number filed in the previous year.



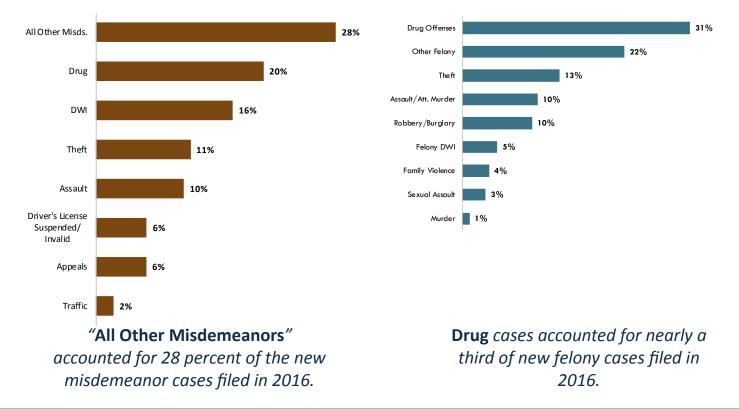
The percentage of capital murder convictions resulting in the death penalty generally declined from a high of 36 percent in 1989 (39 cases) to an all-time low of 1 percent (3 cases) in 2015 and in 2016.



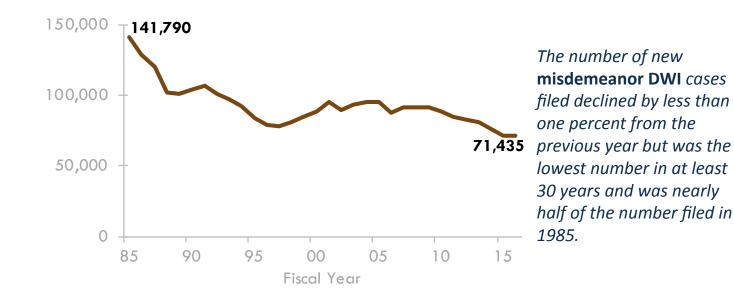
The number of **death sentences** declined from a high of 46 in 1995 to an all-time low of 3 in 2015 and in 2016.

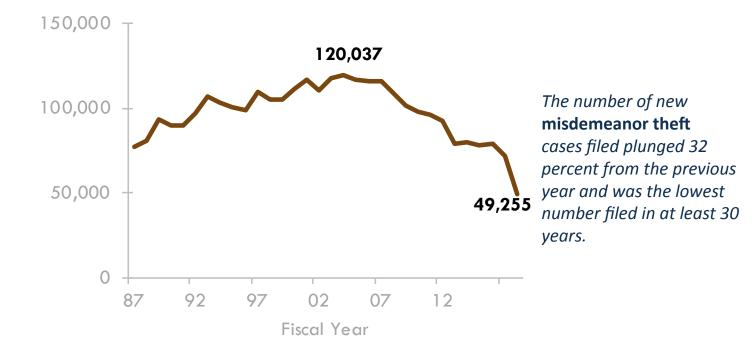


The number of **new misdemeanor** cases filed has fallen 29 percent from the peak in 2007 and is at its lowest rate since 1994. The number of new **felony** cases filed was 6 percent lower than the peak rate in 2007, but it has increased slightly each of the last four years.



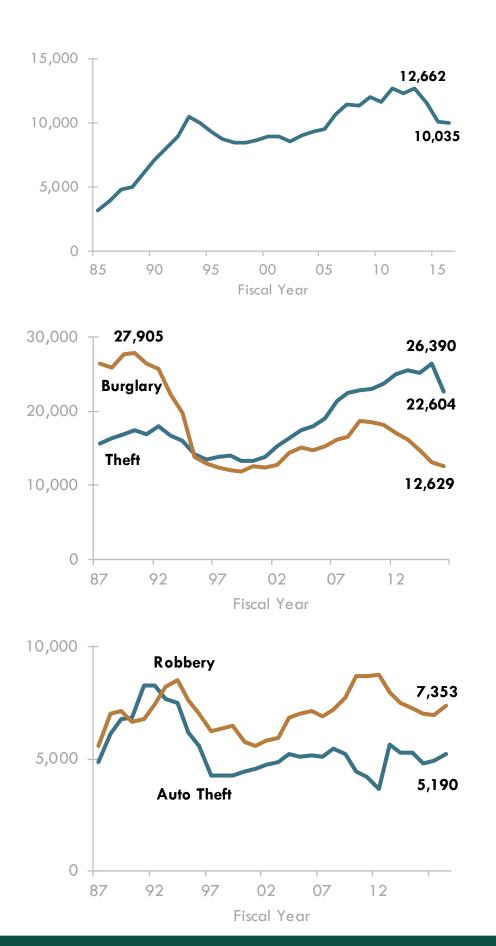
TEXAS JUDICIARY • FY 2016 ANNUAL STATISTICAL REPORT





TEXAS JUDICIARY • FY 2016 ANNUAL STATISTICAL REPORT

Criminal Cases

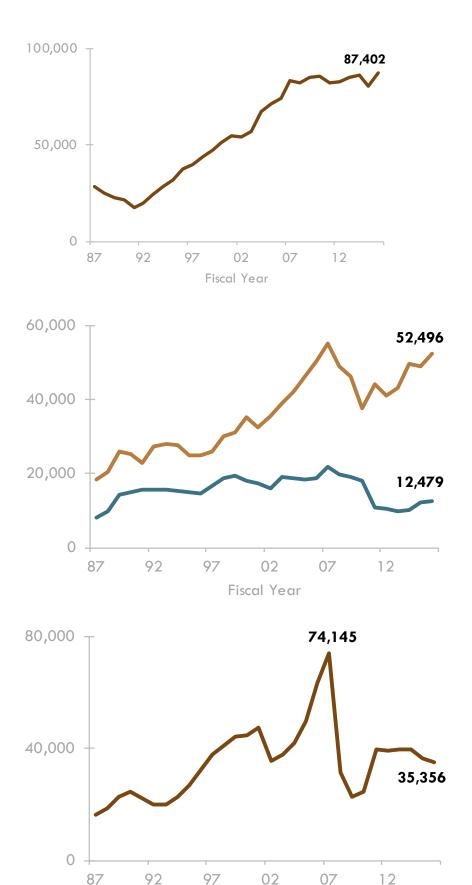


The number of new **felony DWI** cases filed also declined by less than one percent from the previous year but was 21 percent lower than the peak rate in 2013.

The number of new felony theft cases filed dropped 14 percent from the previous year, and burglary cases continued to decline.

The number of new robbery and auto theft cases filed increased from the previous year.

Criminal Cases



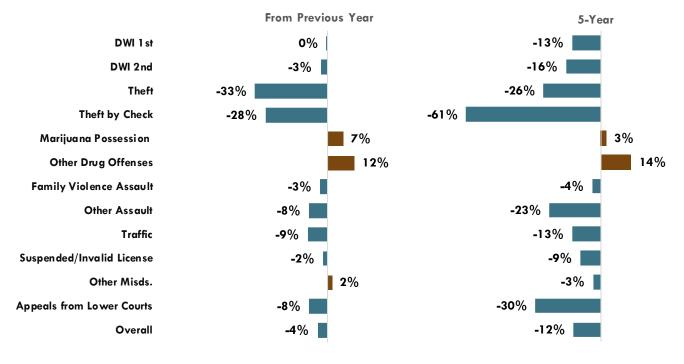
The number of new **misdemeanor drug** cases filed increased 9 percent from the previous year, reaching a new peak in filings in this category.

The number of new felony drug possession and drug/sale manufacture cases filed also increased from the previous year.

After remaining relatively level from 2011 to 2014, the number of new **traffic** cases filed declined in each of the last two years.

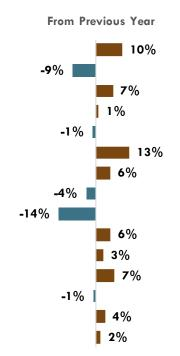
Fiscal Year

Criminal Cases

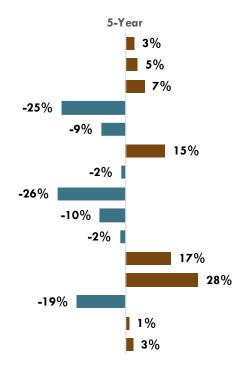


Change in New Misdemeanor Cases Filed

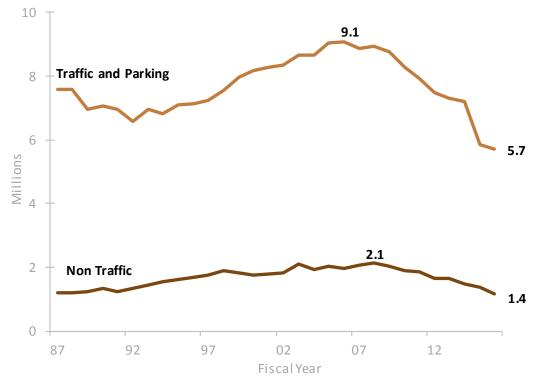
Change in New Felony Cases Filed



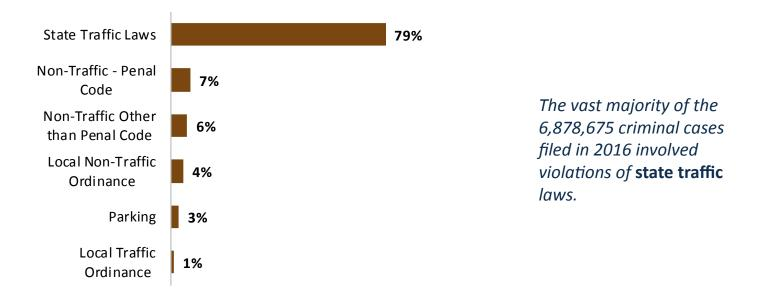
Capital Murder Murder, Manslaughter & Other Homicides Assault or Attempted Murder Sexual Assault of Adult Indeæncy/Sexual Assault of Child Family Violence Assault Robbery Burglary Theft Auto Theft Drug Sale/Manufacture Drug Possession Felony DWI Other Felony

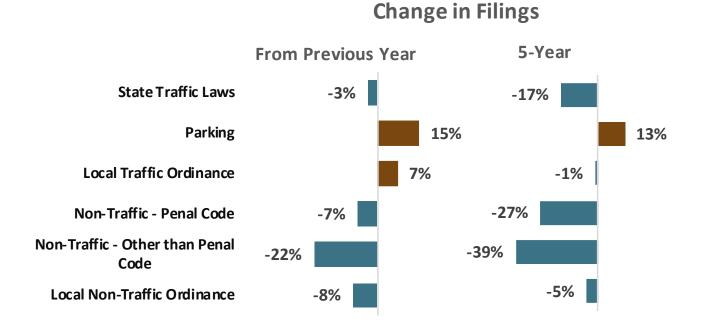


Overall



The number of new Class C misdemeanor **traffic and parking** cases filed fell 37 percent from its peak in 2006 and was its lowest in more than 30 years. The number of new **non-traffic** Class C misdemeanor cases filed was 45 percent lower than its peak in 2008 and was the lowest since 1991.



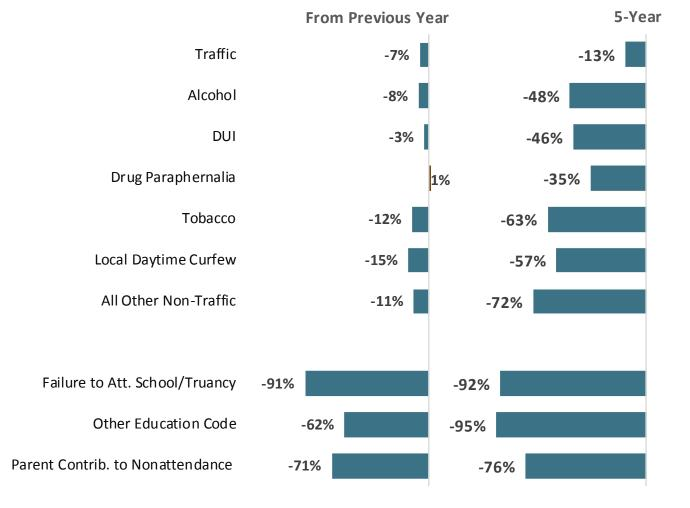


In 2016, the number of new Class C misdemeanor cases continued to decline in every category except in the parking and local traffic ordinance categories.

Class C Misdemeanors and Truancy

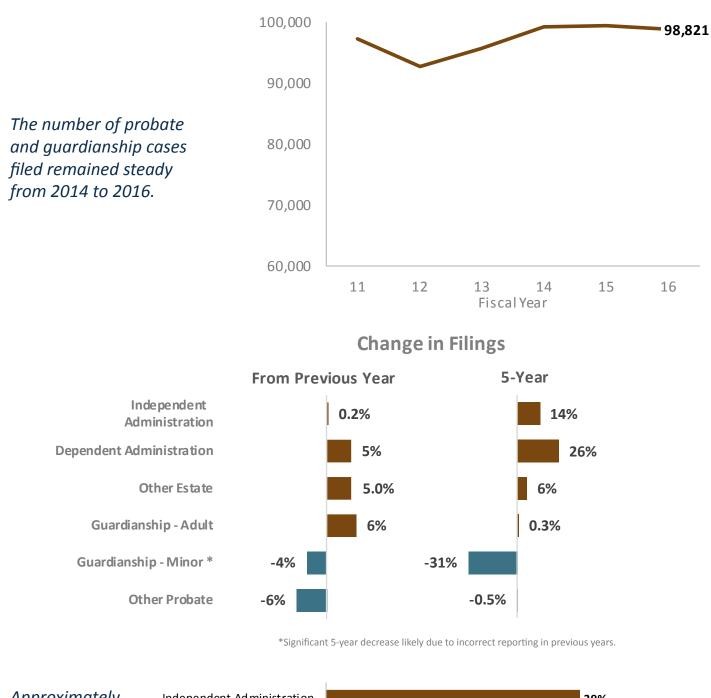
Class C misdemeanor cases involving juveniles or minors declined in every category over the past five years and continued to decline in 2016, except in the drug paraphernalia category, where the filing rate increased very slightly. In fiscal year 2014, changes to laws modifying how school police officers deal with students for misbehavior at school led to the virtual elimination of citations issued under the Education Code and likely contributed to declines in citations issued under other case categories.

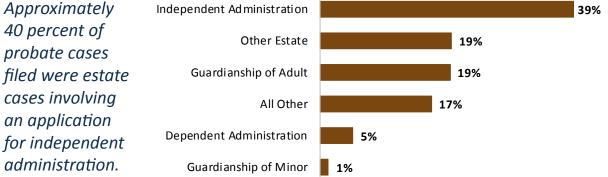
Changes to truancy laws that went into effect at the beginning of the fiscal year led to a more than 90 percent decline in truancy cases filed in the courts.



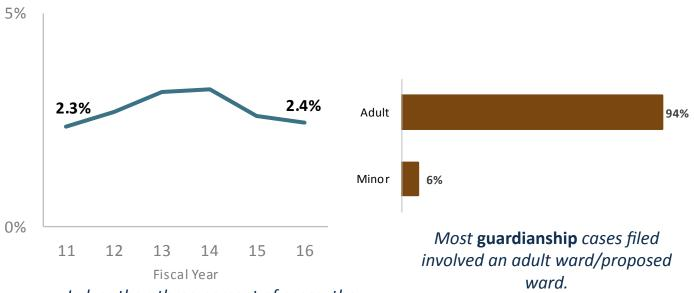
Change in New Cases Filed

Probate and Guardianship Cases

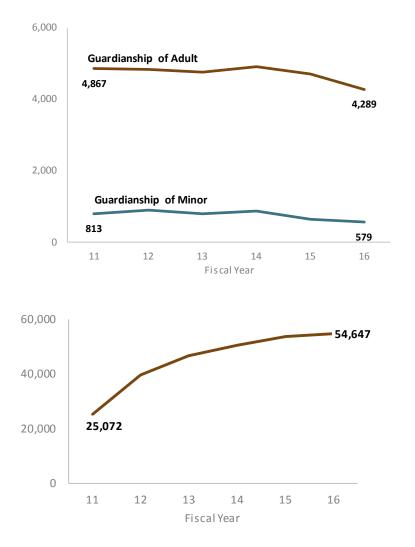




TEXAS JUDICIARY • FY 2016 ANNUAL STATISTICAL REPORT



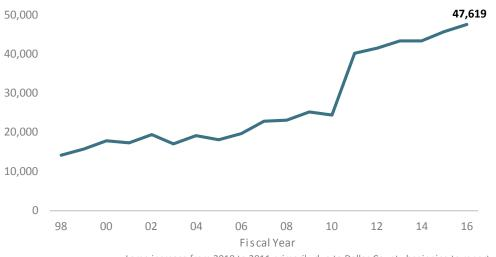
In less than three percent of cases, the plaintiff or petitioner was **self-represented** at the time of filing.



While total filings in adult guardianship cases increased from the previous year, the number of **new** cases filed decreased by 13 percent since 2014. New minor guardianship cases declined by 34 percent in the same period.

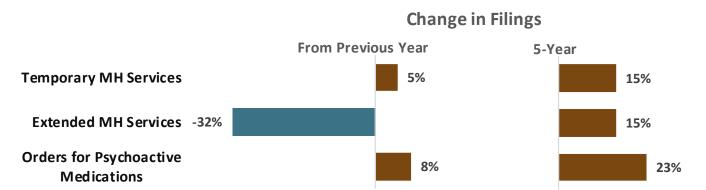
More than 54,000 guardianship cases were reported **active** as of the end of the fiscal year.

Applications for Involuntary Mental Health Services

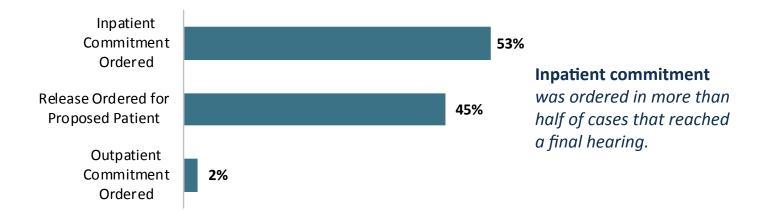


The number of applications filed for involuntary mental health commitment rose to an all-time high of more than 47,000 cases.

Large increase from 2010 to 2011 primarily due to Dallas County beginning to report



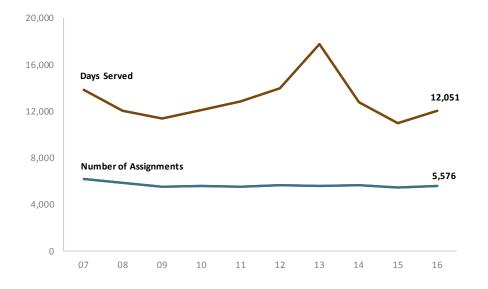
Applications for **temporary** mental health services, which account for 99 percent of applications filed, increased 15 percent over the last 5 years. Applications to authorize psychoactive medications rose by nearly 25 percent over that same period.



Assigned Judges

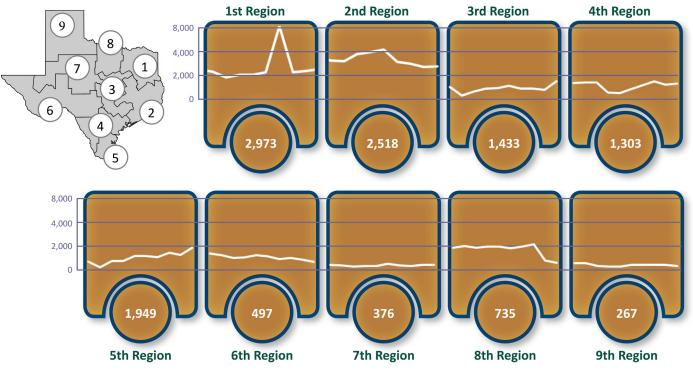
Statewide Trends

The presiding judge of an administrative judicial region may assign a judge to handle a case or docket of an active judge in the region who is unable to preside (due to recusal, illness, vacation, etc.) or who needs assistance with a heavy docket or docket backlog. These "assigned judges" may be active judges of other courts in the region or may be individuals residing in the region who used to serve as active judges.¹



The number of days served by assigned judges increased by 10 percent compared to the number served during the previous year.

Days Served by Region, 2007 to 2016

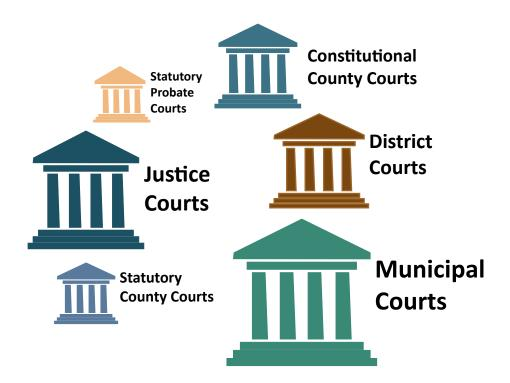


Assigned judges served 12,051 days on 5,576 assignments during the fiscal year.

1. Sections 74.054, 74.056, and 74.057 of the Government Code discuss the assignment of judges by the presiding judges and the chief justice of the Supreme Court.

Court-Level

Supreme Court of Texas	2
Court of Criminal Appeals	6
Courts of Appeals	
District Courts	14
Statutory County Courts	20
Constitutional County Courts	26
Justice Courts	31
Municipal Courts	
·	



Supreme Court of Texas

Court-Level Trends



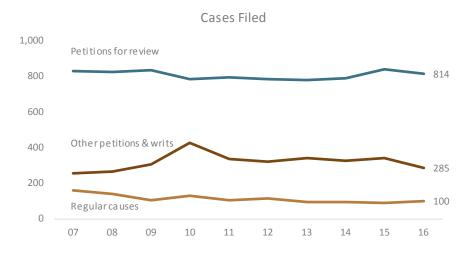
The Supreme Court has statewide, final appellate jurisdiction in most civil and juvenile cases. The Supreme Court's caseload can be broken down into three broad categories:

- Determining whether to grant review of the final judgment of a court of appeals (i.e., to grant or not grant a petition for review);
- Disposition of regular causes¹ (i.e., granted petitions for review, accepted petitions for writs of mandamus or habeas corpus, certified questions, accepted parental notification appeals, and direct appeals); and
- Disposition of numerous motions related to petitions and regular causes.

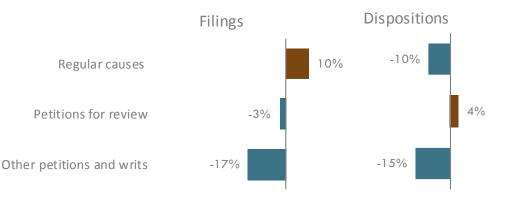
Much of the Supreme Court's time is spent determining which petitions for review will be granted, as it must consider all petitions for review that are filed. However, the Court exercises some control over its caseload in deciding which petitions will be granted. The Court usually takes only those cases that present the most significant Texas legal issues in need of clarification.

Caseload and Outcomes

The number of regular causes added to the court's docket increased slightly from the previous year, while the number of petitions for review and other petitions and writs declined.

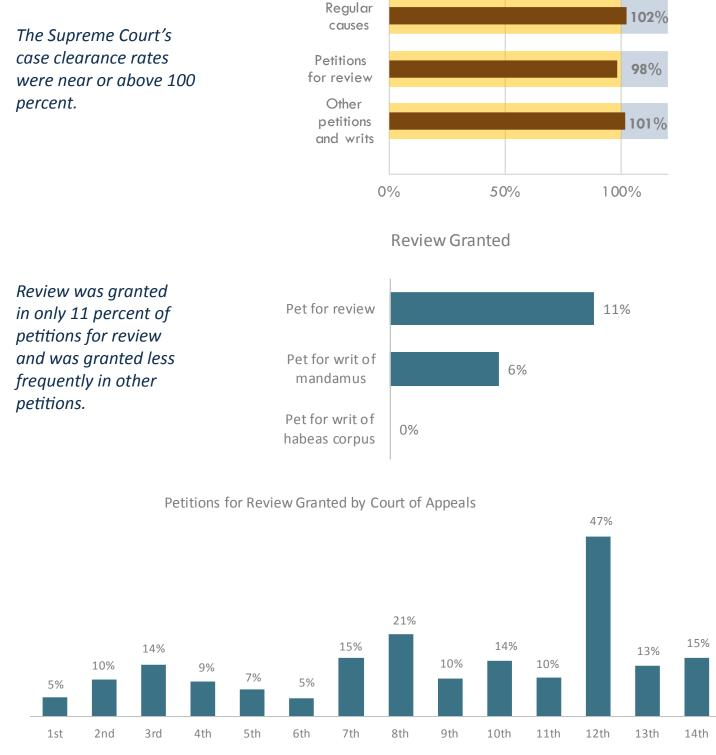






1. "Regular causes" involve cases in which four or more of the justices of the Supreme Court have decided in conference that a petition for review, petition for writ of mandamus or habeas corpus, or parental notification appeal should be reviewed. Regular causes also include direct appeals the court has agreed to review and questions of law certified to it by a federal appellate court that the court has agreed to answer. Most regular causes are set for oral argument in open court and are reported in written opinions. However, a petition may be granted and an unsigned opinion (per curiam) issued without oral argument if at least six members of the court vote accordingly.

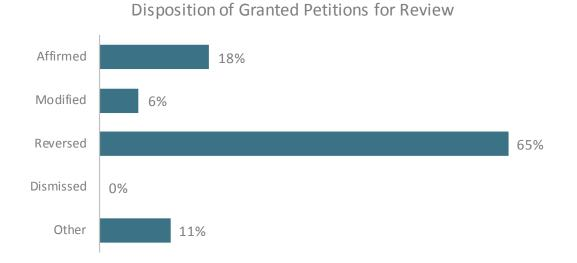
Supreme Court of Texas



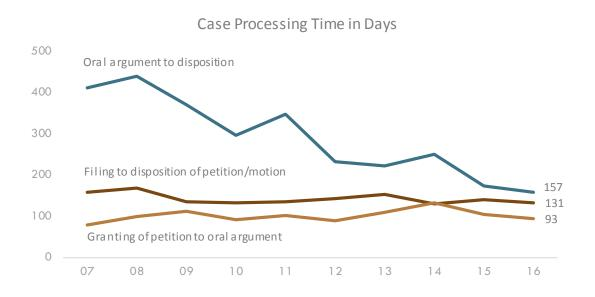
Clearance Rates

Review was granted in the largest percentage of cases appealed from the 12th *Court of Appeals in Tyler. However, the* 12th *Court had the lowest number of appeals statewide.*

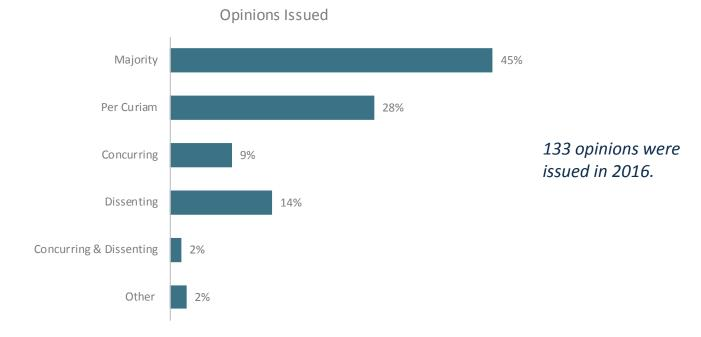
Approximately two-thirds of granted petitions for review were reversed.



All 3 case processing times fell to the lowest level since data collection began in 2005.

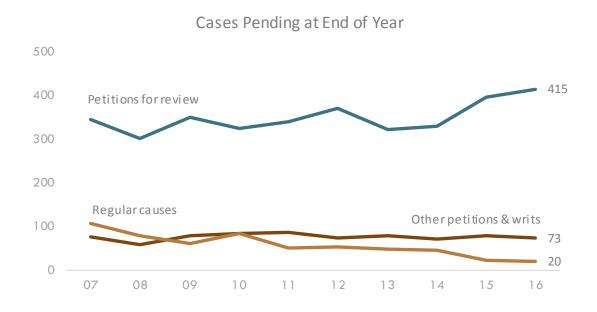


Opinions



Pending Cases

The number of regular causes pending at the end of the year was the lowest number since at least 1984.

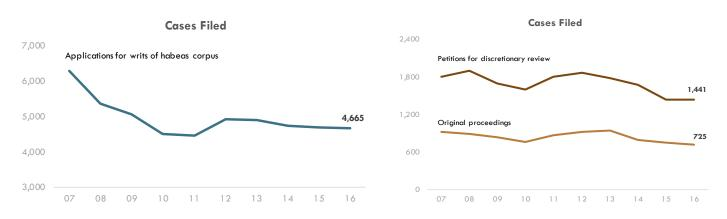




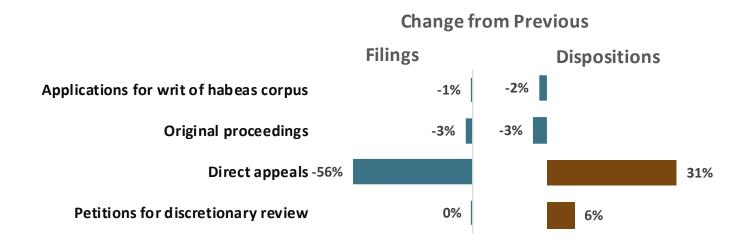
Court of Criminal Appeals

The Court of Criminal Appeals is the highest state court for criminal appeals. Its caseload consists of both mandatory and discretionary matters. Appeals of all cases that result in the death penalty are automatically directed to the Court of Criminal Appeals from the trial court level. A significant portion of the Court's workload also involves the mandatory review of applications for post-conviction habeas corpus relief in felony cases without a death penalty, over which the Court has sole authority. In addition, decisions made by the intermediate courts of appeals in criminal cases may be appealed to the Court of Criminal Appeals by petition for discretionary review, which may be filed by the State, the defendant, or both. However, the Court may also review a decision on its own motion.

Caseload and Outcomes



In 2016, mandatory matters (applications for writs of habeas corpus, original proceedings, and direct appeals) comprised 79 percent of all cases added to the court's docket.

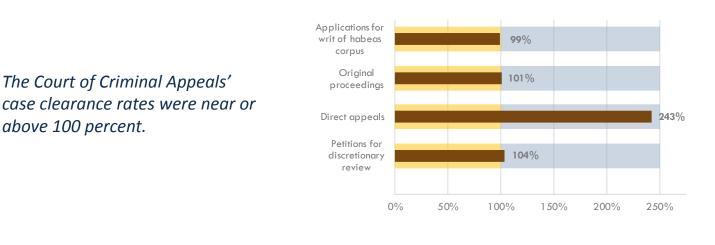


Filings declined slightly in every category, except direct appeals, which dropped by more than half from 16 cases in 2015 to 7 cases 2016.

Court of Criminal Appeals

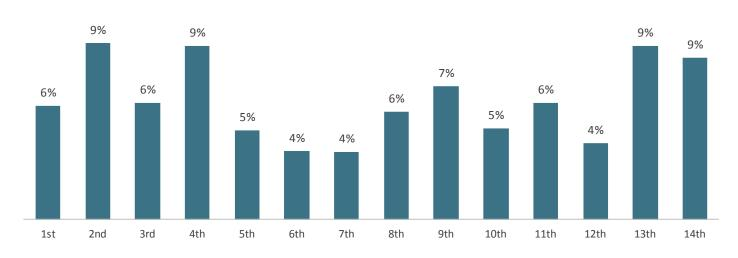
Clearance Rates

Court-Level Trends



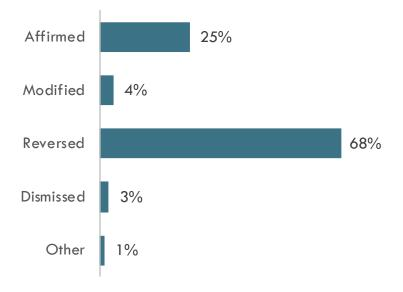
Review was granted in less than 7 percent of petitions for discretionary review and was Apps for writ of habeas corpus granted less frequently in other matters.

Petitions for Discretionary Review Granted by Court of Appeals



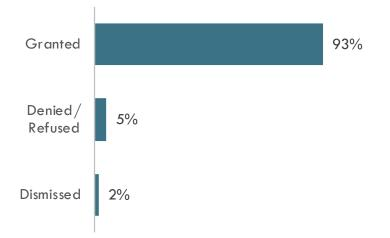
The percentage of petitions granted review from each court of appeals varied from 4 to 9 percent.

Disposition of Granted Petitions for Discretionary Review

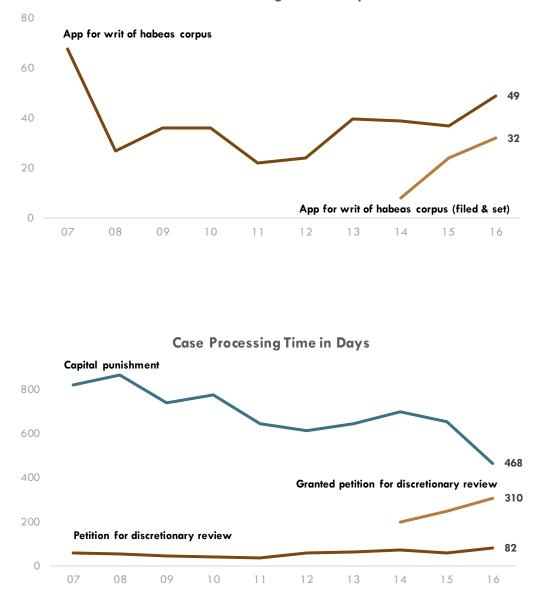


Nearly 70 percent of granted petitions for discretionary review were reversed.





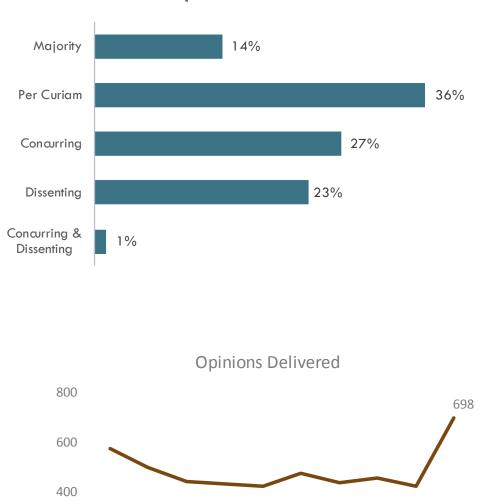
Habeas Corpus relief was granted in most of the cases that were filed and set (granted review).



Case Processing Time in Days

In 2016, the time from filing to disposition for cases involving capital punishment fell to 468 days.

Opinions



Opinions Issued

The number of opinions delivered by judges of the Court of Criminal Appeals increased by 64 percent over the previous year and was the highest number since 2000.

Courts of Appeals

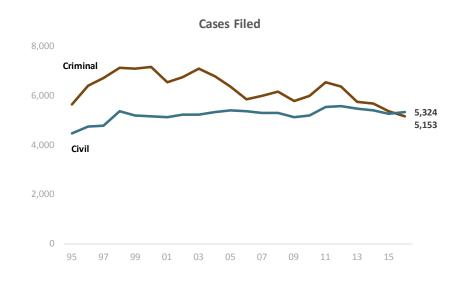
Each of the 14 courts of appeals has jurisdiction over appeals from the trial courts located in its respective district. The appeals heard in these courts are based upon the "record" (a written transcription of the testimony given, exhibits introduced, and the documents filed in the trial court) and the written and oral arguments of the appellate lawyers. The courts of appeals do not receive testimony or hear witnesses in considering the cases on appeal, but they may hear oral argument on the issues under consideration.

Caseload and Outcomes

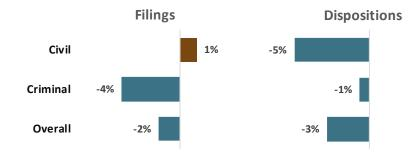
The number of cases filed in 2016 was the lowest number since 1995.

The number of civil cases added in 2016 surpassed the number of criminal cases added for the first time since 1981, when the courts of appeals started hearing criminal cases.

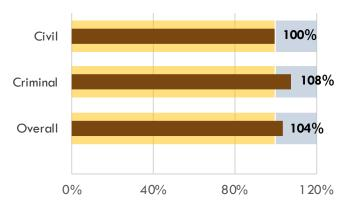
The number of civil cases filed increased for the first time since 2012, while the number of criminal cases filed continued to decline.



Change from Previous Year



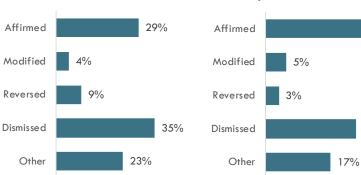
Clearance Rates



The courts' case clearance rates were near or above 100 percent for both civil and criminal cases.

Disposition of Civil Cases

Courts of Appeals



Disposition of Criminal Cases

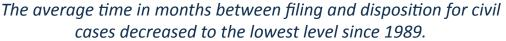
24%

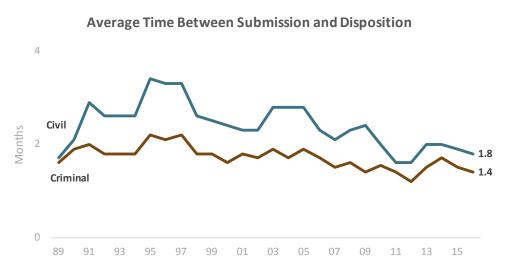
The largest share of civil cases was dismissed, while the largest share of criminal cases was affirmed.

50%





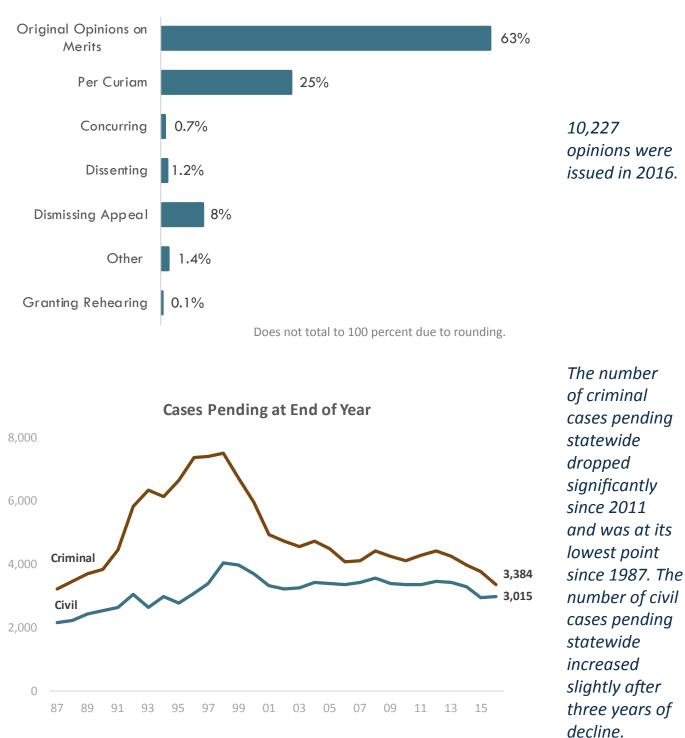




The average time in months between submission and disposition continued to decrease in civil and criminal cases.

The time from filing to submission is the time between the receipt of a notice of appeal or petition by the clerk's office and the point at which the complete record and all required briefings are filed in the case. Once complete, the case is set for submission, which is the period during which the court has the most control to move the case to disposition.

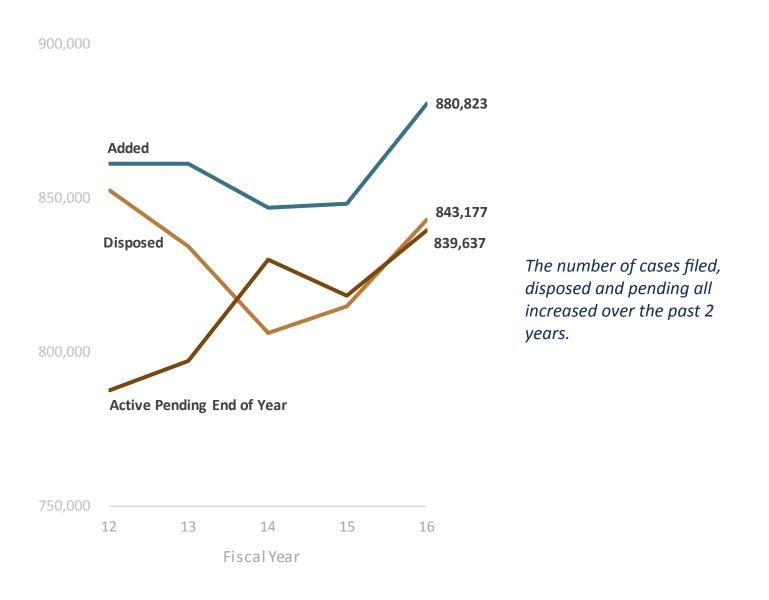
Courts of Appeals



The district courts are the trial courts of general jurisdiction of Texas. The geographical area served by each court is established by the Legislature, but each county must be served by at least one district court. In sparsely populated areas of the State, several counties may be served by a single district court, while an urban county may be served by many district courts.

District courts have original jurisdiction in felony criminal cases, divorce cases, cases involving title to land, election contest cases, civil matters in which the amount of money or damages involved is \$200 or more, and any matters in which jurisdiction is not placed in another trial court. District courts also hear most of the juvenile delinquency cases in the state.

Caseload and Outcomes



Criminal

Civil Rel. to

Family

Juvenile

Overall

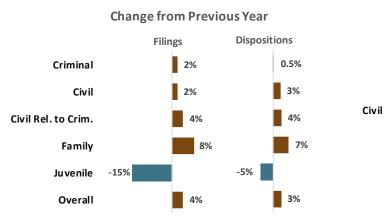
0%

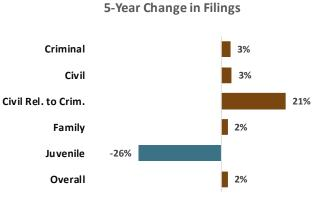
20%

Civil

Crim.

District Courts





97%

97%

94%

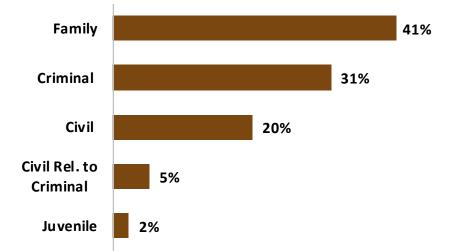
75%

103%

96%

1 20%

The clearance rates for cases in the district courts were near or exceeded 100 percent, except in family law cases.



40%

60%

80%

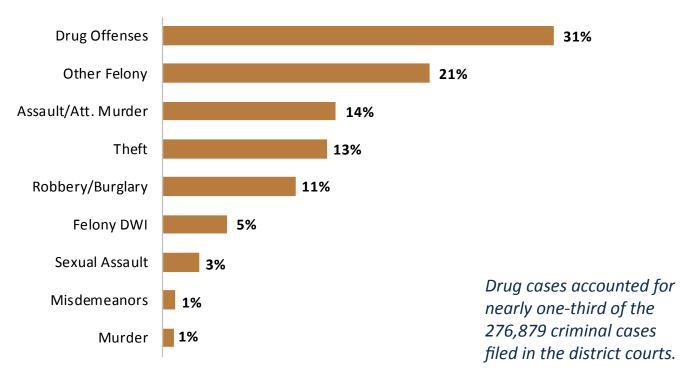
100%

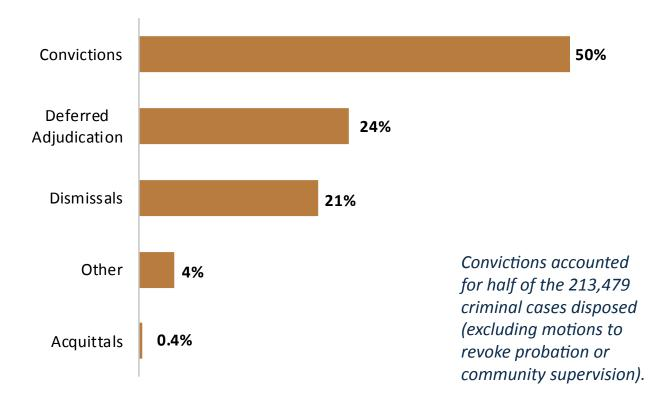
More than 40 percent of the 880,823 cases filed in district courts were family cases.

Clearance Rates

District Courts

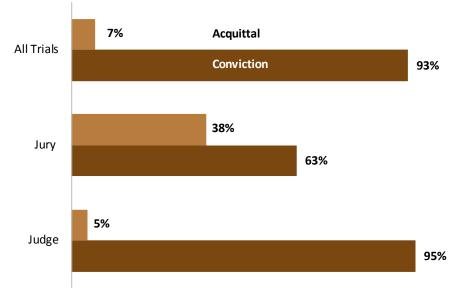
Criminal Cases





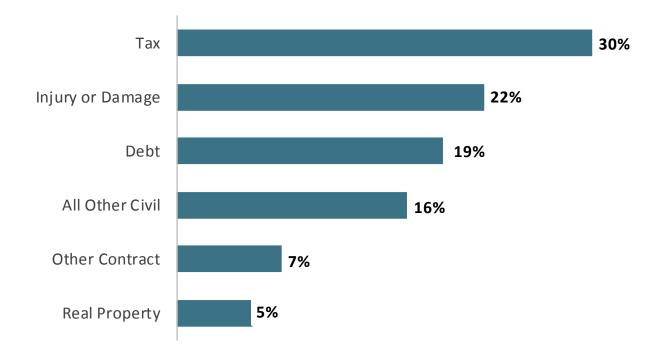
District Courts

Court-Level Trends



1.2 percent of cases were disposed of by jury trial, and 1.9 percent were disposed of by trial by judge.

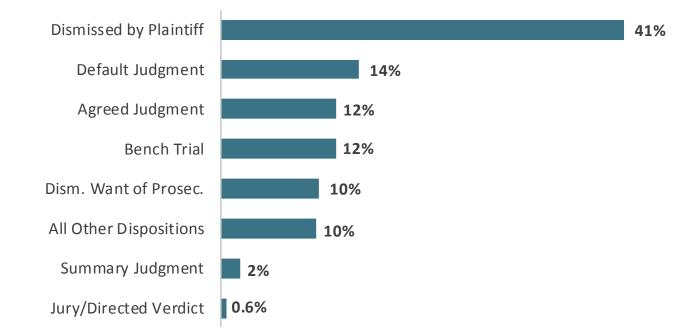
Most trials by judge resulted in conviction. More than onethird of trials by jury resulted in acquittal.



Civil Cases

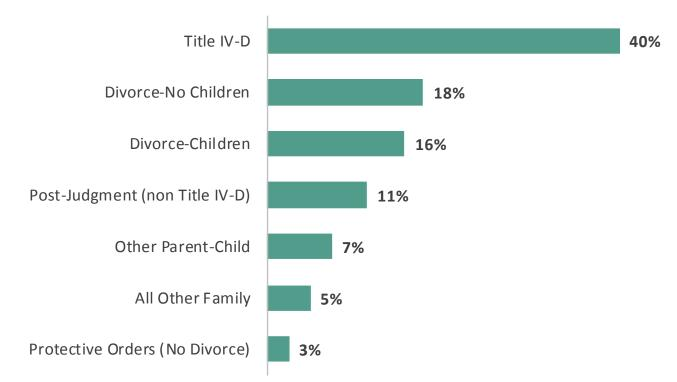
Excluding the nearly 47,000 civil cases related to criminal matters, tax cases accounted for the largest share of the other 177,684 civil cases filed.

District Courts



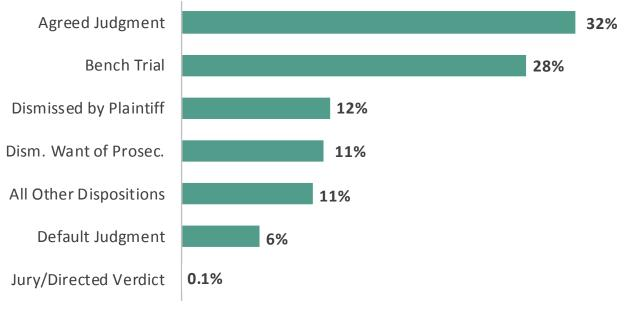
Excluding civil cases related to criminal matters, more than 40 percent of the 173,058 cases disposed were dismissed by the plaintiff.


Family Cases

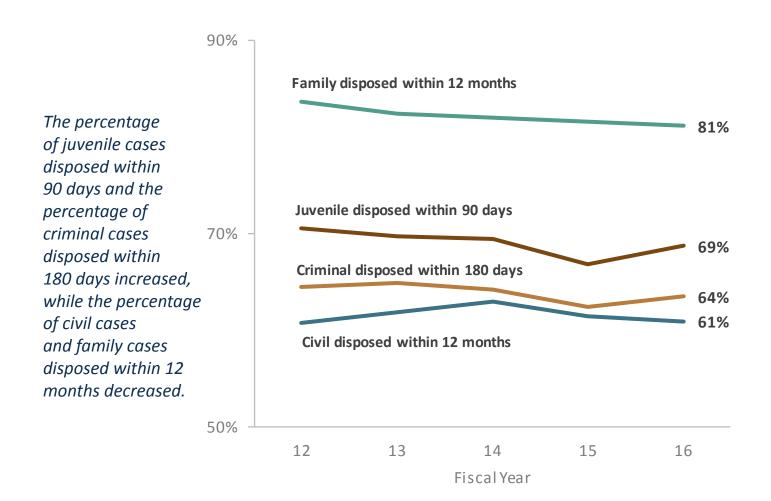


Title IV-D (child support) cases accounted for 40 percent of the 337,387 family cases filed.

District Courts







County Courts at Law

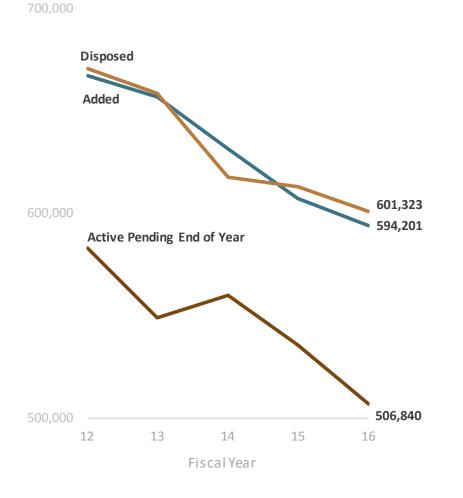
Because the Constitution limits each county to a single county court, the Legislature has created statutory county courts at law in more populous counties to aid the single county court in its judicial functions. Statutory county courts have jurisdiction over all causes and proceedings prescribed by law for constitutional county courts.

In general, statutory county courts that exercise civil jurisdiction concurrent with the constitutional county court also have concurrent civil jurisdiction with the district courts in: 1) civil cases in which the matter in controversy exceeds \$500 but does not exceed \$200,000 and 2) appeals of final rulings and decisions of the Texas Workers' Compensation Commission. However, the actual jurisdiction of each statutory county court varies considerably according to the statute under which it was created. A few statutory county courts even hear felony cases.

Statutory Probate Courts

The Legislature has created specialized probate courts in the more populous counties to hear probate matters exclusively. Statutory probate courts have original and exclusive jurisdiction over their counties' probate matters, guardianship cases, and mental health commitments.

Caseload and Outcomes

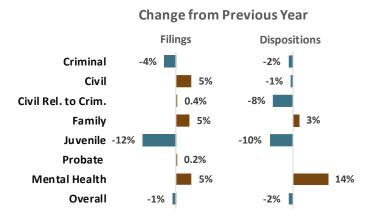


In 2016, 89 of the state's 254 counties had at least one county court at law in operation. There was also one court that served three counties. Statutory probate courts are located in 10 of the state's 15 largest metropolitan areas.

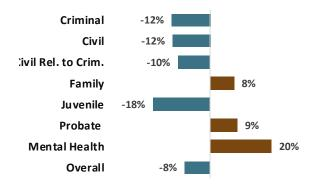
The numbers of filings, dispositions, and pending cases have all declined over the last 5 years.

Statutory County Courts

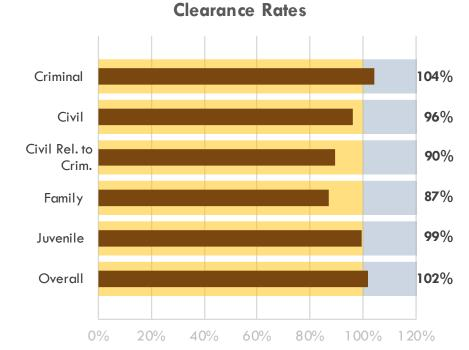
Court-Level Trends



5-Year Change in Filings

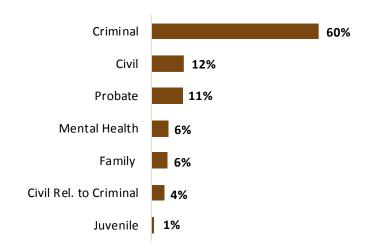


Data on probate case dispositions are not collected



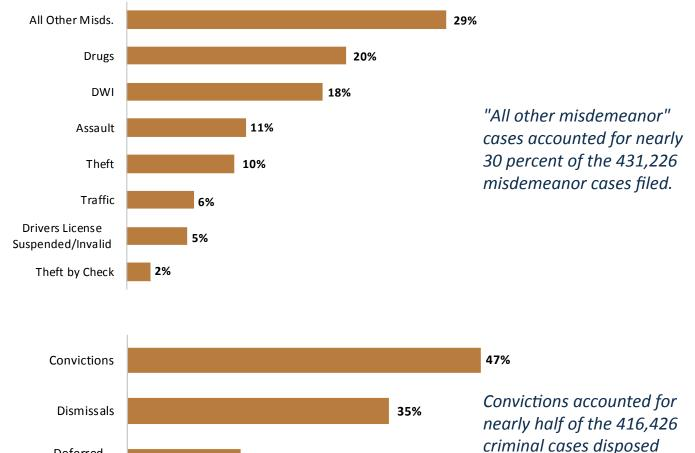
The clearance rates for cases in the statutory county courts were near or exceeded 100 percent, except in family law cases and cases related to criminal matters.

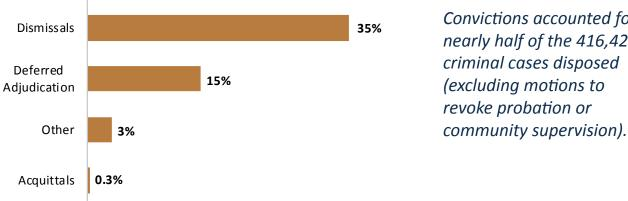
Statutory County Courts



The majority of the 715,704 cases filed in statutory county courts were criminal cases.

Criminal Cases



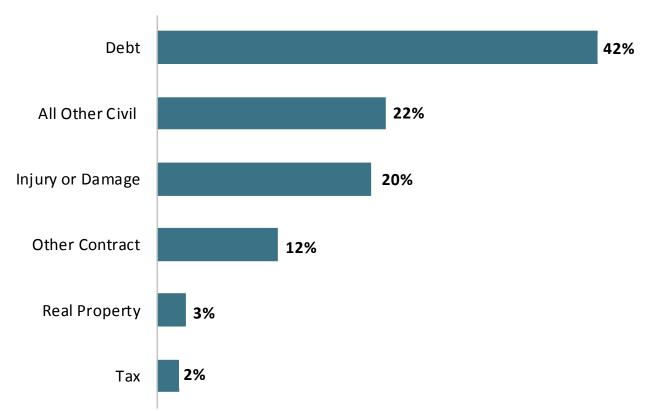


Statutory County Courts

Court-Level Trends

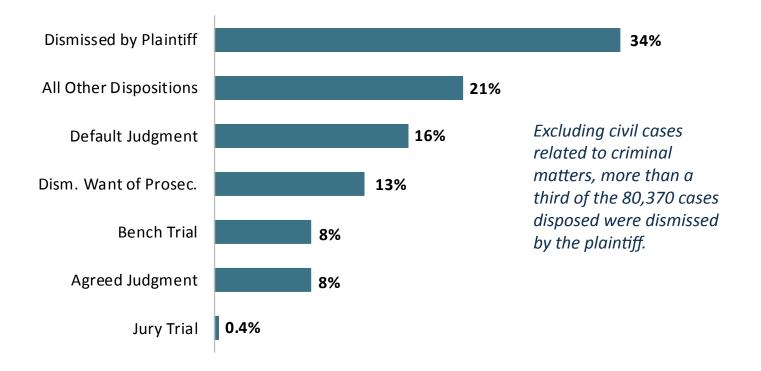
0.6 percent of cases were disposed of 40% Acquittal All by jury trial, and Trials 60% Conviction 0.2 percent were disposed of by trial by judge. 40% Jury A majority of trials, 60% whether by judge or by jury, resulted 42% in conviction. Judge Forty percent of all 58% trials resulted in acquittal.

Civil Cases

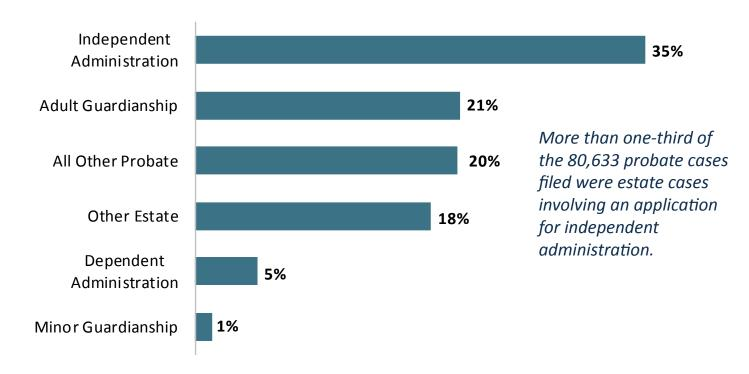


Excluding the more than 32,000 civil cases related to criminal matters (i.e., bond forfeiture, occupational license, nondisclosure, and other matters), debt cases accounted for more than 40 percent of the 83,501 other civil cases filed.

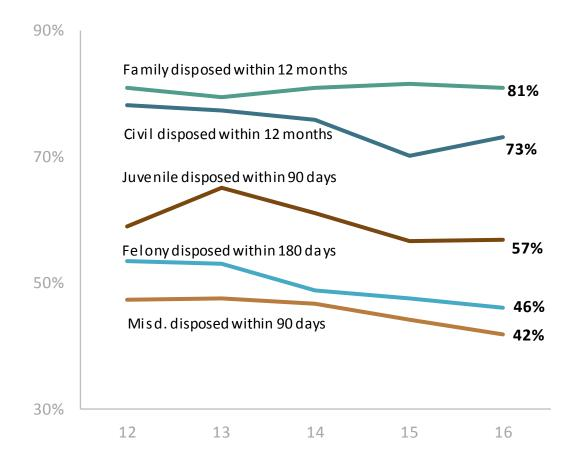
Statutory County Courts



Probate and Guardianship Cases



Case Processing Times

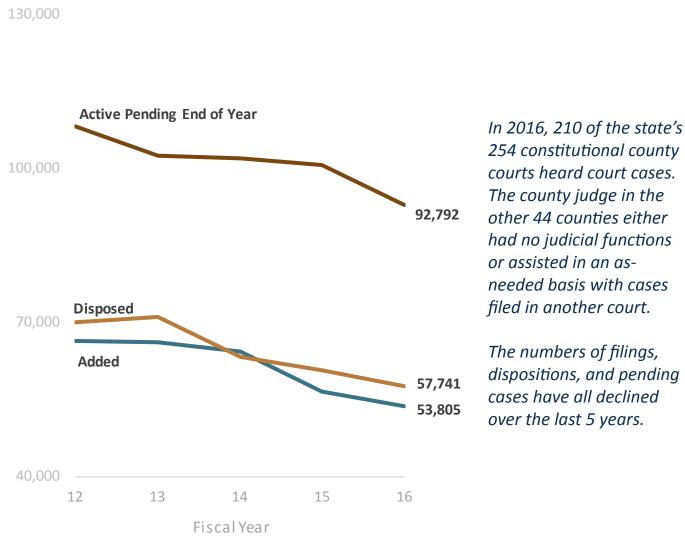


The percentage of misdemeanor cases disposed within 90 days and the percentage of felony cases disposed within 180 days declined, while the percentage of civil cases disposed within 12 months increased. The percentage of family cases disposed within 12 months and the percentage of juvenile cases disposed within 90 days remained steady.

The Texas Constitution provides for a county court in each of the 254 counties of the state, though not all of these courts have judicial functions. In the more populous counties, the county judge may devote his or her full attention to the administration of county government.

The constitutional county courts have original jurisdiction over all criminal cases involving Class A and Class B misdemeanors, which are the more serious minor offenses. They have jurisdiction in civil cases where the matter in controversy is between \$200 and \$10,000, as well as in juvenile, probate, and mental health cases. The courts typically also have appellate jurisdiction in cases appealed from justice of the peace and municipal courts.

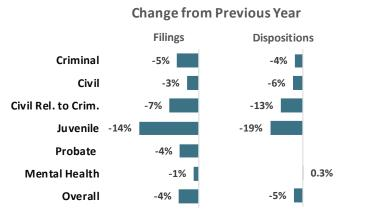
Caseload and Outcomes



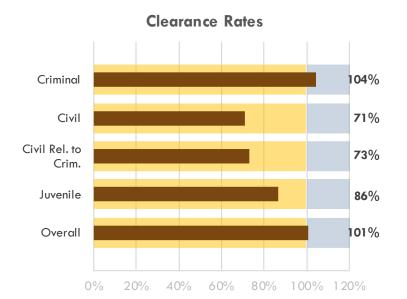
Probate and mental health cases not included.

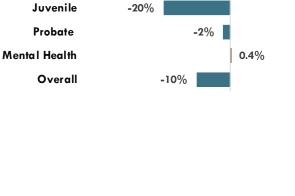
Constitutional County Courts

Court-Level Trends

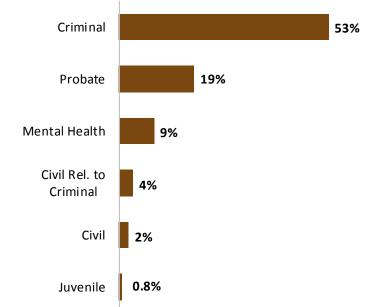


* Data on probate case dispositions are not collected.





The clearance rates for cases in the constitutional county courts exceeded 100 percent in criminal cases, but were significantly lower in the other case types.



The majority of the 84,058 cases filed in constitutional county courts were criminal cases.

5-Year Change in Filings

-14%

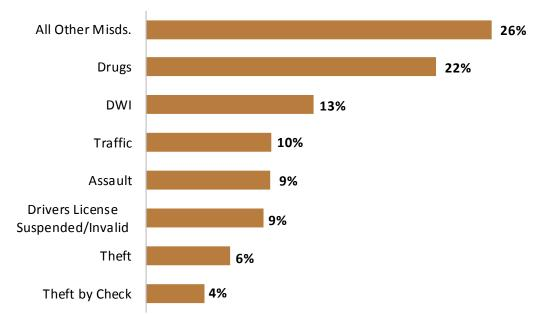
7%

Criminal

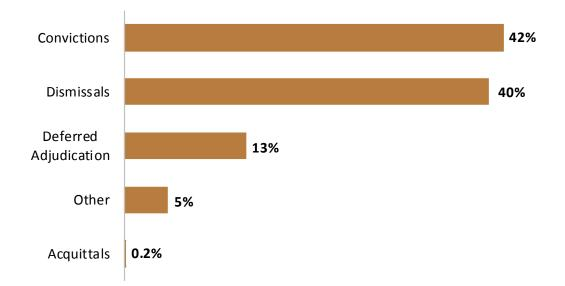
Juvenile

Civil Rel. to Crim.

Civil -34%

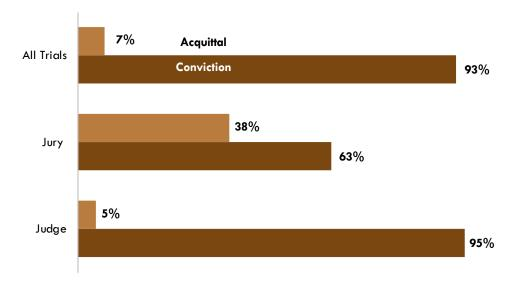


"All other misdemeanor" cases accounted for more than one-quarter of the 50,754 misdemeanor cases filed, and drug cases accounted for nearly another quarter of incoming cases.



Convictions were the most common outcome in the 49,644 criminal cases disposed (excluding motions to revoke probation or community supervision), but dismissals accounted for almost as large a share as convictions.

Constitutional County Courts



3 percent of cases were disposed of by trial by judge, and 0.2 percent were disposed of by jury trial.

Most trials by judge and more than 60 percent of trials by jury resulted in conviction.

The majority of the

cases (i.e., bond

5,769 civil cases filed were related to criminal

forfeiture, occupational

license, nondisclosure,

and other matters).

Excluding civil cases related to criminal

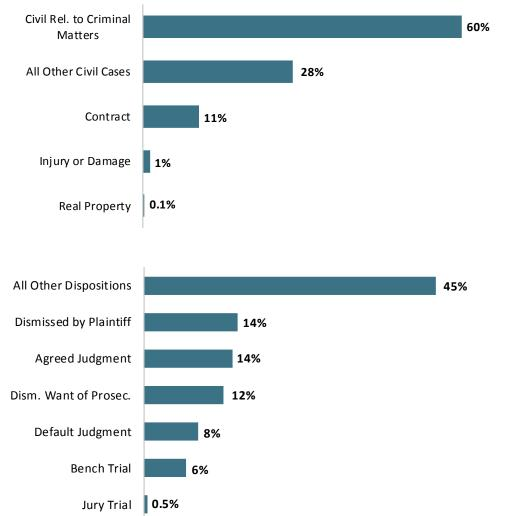
matters, nearly half of

the 1,637 cases disposed of were reported under

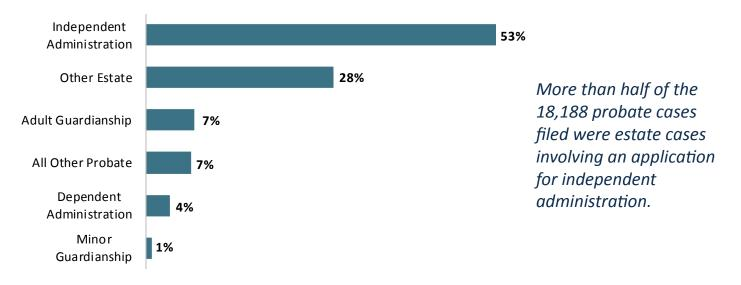
"all other dispositions,"

a catchall category.

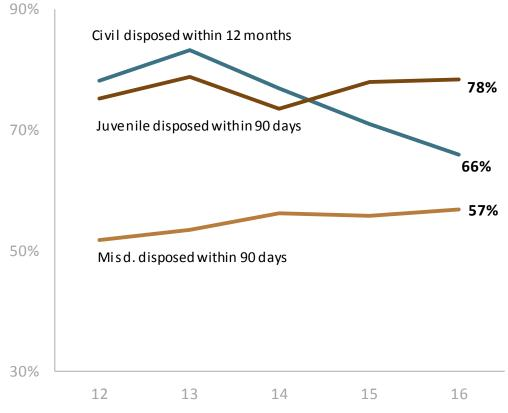
Civil Cases

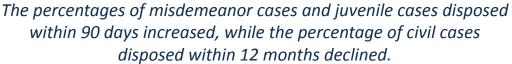


Probate and Guardianship Cases



Case Processing Times

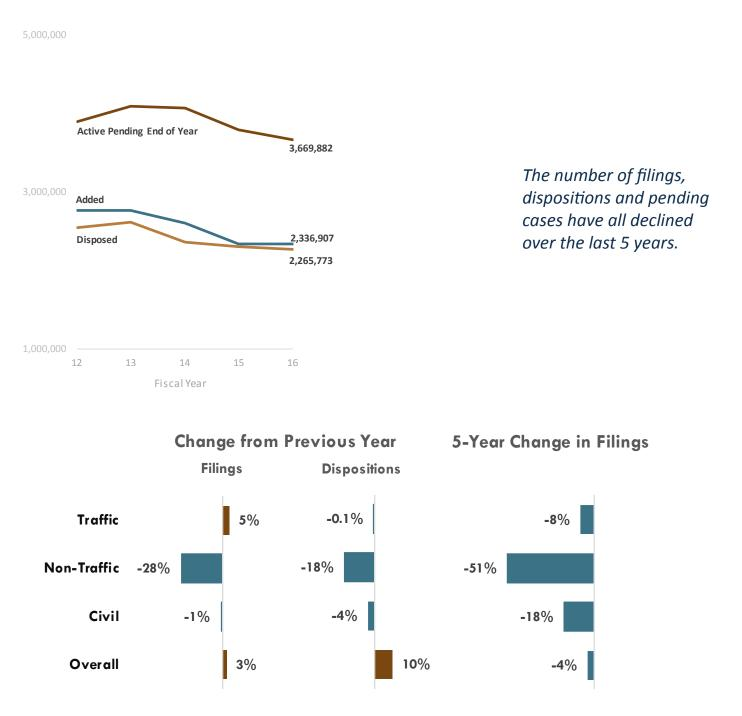




The Texas Constitution requires that each county in the State establish between one and eight justice of the peace precincts. The number of precincts is dictated by the population of the county. The population of the precinct determines wither one or two justice of the peace courts are established in each precinct.

Justice of the peace courts have original jurisdiction in Class C misdemeanor criminal cases, which are less serious minor offenses. These courts also have jurisdiction in civil actions of not more than \$10,000, small claims, eviction, and repair and remedy.

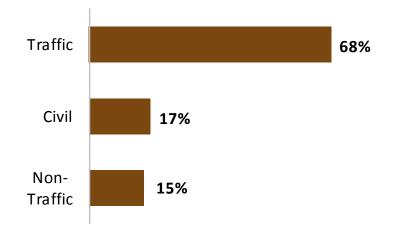
Caseload and Outcomes



Justice Courts



The clearance rates for cases in the justice courts exceeded 100 percent in criminal cases, except in the category of traffic cases.



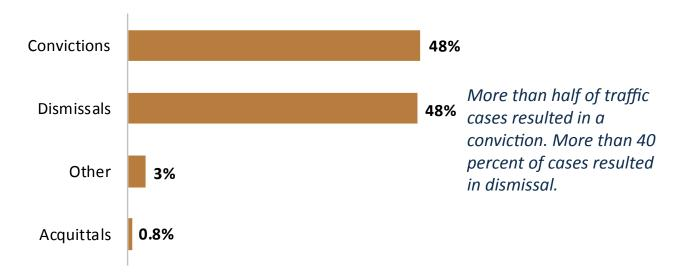
The majority of the 2,336,907 cases filed in justice courts were traffic cases.

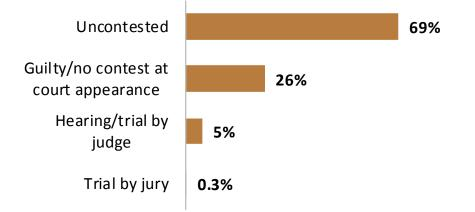
Criminal Cases



Justice Courts

TRAFFIC CASES





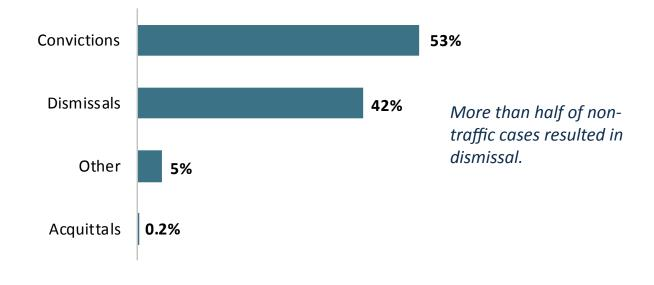
Prior to or at Court
Appearance/Trial42%Deferred Disposition41%Compliance with
Transportation Code
Requirements17%

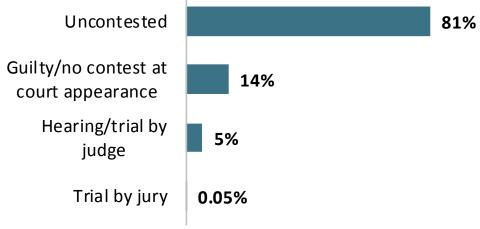
More than three-quarters of convictions in traffic cases were the result of the submission of a guilty or no contest plea (or payment of a fine without a plea being entered) prior to a court appearance or trial.

More than 40 percent of dismissals in traffic cases were cases dismissed prior to or at the defendant's court appearance or trial. A nearly equal percentage of dismissals occurred after the defendant completed the requirements of a deferred disposition.

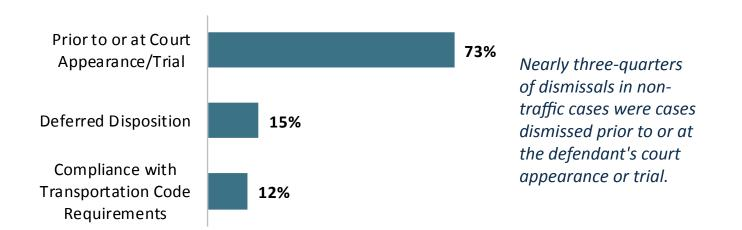
Justice Courts

NON-TRAFFIC CASES



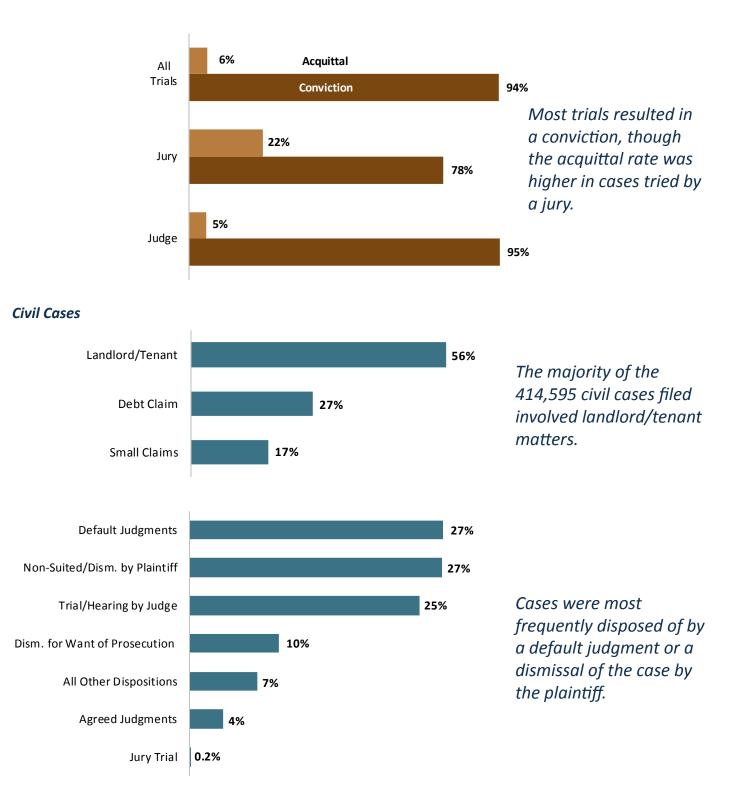


More than 80 percent of convictions in nontraffic cases were the result of the submission of a guilty or no contest plea (or payment of a fine without a plea being entered) prior to a court appearance or trial.

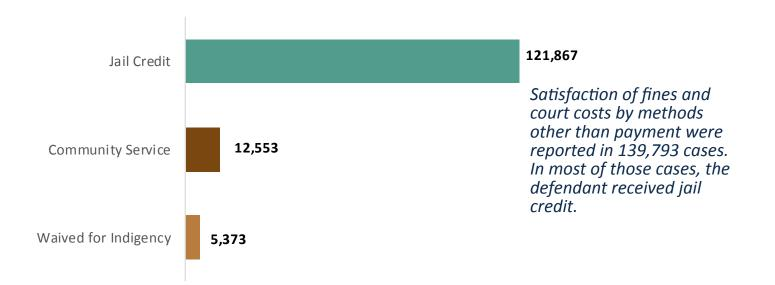


Trials

Less than 2 percent of cases were disposed of by trial by judge, and 0.03 percent were disposed of by jury trial.



Satisfaction of Legal Financial Obligations

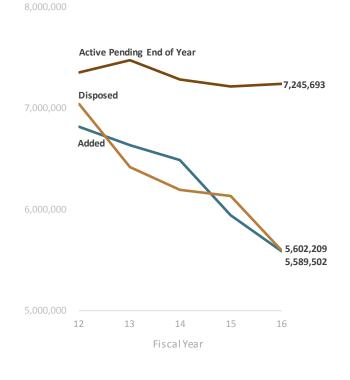




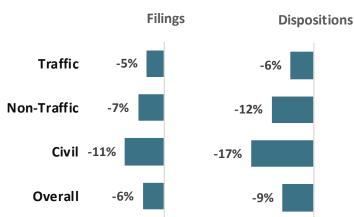
Under its authority to create such other courts as may be necessary, the Texas Legislature has created municipal courts in each of the incorporated cities of the State. In lieu of a municipal court created by the Legislature, municipalities may choose to establish municipal courts of record.

Municipal courts have concurrent jurisdiction with the justice courts in Class C misdemeanor criminal cases. They also have original and exclusive jurisdiction over criminal violations of certain municipal ordinances and airport board rules, orders, or resolutions that do not exceed \$2,000 in some instances and \$500 in others. Some courts may also handle limited civil or administrative cases such as civil parking, red light camera, and dangerous dog cases.

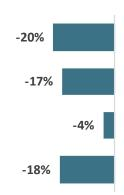
Caseload and Outcomes



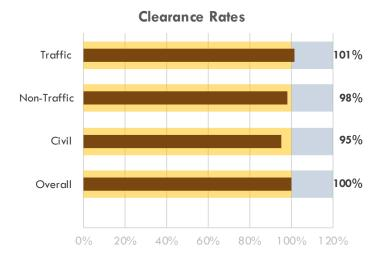
The number of filings and dispositions have declined over the last 5 years, while the number of pending cases remained relatively stable.



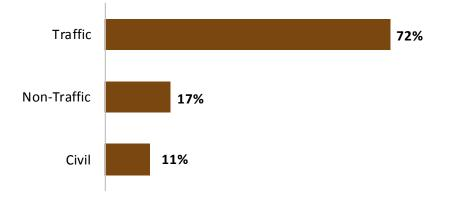
Change from Previous Year 5-Year Change in Filings



Municipal Courts

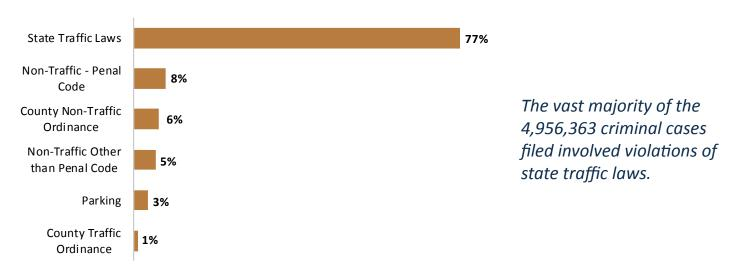


The clearance rates for cases in the municipal courts were near or exceeded 100 percent in all case types.



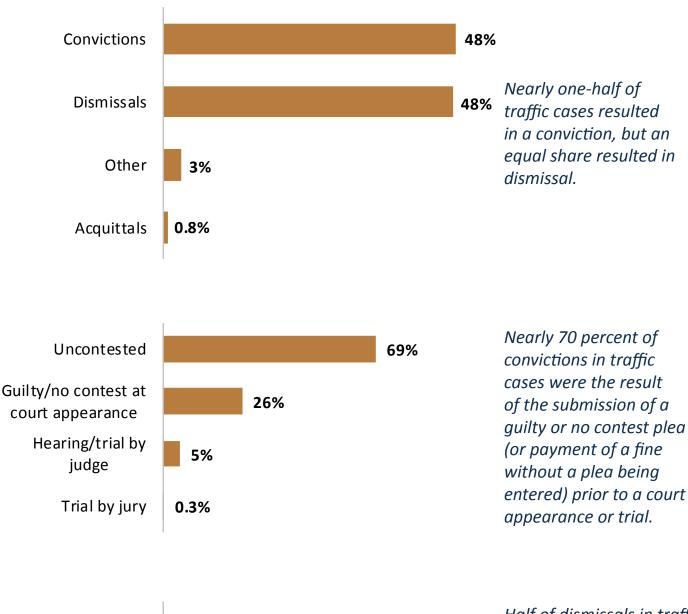
The majority of the 5,589,502 cases filed in municipal courts were traffic cases.

Criminal Cases



TRAFFIC CASES

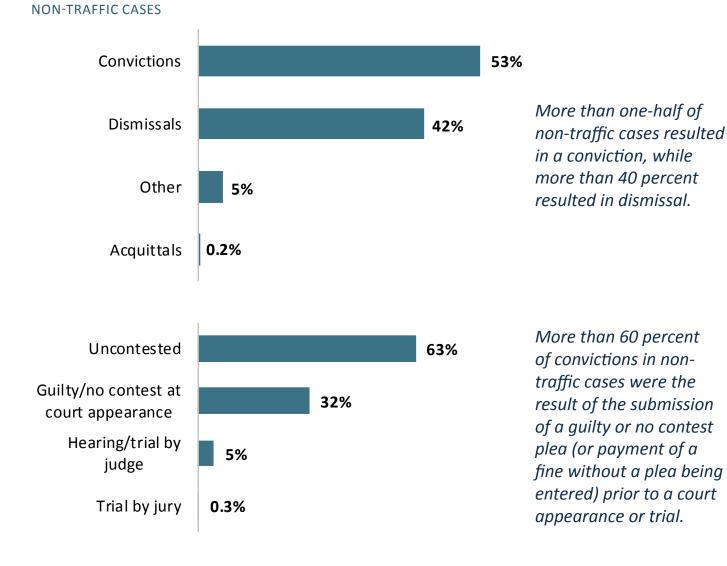
Municipal Courts

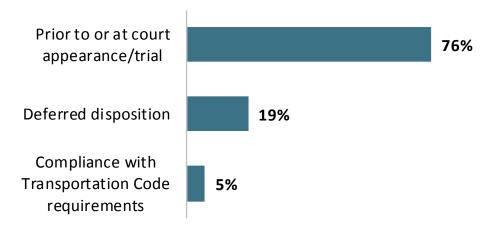


Deferred disposition 50%
Prior to or at court
appearance/trial
Compliance with
Transportation Code
requirements
IT7%

Half of dismissals in traffic cases occurred after the defendant completed the requirements of a deferred disposition, while another third were cases dismissed prior to or at the defendant's court appearance or trial.

Municipal Courts

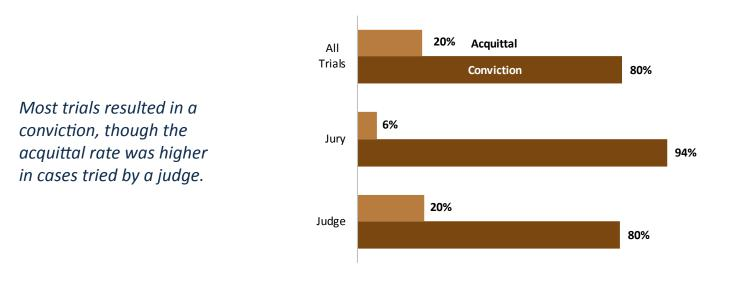




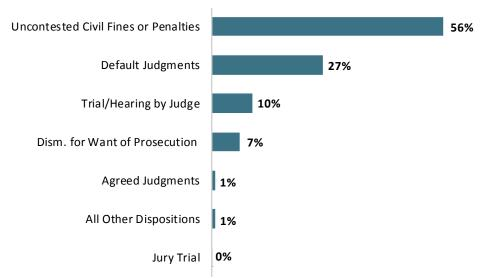
More than three-quarters of dismissals in nontraffic cases were cases dismissed prior to or at the defendant's court appearance or trial.

Trials

Less than 3.5 percent of criminal cases were disposed of by trial by judge, and 0.2 percent were disposed of by jury trial.

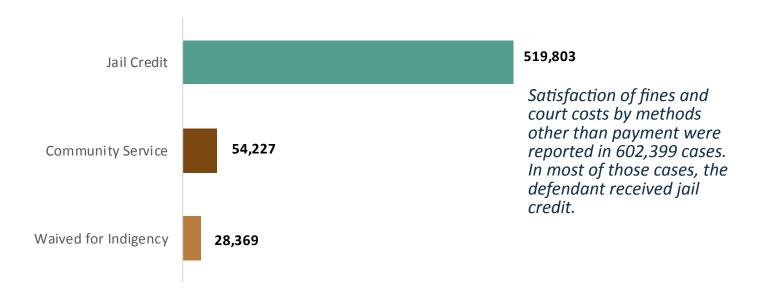


Civil/Administrative Cases



The majority of civil/administrative cases were disposed of by uncontested payment of a civil fine or penalty before a hearing or trial.

Satisfaction of Legal Financial Obligations





Approximately \$680 million in fines and court costs was collected by municipal courts. Twothirds of that amount was retained by the cities, and the rest was remitted to the State.

Detail

Supreme Court	2
Activity Report	2
Disposition of Petitions for Review by the Supreme Court	3
Court of Criminal Appeals	4
Activity Report	
Disposition of Cases by the Court of Criminal Appeals	5
Courts of Appeals	6
10-Year Activity Report	
Individual Court Activity Report	7
District Court	9
Criminal Case Activity Report	
Civil Case Activity Report	11
Family Case Activity Report	
Juvenile Case Activity Report	15
Statutory County Courts	17
Felony Case Activity Report	17
Misdemeanor Case Activity Report	19
Civil Case Activity Report	
Family Case Activity Report	23
Juvenile Case Activity Report	25
Probate and Guardianship Case Activity Report	27
Mental Health Case Activity Report	28
Constitutional County Courts	
Criminal Case Activity Report	29
Civil Case Activity Report	31
Juvenile Case Activity Report	33
Probate and Guardianship Case Activity Report	35
Mental Health Case Activity Report	36
District and Statutory County Courts	37
Civil Case Activity Report	37
Family Case Activity Report	
Felony Case Activity Report	41
County-Level Courts	
Misdemeanor Case Activity Report	43
Probate and Guardianship Case Activity Report	45
Mental Health Case Activity Report	46
Justice and Municipal Courts	47
Criminal Case Activity Report	47
Juvenile/Minor Activity	48
Additional Activity	49
Justice Courts	50
Criminal Case Activity Report	50
Civil Case Activity Report	51
Additional Activity	52
Municipal Courts	
Criminal Case Activity Report	53
Civil/Administrative Case Activity Report	
Additional Activity	55

Supreme Court

Activity Report

											10-Yr.
	2007	2008	2009	2010	2011	2012	2013	2014	2015	2016	Avg
Regular Causes ¹											
Added to docket	158	138	106	128	106	114	94	93	91	100	113
Disposed	144	164	125	110	137	112	100	96	113	102	120
Pending at end of year	106	80	62	83	52	54	48	45	22	20	57
Clearance rate	91%	119%	118%	86%	129%	98%	106%	103%	124%	102%	107%
Petitions for Review											
Filed	831	825	835	783	793	787	778	792	839	814	808
Disposed	919	874	787	806	778	761	827	786	770	799	811
% Granted	15%	13%	11%	12%	13%	13%	11%	10%	10%	11%	12%
Pending at end of year	344	301	351	324	339	371	322	329	396	415	349
Clearance rate	111%	106%	94%	103%	98%	97%	106%	99%	92%	98%	100%
Other Petitions and Writs											
Filed	255	266	304	426	336	323	340	326	339	285	320
Disposed	274	283	284	423	332	336	328	335	341	289	323
Pending at end of year	77	58	78	85	87	74	78	71	77	73	76
Clearance rate	108%	106%	93%	99%	99%	104%	96%	103%	100%	101%	101%
Opinions Written	170	212	165	118	162	128	111	115	127	133	144

NOTE:

1. "Regular causes" involve cases in which four or more of the justices have decided in conference that a petition for review, petition for writ of mandamus or habeas corpus, or parental notification appeal should be reviewed. Regular causes also include direct appeals the court has agreed to review and questions of law certified to it by a federal appellate court that the court has agreed to answer. Most regular causes are set for oral argument in open court and are reported in written opinions. However, a petition may be granted and an unsigned opinion (per curiam) issued without oral argument if at least six members of the court vote accordingly.

Disposition of Petitions for Review by the Supreme Court

					Other	
	Affirmed	Modified	Reversed	Dismissed	Disposition	Total
Granted Petitions for Review	14	5	52	0	9	80
% of Total Granted Petitions for Review	18%	6%	65%	0%	11%	100%

	Initial Review Granted	Review Denied	Dismissed	Abated	Struck	Total
Petitions for Review ¹	91	638	39	11	19	799
% of Total Petitions for Review	11%	80%	5%	1%	2%	99%
Petitions for Writ of Mandamus	11	154	12	1	4	182
% of Petitions for Writ of Mandamus	6%	85%	7%	1%	2%	100%
Petitions for Writ of Habeas Corpus	0	7	1	0	1	9
% of Petitions for Writ of Habeas Corpus	0%	78%	11%	0%	11%	100%



Texas Children monument outside the Supreme Court building

NOTE:

1. 1 case consolidated

Court of Criminal Appeals

											10-Yr.
	2007	2008	2009	2010	2011	2012	2013	2014	2015	2016	Avg.
Mandatory Caseload											
Direct Appeals ¹											
Added to docket	18	15	17	20	15	16	15	22	16	7	16
Disposed	19	18	22	24	20	22	14	18	13	17	19
Pending at end of year	40	38	33	30	25	19	20	24	27	17	28
Clearance rate	106%	120%	129%	120%	133%	138%	93%	82%	81%	243%	117%
Applications for Writ of											
Habeas Corpus ²											
Filed	6,297	5,376	5,078	4,510	4,474	4,941	4,907	4,746	4,698	4,665	4,969
Disposed	6,407	5,512	5,224	4,402	4,498	4,809	5,083	4,733	4,707	4,612	5,042
Pending at end of year	782	648	501	611	584	721	547	571	558	614	614
Clearance rate	102%	103%	103%	98%	101%	97%	104%	100%	100%	99%	101%
Original Proceedings ³											
Filed	922	894	846	768	877	931	953	802	750	725	847
Disposed	924	918	868	747	867	912	974	819	754	728	865
Pending at end of year	98	78	60	80	89	107	88	70	69	70	82
Clearance rate	100%	103%	103%	97%	99%	98%	102%	102%	101%	100%	102%
<i>Discretionary Caseload</i> Petitions for											
Discretionary Review ⁴											
Filed	1,810	1,904	1,703	1,605	1,803	1,872	1,786	1,676	1,444	1,441	1,704
Disposed	1,872	1,968	1,800	1,650	1,762	1,759	1,784	1,729	1,402	1,492	1,747
Pending at end of year	450	391	291	246	288	401	403	351	394	340	357
Clearance rate	103%	103%	106%	103%	98%	94%	100%	103%	97%	104%	103%
Motions Considered	1,707	1,463	1,789	1,434	1,573	1,715	1,636	2,144	2,947	3,177	1,959
Opinions Written	575	500	447	433	428	480	441	457	425	698	488

NOTES:

- 1. Direct appeals include death penalty appeals and DNA appeals.
- 2. Applications for writ of habeas corpus, though seeking relief from the Court of Criminal Appeals, must be filed in the trial court, which has 35 days in which to submit findings of fact, conclusions of law, and a recommendation to the Court of Criminal Appeals.
- 3. Original proceedings are filed directly with the Court of Criminal Appeals. They include writs of certiorari, writs of habeas corpus, writs of mandamus, and writs of prohibition.
- 4. Petitions for Discretionary Review include petitions for discretionary review, granted petitions for discretionary review, and redrawn petitions for discretionary review.

Disposition of Cases by the Court of Criminal Appeals

	Granted		Denied/ Refused			Dismissed	Total
Habeas Corpus &	227		12			4	243
Extraordinary Matters	93%		5%			2%	
		Granted	Refused	Struck	Untimely	Dismissed _	Total
Petitions for		96	1,282	18	10	6	1,412
Discretionary Review ¹		7%	91%	1%	1%	0%	

	Affirmed	Reversed	Reversed & Remanded	Mixed	Other	Dismissed	Total
Granted Petitions for	20	23	31	3	1	2	80
Discretionary Review	25%	29%	39%	4%	1%	3%	

	Granted	Filed & Set	Denied	Remanded	Abated	Dismissed	Total
Applications for Writ of	0	236	2,025	356	1,752	1,752	4,369
Habeas Corpus	0%	5%	46%	8%	40%	40%	
Original Proceedings	1	3	560	0	65	65	728
	0%	0%	77%	0%	9%	9%	

	Granted	Filed & Set	Denied	Remanded	Dismissed	Total
Motions for Stay of	6	0	6	0	0	12
Execution	50%	0%	50%	0%	0%	

Average time from filing to disposition for cases involving:										
	2007	2008	2009	2010	2011	2012	2013	2014	2015	2016
Capital punishment	821	866	741	778	645	616	646	698	656	468
Application for writ of habeas corpus	68	27	36	36	22	24	40	39	37	49
Application for writ of habeas corpus (filed & set)								8	24	32
Petition for discretionary review	61	57	47	41	38	60	65	73	61	82
Granted petition for discretionary review								198	250	310

NOTES:

1. Includes redrawn petitions for discretionary review.

Courts of Appeals

	2007	2008	2009	2010	2011	2012	2013	2014	2015	2016	10-yr Avg
Civil Cases	2007	2000	2003	2010	2011	2012	2010	201-1	2013	2010	
Cases added											
New filings	4,940	4,949	4,733	4,811	5,070	5,107	5,050	4,946	4,764	4,879	4,925
Other cases	378	353	408	401	490	458	436	477	496	445	434
Total cases added	5,318	5,302	5,141	5,212	5,560	5,565	5,486	5,423	5,260	5,324	5,359
Cases disposed	5,286	5,136	5,279	5,274	5,568	5,487	5,549	5,581	5,608	5,305	5,407
Cases pending at end of year	3,457	3,569	3,425	3,391	3,380	3,484	3,439	3,316	2,976	3,015	3,345
Clearance rate Avg. time between filing &	99%	97%	103%	101%	100%	99%	101%	103%	107%	100%	101%
disposition (months) Avg. time between submission	8.1	8.8	8.9	9.0	8.3	7.9	8.3	7.9	7.6	7.4	8.2
& disposition (months)	2.1	2.3	2.4	2.0	1.6	1.6	2.0	2.0	1.9	1.8	2.0
Criminal Cases											
Cases added											
New filings	5,039	5,163	4,737	4,926	5,366	5,309	4,913	4,651	4,513	4,454	4,907
Other cases	960	1,008	1,043	1063	1,178	1,049	853	1,027	865	699	975
Total cases added	5,999	6,171	5,780	5,989	6,544	6,358	5,766	5,678	5,378	5,153	5,882
Cases disposed	6,000	5,869	5,975	6,179	6,368	6,222	5,949	5,968	5,581	5,543	5,965
Cases pending at end of year	4,144	4,429	4,256	4,118	4,301	4,445	4,259	3,978	3,773	3,384	4,109
Clearance rate Avg. time between filing &	100%	95%	103%	103%	97%	98%	103%	105%	104%	108%	101%
disposition (months) Avg. time between submission	8.8	8.9	9.1	9.2	8.4	8.6	9.1	9.2	9.2	8.8	8.9
& disposition (months)	1.5	1.6	1.4	2.5	1.4	1.2	1.5	1.7	1.5	1.4	1.6
All Cases											
Cases added											
New filings	9,979	10,112	9,470	9,737	10,436	10,416	9,963	9,597	9,277	9,333	9,832
Other cases	1,338	1,361	1,451	1464	1,668	1,507	1,289	1,504	1,361	1,144	1,409
Total cases added	11,317	11,473	10,921	11,201	12,104	11,923	11,252	11,101	10,638	10,477	11,241
Cases disposed	11,286	11,005	11,254	11,453	11,936	11,709	11,498	11,549	11,189	10,848	11,373
Cases pending at end of year	7,601	7,998	7,681	7,509	7,681	7,929	7,698	7,294	6,749	6,399	7,454
Clearance rate Avg. time between filing &	100%	96%	103%	102%	99%	98%	102%	104%	105%	104%	101%
disposition (months) Avg. time between submission	8.5	8.9	9.0	9.1	8.4	8.2	8.7	8.6	8.4	8.1	9
& disposition (months)	1.8	2.0	1.9	1.7	1.5	1.4	1.7	1.9	1.7	1.6	2
Opinions Written	10,921	10,348	10,765	10,742	11,061	10,975	10,921	10,797	10,560	10,227	10,732

Courts of Appeals

	1st Houston	2nd Fort Worth	3rd Austin	4th San Antonio	5th Dallas	6th Texarkana	7th Amarillo	8th El Paso	9th Beaumont	10th Waco	11th Eastland	12th Tyler	13th Corpus/ Edinburg	14th Houston
Number of Justices	9	7	6	7	13	3	4	3	4	3	3	3	6	9
Civil Cases														
Total Cases Added	632	422	521	519	966	112	225	201	222	142	140	146	420	656
Total Cases Disposed	656	391	617	469	974	110	225	187	204	132	134	139	418	649
Cases Pending August 31, 2015	381	213	242	253	474	42	128	209	147	82	117	77	252	398
Clearance Rate	104%	93%	118%	90%	101%	98%	100%	93%	92%	93%	96%	95%	100%	99%
Average time between filing & disposition (in months)	8.5	6.4	8.2	5.5	7.1	5.4	7.6	11.4	8.1	6.8	10.2	6.8	6.9	7.2
Average percent of cases filed but not yet disposed for < 2 years	100%	99%	97%	100%	99%	100%	100%	95%	99%	98%	98%	100%	100%	100%
Average time between submission & disposition (in months)	1.5	2.0	1.3	0.8	1.3	1.2	2.0	4.1	3.3	0.7	2.6	3.3	1.5	2.5
Average percent of cases under submission for less than 1 year	99%	93%	89%	100%	99%	100%	100%	94%	96%	96%	92%	100%	99%	100%
Criminal Cases														
Total Cases Added	560	492	253	363	870	265	277	140	223	244	243	218	422	583
Total Cases Disposed	642	492	349	372	969	251	298	149	241	256	254	231	444	595
Cases Pending August 31, 2015	366	300	181	200	415	146	191	233	221	126	246	134	267	358
Clearance Rate	115%	100%	138%	103%	111%	95%	108%	106%	108%	105%	105%	106%	105%	102%
Average time between filing & disposition (in months)	9.2	8.2	11.3	7.0	6.9	6.2	8.8	16.3	10.9	6.9	13.6	10.0	8.6	8.0
Average percent of cases filed but not yet disposed for < 2 years	100%	100%	97%	100%	100%	100%	100%	90%	99%	99%	100%	100%	100%	100%
Average time between submission & disposition (in months)	1.3	1.2	0.6	0.8	1.3	0.9	1.5	5.0	3.3	0.5	1.6	1.6	1.0	2.0
Average percent of cases under submission for less than 1 year	100%	98%	96%	100%	100%	100%	100%	94%	96%	99%	100%	100%	100%	100%
Total Cases														
Total Cases Added	1,192	914	774	882	1,836	377	502	341	445	386	383	364	842	1,239
Total Cases Disposed	1,298	883	966	841	1,943	361	523	336	445	388	388	370	862	1,244
Cases Pending August 31, 2015	747	513	423	453	889	188	319	442	368	208	363	211	519	756
Clearance Rate	109%	97%	125%	95%	106%	96%	104%	99%	100%	101%	101%	102%	102%	100%
Average time between filing & disposition (in months)	8.8	7.4	9.3	6.2	7.0	6.0	8.2	13.6	9.6	6.8	12.4	8.8	7.8	7.6
Average percent of cases filed but not yet disposed for < 2 years	100%	99%	97%	100%	100%	100%	100%	92%	99%	99%	99%	100%	100%	100%
Average time between submission & disposition (in months)	1.4	1.5	1.0	0.8	1.3	1.0	1.7	4.5	3.3	0.6	1.9	2.0	1.3	2.3
Average percent of cases under submission for less than 1 year	99%	95%	90%	100%	100%	100%	100%	94%	96%	98%	96%	100%	99%	100%

Assigned Judges in the Trial Courts

	1st Region	2nd Region	3rd Region	4th Region	5th Region	6th Region	7th Region	8th Region	9th Region	Total
By the Chief Justice of the Supreme Court ¹ Assignments to the Administrative Regions Number of Assignments	J						J			
Senior/Former Appellate Judges	0	0	0	2	15	0	0	0	0	17
Active District Judges	5	0	0	0	10	0	0	0	0	15
Senior/Former District Judges Active Statutory County Court Judges	1 0	0 0	1 0	0 0	29 0	1 0	0 0	0 0	0 0	32 0
Retired/Former Statutory County Court Judges	0	0	0	0	8	0	0	0	0	8
TOTAL Assignments	6	0	1	2	62	1	0	0	0	72
Days Served Senior/Former Appellate Judges	0.0	0.0	0.0	2.0	53.0	0.0	0.0	0.0	0.0	55.0
Active District Judges	0.0	0.0	0.0	0.0	19.0	0.0	0.0	0.0		19.0
Senior/Former District Judges	4.0	0.0	1.0	0.0	88.0	8.0	0.0	0.0		101.0
Active Statutory County Court Judges Retired/Former Statutory County Court Judges	0.0 0.0	0.0 0.0	0.0 0.0	0.0 0.0	0.0 50.0	0.0 0.0	0.0 0.0	0.0 0.0		0.0 <u>50.0</u>
TOTAL Days Served	4.0	0.0	1.0	2.0	210.0	8.0	0.0	0.0		225.0
By Presiding Judges of Administrative Regions ¹			-							
Assignments within the Administrative Regions Number of Assignments										
Active Appellate Judges	0	0	0	0	0	0	0	0	0	0
Senior/Former Appellate Judges	105	75	72	31	131	94	12	6	6	532
Active District Judges Senior/Former District Judges	34 431	58 607	18 506	8 414	70 202	36 108	48 218	157 603	38 133	467 3,222
Active Statutory County Court Judges	28	33	8	0	6	5	18	29	5	132
Retired/Former Statutory County Court Judges	90	146	124	143	56	39	44	130	37	809
TOTAL Assignments	688	919	728	596	465	282	340	925	219	5,162
Days Served										
Active Appellate Judges Senior/Former Appellate Judges	0.0 327.0	0.0 392.0	0.0 163.0	0.0 58.0	0.0 414.0	0.0 112.0	0.0 1.0	0.0 12.0		0.0 1,486.0
Active District Judges	1.0	24.0	20.0	8.0	154.0	67.0	4.0	0.0		278.0
Senior/Former District Judges	1,865.0		1,000.0	935.0	882.0	185.5	267.0	527.0		7,493.5
Active Statutory County Court Judges <u>Retired/Former Statutory County Court Judges</u>	0.0 358.0	17.0 356.0	13.0 200.0	0.0 240.0	12.0 239.0	32.0 43.5	0.0 50.0	0.0 132.0		74.0 1,687.5
TOTAL Days Served	2,551.0		1,396.0			440.0	322.0	671.0	226.0	11,019.0
Assignments from Other Administrative Regions										
Number of Assignments	0	1	1	0	0	1	0	0	0	c
Senior/Former Appellate Judges Active District Judges	0 0	4 0	1 1	0 2	0	1 0	0	0		6 3
Senior/Former District Judges	42	4	15	7	18	27	52	65	16	246
Active Statutory County Court Judges <u>Retired/Former Statutory County Court Judges</u>	0 6	2 12	1	0 10	0	0 17	0	0 7	0	3 3
TOTAL Assignments	48	22	19	10	18	45	52	72	17	312
Days Served Senior/Former Appellate Judges	0.0	16.0	3.0	0.0	0.0	3.0	8.0	0.0	0.0	30.0
Active District Judges	3.0	0.0	0.0	3.0	0.0	0.0	0.0	0.0	0.0	6.0
Senior/Former District Judges Active Statutory County Court Judges	403.0	3.0	32.0	15.5	36.0	19.5	46.0	55.0		648.0
Retired/Former Statutory County County Court Judges	0.0 1.0	0.0 28.0	0.0 1.0	0.0 25.5	0.0 0.0	0.0 26.0	0.0 0.0	0.0 9.0	0.0 3.0	0.0 93.5
TOTAL Days Served	407.0	47.0	36.0	44.0	36.0	48.5	54.0	64.0		777.5
By the Supreme Court for Disciplinary Proceedings ²										
Number of AssignmentsActive District Judges	13	8	3	4	2	0	0	0	0	30
Days ServedActive District Judges	11.0	0.0	0.0	16.0	2.0	0.0	0.0	0.0	0.0	29.0
Tatal Trial Court Assistants										
TotalTrial Court Assignments Number of Assignments	755	949	751	621	547	328	392	997	236	5.576
Days Served	755 2,973.0	2,518.0	1,433.0	1,303.0	1,949.0	328 496.5				5,576 12,050.5
Assignments to Other Administrative Regions	6	14	17	9	1	7	3	8	0	65

Notes:

1. Assignment authorized by Sections 74.056 and 75.002, Texas Government Code.

2. Assignment authorized by Rule 3.02, Texas Rules of Disciplinary Procedure.

Information provided by the Presiding Judges of the Administrative Judicial Regions

District Court

Criminal Case Activity Report

Cases on Docket:	Capital Murder	Murder	Other Homicides	Aggravated Assault or Attempted Murder	Sexual Assault of Adult	Indecency with or Sexual Assault of Child	Family Violence Assault	Aggravated Robbery or Robbery
Cases Pending beginning of year Active Cases Inactive Cases Docket Adjustments	766 107 4	1,649 770 -50	1,016 445 -564	16,562 5,094 -316	1,960 783 -78	7,664 4,171 -105	4,606 1,307 520	6,261 1,834 -164
Cases Added: Filed by Indictment or Information Other Cases Reaching Docket:	426	778	872	21,510	1,508	5,165	7,672	7,347
Motions to Revoke Filed Cases Reactivated All Other Cases Added Total Active Cases on Docket	3 54 <u>30</u> 1,283	20 162 32 2,591	286 423 15 2,048	6,252 5,174 <u>595</u> 49,777	275 324 72 4,061	982 1,467 <u>164</u> 15,337	2,092 2,611 <u>142</u> 17,643	2,397 2,042 <u>322</u> 18,205
Dispositions Convictions:			·					
Guilty Plea or Nolo Contendere By the Court By the Jury Total Convictions	162 18 75 255	294 9 <u>147</u> 450	373 17 31 421	7,330 314 <u>298</u> 7,942	484 23 72 579	1,725 129 293 2,147	3,474 143 72 3,689	3,759 89 <u>154</u> 4,002
Deferred Adjudication	4	450	421 156	6,755	303	930	1,850	4,002
Acquittals By the Court By the Jury Total Acquittals	1 5 6	4 26 30	2 10 12	74 <u>112</u> 186	7 <u>37</u> 44	20 97 117	6 38 44	4 21 25
Dismissals	111	175	211	5,152	513	1,601	1,599	1,347
Motions to Revoke Granted/Revoked Denied/Continued	0 3	10 16	121 163	2,566 3,090	98 140	422 400	1,010 795	1,007 1,163
All Other Dispositions Total Cases Disposed	<u>16</u> 395	<u>31</u> 724	<u>17</u> 1,101	<u>995</u> 26,686	<u>57</u> 1,734	<u>141</u> 5,758	<u>158</u> 9,145	<u>308</u> 9,477
Cases Placed on Inactive Status	81	164	513	6,125	382	1,687	2,804	2,219
Cases Pending end of year Active Cases Inactive Cases	785 124	1,680 760	667 296	17,001 5,727	1,920 838	7,760 4,395	5,322 1,801	6,486 1,964
Cases in Which Death Penalty Sought Death Penalty Not Sought	17 146							
Sentencing Information: Prison State Jail Local Jail Probation/Community Supervision Shock Probation Fine Only Other	218 11 3 6 0 1 8	410 17 5 1 0 8	235 21 25 142 3 0 6	3,615 417 2,827 1,494 12 19 124	473 13 45 45 0 0 21	1,858 86 39 210 1 0 35	1,457 91 1,577 738 4 6 40	3,078 293 405 313 30 3 28

Cases on Docket:	Burglary	Theft	Auto Theft	Drug Sale or Manufacture	Drug Possession	Felony DWI	Other Felony	All Misdemeanors	Total Cases
Cases Pending beginning of year Active Cases Inactive Cases Docket Adjustments	11,511 4,190 -378	18,886 9,975 -242	3,894 1,442 -551	12,850 3,379 -154	33,515 12,667 -194	10,472 3,682 -2	40,666 15,964 -942	3,771 505 475	176,049 66,315 -2,741
Cases Added: Filed by Indictment or Information Other Cases Reaching Docket: <i>Motions to Revoke Filed</i>	12,598 6,288	22,552 6,637	5,172 1,239	12,470 3,680	52,373 16,234	9,889 3,655	46,199 11,413	1,894 818	208,425 62,271
Cases Reactivated All Other Cases Added	5,356 433	8,730 563	1,655 88	3,781 445	15,459 1,283	2,978 600	14,724 1,346	694 53	65,634 6,183
Total Active Cases on Docket	35,808	57,126	11,497	33,072	118,670	27,592	113,406	7,705	515,821
Dispositions Convictions: Guilty Plea or Nolo Contendere By the Court By the Jury	6,678 361 85	13,944 397 82	2,637 76 11	6,223 168 86	24,026 835 145	8,345 405 63	21,021 804 348	1,123 35 3	101,598 3,823 1,965
Total Convictions	7,124	14,423	2,724	6,477	25,006	8,813	22,173	1,161	107,386
Deferred Adjudication	3,411	5,582	966	3,524	16,028	218	10,715	222	52,301
Acquittals By the Court By the Jury	11 22	8 22	2 1	5 18	63 38	4 7	66 71	0 0	277 525
Total Acquittals	33	30	3	23	101	11	137	0	802
Dismissals	2,333	4,441	1,175	2,540	9,677	914	12,112	584	44,485
Motions to Revoke Granted/Revoked Denied/Continued	3,087 2,631	3,553 2,492	682 380	1,445 1,949	7,652 6,144	1,584 1,739	5,506 4,646	554 200	29,297 25,951
All Other Dispositions Total Cases Disposed	572	778	128	478	1,567	590	1,704	965	8,505
Cases Placed on Inactive Status	19,191	31,299	6,058	16,436	66,175	13,869	56,993	3,686	268,727
Cases Pending end of year	5,763	9,430	1,920	4,353	17,835	3,422	16,723	694	74,115
Active Cases Inactive Cases	10,905 4,448	16,782 10,220	3,452 1,574	12,375 3,792	35,001 14,294	10,239 3,997	40,147 17,131	3,275 555	173,797 71,916
Cases in Which Death Penalty Sought Death Penalty Not Sought									
Sentencing Information: Prison State Jail Local Jail Probation/Community Supervision Shock Probation Fine Only Other	3,286 1,815 1,019 1,235 46 9 99	1,991 6,777 4,018 2,003 17 34 188	396 1,497 660 307 2 2 8	4,078 1,065 626 992 24 1 148	5,499 7,845 8,121 5,121 42 81 446	3,162 504 555 4,279 20 5 329	10,013 4,378 4,365 4,023 38 87 354	24 19 905 172 0 22 6	39,793 24,849 25,191 21,085 240 270 1,848

Age of Cases Disposed:	90 Days or Less	91 to 180 Days	181 to 365 Days	Over 365 Days	Total Cases
Number of Cases	111,782	53,884	49,373	53,688	268,727
					-
ditional Court Activit	:y:			Total	
	d 2,453	1			
	Cases	in Which Mis	strial Declare	d 128	
M	otions to Su	uppress Gran	ted or Denie	d 1,996	
	(Competency	Hearings Hel	d 2,948	
		Cases S	Set for Review	v 21,000	
Cases in T	el 147,130				
	el 68,773				

Information on Trafficking of Persons:	Total Filed
Cases for Trafficking of Persons	78
Cases for Prostitution	
Cases for Compelling Prostitution	

District Courts

			Injury or	Damage		
Cases on Docket:	Motor Vehicle	Medical Malpractice	Other Professional Malpractice	Product Liability - Asbestos/ Silica	Other Product Liability	Other Injury or Damage
Cases Pending beginning of year						
Active Cases	34,882	1,518	454	4,929	901	14,107
Inactive Cases	907	50	38	409	73	648
Docket Adjustments	-158	2	0	-292	-14	-177
Cases Added:						
New Cases Filed	27,903	1,061	221	160	267	8,236
Other Cases Reaching Docket:						
Cases Reactivated	3,501	117	41	135	114	1,001
All Other Cases Added	695	36	16	57	17	366
Total Active Cases on Docket	66,823	2,734	732	4,989	1,285	23,533
Dispositions:						
Change of Venue Transfers	187	23	7	11	13	169
Default Judgments	774	7	5	1	10	232
Agreed Judgments	3,192	112	36	25	80	1,190
Summary Judgments	219	22	16	0	12	269
Final Judgments:						
After Non-Jury Trial	1,145	46	23	2	15	537
By Jury Verdict	491	22	1	0	13	124
By Directed Verdict	9	0	0	0	0	9
Dismissed for Want of Prosecution	3,145	85	35	10	72	1,079
Non-Suited or Dismissed by Plaintiff	13,356	520	121	898	204	3,615
All Other Dispositions	1,024	69	27	1,582	37	730
Total Cases Disposed	23,542	906	271	2,529	456	7,954
Cases Placed on Inactive Status	3,880	128	35	12	91	1,065
Cases Pending end of year						
Active Cases	39,328	1,709	427	2,454	743	14,481
Inactive Cases	1,348	52	31	280	44	727

	Real Pr	operty	Cont	tract				
Cases on Docket:	Eminent Domain	Other Real Property	Consumer/ Commercial/ Debt	Other Contract	Civil Cases Relating to Criminal Matters	All Other Civil Cases	Tax	Total Cases
Cases Pending beginning of year								
Active Cases	691	6,252	40,610	16,158	40,524	37,312	108,461	306,799
Inactive Cases	9	135	1,825	994	440	1,375	1,495	8,398
Docket Adjustments	-15	306	-306	-137	-1,340	1,748	-1,466	-1,849
Cases Added:								
New Cases Filed	311	9,049	32,726	12,916	45,725	27,881	52,220	218,676
Other Cases Reaching Docket:								
Cases Reactivated	3	323	1,758	673	1,298	1,467	6,650	17,081
All Other Cases Added	7	147	1,092	376	767	1,402	522	5,500
Total Active Cases on Docket	997	16,077	75,880	29,986	86,974	69,810	166,387	546,207
Dispositions:								
Change of Venue Transfers	3	68	281	126	28	277	30	1,223
Default Judgments	7	574	6,028	2,970	4,345	2,261	11,235	28,449
Agreed Judgments	35	2,424	3,276	1,442	7,010	4,712	3,614	27,148
Summary Judgments	0	167	1,057	340	365	1,128	208	3,803
Final Judgments:								
After Non-Jury Trial	40	508	1,556	1,016	10,166	3,144	12,080	30,278
By Jury Verdict	1	23	117	45	26	98	24	985
By Directed Verdict	0	2	13	5	1	8	26	73
Dismissed for Want of Prosecution	14	538	3,820	1,715	1,556	3,194	3,388	18,651
Non-Suited or Dismissed by Plaintiff	158	1,650	11,367	5,131	3,649	8,240	25,144	74,053
All Other Dispositions	22	454	3,496	1,012	16,365	5,829	1,259	31,906
Total Cases Disposed	280	6,408	31,011	13,802	43,511	28,891	57,008	216,569
Cases Placed on Inactive Status	3	483	2,021	625	1,369	1,183	5,784	16,679
Cases Pending end of year								
Active Cases	683	9,178	42,898	15,402	42,160	39,284	102,827	311,574
Inactive Cases	13	292	1,992	1,090	382	1,535	1,227	9,013

Age of Cases Disposed:	3 Months	Over 3 to 6	Over 6 to	12 to 18	Over 18	Total
	or Less	Months	12 Months	Months	Months	Cases
Number of Cases	54,651	31,999	45,362	29,395	55,162	216,569

Additional Court Activity:	Total Cases
Cases in Which Jury Selected	2,453
Cases in Which Mistrial Declared	128
Injunction or Show Cause Order Issued	34,688
Cases in Which Plaintiff/Petitioner Represented Self	71,300

District Courts

	Divo	orce						
Cases on Docket:	Children	No Children	Parent-Child - No Divorce	Child Protective Services	Termination of Parental Rights	Adoption	Protective Orders - No Divorce	All Other Family Law Cases
Cases Pending beginning of year								
Active Cases	49,438	53,043	30,992	16,255	1,720	5,393	4,173	21,605
Inactive Cases	510	293	194	114	26	28	24	190
Docket Adjustments	-162	-578	-173	-287	-16	-117	-299	-361
Cases Added:								
New Cases Filed	50,835	59,030	23,606	11,649	1,670	7,777	8,213	15,158
Other Cases Reaching Docket:								
Cases Reactivated	2,095	1,168	314	406	20	154	94	488
All Other Cases Added	2,133	1,036	1,498	382	70	94	258	1,549
Total Active Cases on Docket	104,339	113,699	56,237	28,405	3,464	13,301	12,439	38,439
Dispositions:								
Change of Venue Transfers	168	64	160	140	7	51	7	202
Default Judgments	3,452	5,509	1,801	210	65	76	595	252
Agreed Judgments	20,076	22,423	5,832	623	121	852	786	2,438
Summary Judgments	8	12	98	4	1	3	0	30
Final Judgments:								
After Non-Jury Trial	15,794	19,993	5,375	3,973	1,082	4,630	1,676	7,226
By Jury Verdict	19	30	9	26	2	0	4	7
By Directed Verdict	30	34	1	2	1	1	2	1
Dismissed for Want of Prosecution	8,653	7,524	3,667	371	178	428	1,293	2,088
Non-Suited or Dismissed by Plaintiff	3,362	2,566	4,628	3,169	92	150	1,681	945
All Other Dispositions	2,682	2,491	1,175	1,567	134	1,272	2,109	4,007
Total Cases Disposed	54,244	60,646	22,746	10,085	1,683	7,463	8,153	17,196
Cases Placed on Inactive Status	1,771	1,143	324	452	18	134	102	211
Cases Pending end of year								
Active Cases	47,943	51,831	33,152	17,862	1,762	5,684	4,180	20,752
Inactive Cases	503	286	193	123	23	24	35	186

		Title IV-D			Post-Judgm	ent Action	5	
Cases on Docket:	Paternity	Support Order	UIFSA	Modification - Custody	Modification - Other	Enforcement	Title IV-D	Total Cases
Cases Pending beginning of year								
Active Cases	19,258	21,061	2,640	15,849	24,464	14,289	41,008	321,188
Inactive Cases	153	127	28	106	305	283	2,425	4,806
Docket Adjustments	-1,458	-846	-95	-291	-779	-589	-645	-6,696
Cases Added:								
New Cases Filed	32,098	36,135	3,305	8,623	15,688	8,191	55,400	337,378
Other Cases Reaching Docket:								
Cases Reactivated	372	67	10	152	787	237	1,836	8,200
All Other Cases Added	524	1,384	77	2,235	2,163	1,491	6,752	21,646
Total Active Cases on Docket	50,794	57,801	5,937	26,568	42,323	23,619	104,351	681,716
Dispositions:								
Change of Venue Transfers	62	70	18	473	746	215	1,331	3,714
Default Judgments	2,996	2,208	255	592	880	192	1,780	20,863
Agreed Judgments	6,890	10,634	633	3,001	5,931	2,515	23,142	105,897
Summary Judgments	6	6	3	1	6	7	6	191
Final Judgments:								
After Non-Jury Trial	5,431	6,334	827	2,583	2,561	1,881	12,963	92,329
By Jury Verdict	9	5	1	11	8	7	30	168
By Directed Verdict	0	4	0	1	7	7	5	96
Dismissed for Want of Prosecution	2,771	2,768	308	1,479	2,398	1,473	2,830	38,229
Non-Suited or Dismissed by Plaintiff	6,734	6,846	674	629	1,299	1,385	5,671	39,831
All Other Dispositions	3,016	5,308	435	791	2,940	951	6,319	35,197
Total Cases Disposed	27,915	34,183	3,154	9,561	16,776	8,633	54,077	336,515
Cases Placed on Inactive Status	112	89	25	185	767	273	2,056	7,662
Cases Pending end of year								
Active Cases	22,522	23,576	2,765	16,797	24,746	14,719	48,580	336,871
Inactive Cases	125	89	33	136	291	292	2,263	4,602

Age of Cases Disposed:	3 Months or Less	Over 3 to 6 Months	Over 6 to 12 Months	12 to 18 Months	Over 18 Months	Total Cases
Number of Cases	124,569	73,278	75,122	27,274	36,272	336,515
Additional Court Activity	:			Total Cases		
	Cas	es in Which J	ury Selected	173		
	Cases ir	n Which Mist	rial Declared	5		
Inj	unction or	Show Cause	Order Issued	34,688		
		rders Signed	7,688			
		Cases Se	et for Review	17,220		
Cases in Which	Plaintiff/Pe	titioner Repr	esented Self	71,300		

District Courts

					Delinquen	t Conduct			
Cases on Docket:	CINS	Capital Murder	Murder	Other Homicides	Aggravated Assault or Attempted Murder	Assault	Indecency with or Sexual Assault of Child	Aggravated Robbery or Robbery	Burglary
Cases Pending beginning of year Active Cases Inactive Cases Docket Adjustments	397 74 -97	18 3 -1	20 4 15	4 1 -1	805 122 7	1,553 270 68	654 69 214	524 142 6	993 172 82
Cases Added: New Petitions Filed Petitions for Transfer to Adult Criminal Court Other Cases Reaching Docket:	129 	13 3	5 3	5 0	1,303 16	2,634 1	641 27	753 16	976 5
Motions to Modify/Enforce/Proceed Filed Cases Reactivated All Other Cases Added Total Active Cases on Docket	9 465 <u>31</u> 934	3 4 0 40	0 4 0 47	0 0 0 8	459 235 <u>14</u> 2,839	729 423 16 5,424	164 122 18 1,840	221 238 4 1,762	468 190 15 2,729
Adjudications: Findings of Delinquent Conduct or CINS: Plea of True	40	4	2	3	744	972	321	531	659
By the Court By the Jury Total Findings of DC/CINS	17 0 57	0 0 4	0 0 2	0 0 3	33 0 777	78 <u>1</u> 1,051	33 2 356	27 <u>1</u> 559	42 1 702
Deferred Prosecution	17	0	0	0	241	941	64	20	150
Transferred to Adult Criminal Court		7	6	0	11	0	19	49	6
Findings of No DC or No CINS: By the Court By the Jury	3	0 0	0	0	3	2	1 2	3	2
Total Findings of No DC/No CINS Dismissals	3 45	0 0	0 1	0 0	6 241	5 581	3 121	3 56	2 225
Motions to Modify Disposition: Denied Granted	0 12	03	0	0	44 315	57 291	11 105	30 161	41 327
All Other Adjudications/Findings Total Cases Adjudicated	<u>11</u> 145	<u>2</u> 16	<u>0</u> 9	0 3	<u>155</u> 1,790	<u>511</u> 3,437	<u>110</u> 789	<u>91</u> 969	<u>63</u> 1,516
Cases Placed on Inactive Status	22	4	3	0	208	368	126	179	201
Cases Pending end of year Active Cases Inactive Cases	405 80	20 3	33 5	5 1	812 124	1,557 275	914 82	573 124	1,027 167
Dispositions: Cases with Finding of DC/CINS Probation Granted Determinate Sentence Probation All Other Probation Committed to Texas Juvenile Justice Dept.	 35	1 0	0 0	0 2	247 453	454 530	77 221	193 203	100 549
Determinate Sentence Indeterminate Sentence Final Judgment Without Any Disposition Cases with Granted Motion to Modify Disp.	 1	3 0 0	0 1 0	0 0 1	26 62 47	3 11 45	7 23 22	89 15 45	3 44 27
Probation Revoked, Child Sent to TJJD All Other Dispositions	 14	0 3	0 0	0 0	17 198	2 281	12 70	11 138	18 199
30 Days	31 to 90	91 to 2	180 0.4	er 180	Total				

Age of Cases Adjudicated:	30 Days	31 to 90	91 to 180	Over 180	Total
	or Less	Days	Days	Days	Cases
Number of Cases	7,020	6,932	3,513	4,535	22,000

			Delin	quent Con	duct				Total D	C Cases
Cases on Docket:	Theft	Auto Theft	Felony Drug Offenses	Misdemeanor Drug Offenses	DWI	Contempt of Court	All Other Offenses	Total Cases	Felonies	Misdemeanors
Cases Pending beginning of year Active Cases Inactive Cases Docket Adjustments	825 212 1	324 35 -10	387 53 -14	797 159 -17	23 5 -1	147 34 -1	10,165 456 60	17,636 1,811 311	4,477 868 25	4,864 1,049 62
Cases Added: New Petitions Filed Petitions for Transfer to Adult Criminal Court Other Cases Reaching Docket:	712 3	477 1	459 0	1,202 0	24 0	2 0	5,067 4	14,402 79	5,845 73	7,566 4
Motions to Modify/Enforce/Proceed Filed Cases Reactivated All Other Cases Added	489 263 11	215 92 5	153 46 4	506 268 11	2 9 0	13 7 0	2,632 818 71	6,063 3,184 200	2,463 1,236 71	3,149 1,932 75
Total Active Cases on Docket	2,304	1,104	1,035	2,767	57	168	18,817	41,875	14,190	17,652
Adjudications: Findings of Delinquent Conduct or CINS: Plea of True By the Court By the Jury Total Findings of DC/CINS	531 42 0 573	359 18 0 377	190 19 2 211	621 50 0 671	18 1 0 19	4 0 0 4	2,499 320 <u>3</u> 2,822	7,498 680 <u>10</u> 8,188	3,602 184 <u>4</u> 3,790	3,607 259 4 3,870
Deferred Prosecution	220	31	163	372	1	0	1,174	3,394	989	2,239
Transferred to Adult Criminal Court		-		0	0	0			112	2,239
Findings of No DC or No CINS: By the Court By the Jury	1 1 0	1 0 0	10 0 1	2 0	0	0	10 4 2	120 21 11	9	5 7 5
Total Findings of No DC/No CINS	1	0	1	2	0	0	6	32	15	12
Dismissals	157	53	72	196	4	3	1,180	2,935	905	1,708
Motions to Modify Disposition: Denied Granted	43 236	21 150	15 56	37 189	0 1	2 4	237 1,465	538 3,315	266 1,582	270 1,583
All Other Adjudications/Findings	269	46	86	336	3	1	1,160	2,844	800	1,779
Total Cases Adjudicated	1,500	679	614	1,803	28	14	8,054	21,366	8,459	11,464
Cases Placed on Inactive Status	169	84	34	230	4	3	709	2,344	1,074	1,527
Cases Pending end of year Active Cases Inactive Cases	580 171	324 44	379 48	684 171	25 0	151 30	9,906 486	17,395 1,811	4,537 821	3,995 1,310
Dispositions: Cases with Finding of DC/CINS Probation Granted										
Determinate Sentence Probation All Other Probation Committed to Texas Juvenile Justice Dept.	265 265	157 180	62 120	262 360	5 16	2 2	1,248 1,371	3,073 4,307	1,235 2,071	1,597 1,985
Determinate Sentence Indeterminate Sentence Final Judgment Without Any Disposition Cases with Granted Motion to Modify Disp.	0 16 34	3 13 31	1 13 23	0 1 50	0 0 0	0 0 2	24 71 214	159 270 542	131 235 265	6 13 265
Probation Revoked, Child Sent to TJJD All Other Dispositions	10 205	6 102	0 56	1 220	0 1	0 8	22 1,007	99 2,502	86 1,128	7 1,294

Additional Court Activity:	CINS	DC	Total Cases
Grand Jury Approvals		702	702
Release or Transfer Hearings		144	144
Detention Hearings	1,836	26,078	27,914
Cases Set for Review	51	7,645	7,696
Competency Hearings	0	40	40
Motions to Suppress Granted or Denied	1	60	61
Applications for Sealing Records	2	639	641
Motions for Sex Offender Un- or Deregistration	0	27	27
Cases in Which Attorney Appointed as Counsel	63	18,516	18,579
Cases with Retained Counsel	18	2,866	2,884

Statutory County Courts

Felony Case Activity Report

Cases on Docket:	Capital Murder	Murder	Other Homicides	Aggravated Assault or Attempted Murder	Sexual Assault of Adult	Indecency with or Sexual Assault of Child	Family Violence Assault	Aggravated Robbery or Robbery
Cases Pending beginning of year	0	1	2	20	4	22		C
Active Cases Inactive Cases	0	1 0	2 3	29 6	4 0	32 3	3 0	6 3
Docket Adjustments	0	0	0	3	0	5	0	1
Cases Added: Filed by Indictment or Information Other Cases Reaching Docket:	0	0	2	30	1	10	15	6
Motions to Revoke Filed	0	0	1	7	0	4	4	4
Cases Reactivated	0	0	4	4	0	1	0	0
All Other Cases Added	0	0	0	0	0	0	0	0
Total Active Cases on Docket	0	1	9	73	5	52	22	17
Dispositions: Convictions:			-				-	
Guilty Plea or Nolo Contendere	0	0 0	0 0	10 0	1 0	18 0	4	0 0
By the Court By the Jury	0	0	0	1	0	1	0	0
Total Convictions	0	0	0	11	1	19	5	0
Placed on Deferred Adjudication	0	0	1	16	0	4	3	1
Acquittals:								
By the Court	0	0	0	0	0	0	0	0
By the Jury	0	0	0	0	0	0	0	0
Total Acquittals	0	0	0	0	0	0	0	0
Dismissals	0	0	0	1	2	9	2	1
Motions to Revoke:								
Granted/Revoked	0	0	0	5	0	4	0	4
Denied/Continued	0	0	0	2	0	0	1	2
All Other Dispositions	0	0	0	0	0	1	0	0
Total Cases Disposed	0	0	1	35	3	37	11	8
Cases Placed on Inactive Status	0	0	4	5	0	1	1	1
Cases Pending end of year Active Cases Inactive Cases	0	1 0	4	33 7	2 0	14 3	10 1	9
Cases in Which Death Penalty Sought Death Penalty Not Sought								
Sentencing Information:								
Prison	0	0	0	4	0	9	11	0
State Jail	0	0	0	1	0	0	0	0
Local Jail	0	0	0	1	0	0	0	0
Probation/Community Supervision	0	0	0	3	0	0	5	0
Shock Probation	0	0	0 0	0	0	0 0	0 0	0
Fine Only Other	0	0 0	0	0 0	0 0	0	0	0 0

Cases on Docket:	Burglary	Theft	Auto Theft	Drug Sale or Manufacture	Drug Possession	Felony DWI	Other Felony	Total Cases
Cases Pending beginning of year	20	22	22	10	117	202	75	572
Active Cases Inactive Cases	29 10	33 18	23 17	16 2	117 25	202 80	75 24	572 191
Docket Adjustments	5	14	9	2	6	19	9	73
Cases Added: Filed by Indictment or Information Other Cases Reaching Docket:	31	54	19	11	148	148	80	555
Motions to Revoke Filed	19	12	13	8	36	35	28	171
Cases Reactivated	4	9	11	2	6	59	5	105
All Other Cases Added Total Active Cases on Docket	0	0	0 75	<u> </u>	<u> </u>	<u> </u>	0 197	<u> </u>
	00	122	/5	55	515	404	197	1,477
Dispositions: Convictions:								
Guilty Plea or Nolo Contendere	22	32	21	4	72	194	40	418
By the Court	0	0	1	0	8	1	2	13
By the Jury Total Convictions	23	0	<u>1</u> 23	0	2 82	<u> </u>	0 42	9 440
			-					
Placed on Deferred Adjudication	10	12	1	8	45	1	16	118
Acquittals:							_	
By the Court By the Jury	0	0 0	0 0	0 0	0 0	0 0	0 0	0 0
Total Acquittals	0	0	0	0	0	0	0	0
Dismissals	0	8	6	2	12	9	13	65
Motions to Revoke: Granted/Revoked Denied/Continued	8	4	12 0	5	17 6	18 4	21 6	98 35
			-					
All Other Dispositions Total Cases Disposed	0 48	<u>2</u> 61	<u> </u>	<u> </u>	4 166	<u>5</u> 235	2	14 770
Cases Placed on Inactive Status	14	26	16	0	20	-33	16	183
Cases Pending end of year								
Active Cases	31	40	28	16	139	153	85	565
Inactive Cases	15	30	11	0	27	97	31	228
Cases in Which Death Penalty Sought Death Penalty Not Sought								
Sentencing Information:								
Prison	4	1	1	1	16	68	15	130
State Jail	12	10	10	0	18	11	3	65 15
Local Jail Probation/Community Supervision	0	3 19	1 9	0 2	0 50	8 110	2 21	15 226
Shock Probation	0	0	0	0	0	0	1	1
Fine Only	0	0	0	0	0	0	0	0
Other	0	0	0	0	0	0	1	1

Age of Cases Disposed:	90 Days	91 to 180	181 to 365	Over 365	Total
	or Less	Days	Days	Days	Cases
Number of Cases	196	159	219	196	770

Statutory County Courts

Misdemeanor Case Activity Report

Cases on Docket:	DWI - First Offense	DWI - Second Offense	Theft	Theft by Check	Drug Possession - Marijuana	Drug Offenses - Other
Cases Pending beginning of year Active Cases Inactive Cases Docket Adjustments	55,419 28,923 -1,731	8,476 3,536 -275	37,710 37,489 -1,931	22,867 26,297 1,041	31,296 12,532 -306	12,390 3,889 -161
Cases Added: New Cases Filed Appealed from Lower Courts Other Cases Reaching Docket: <i>Motions to Revoke Filed</i> <i>Cases Reactivated</i>	54,298 40 7,961 9,705	11,409 18 1,793 2,484	35,693 55 5,795 15,975	8,700 5 844 7,657	58,088 27 5,179 11,299	19,285 104 1,761 3,198
All Other Cases Added Total Active Cases on Docket	158 125,850	<u>118</u> 24,023	204 93,501	<u>21</u> 41,135	150 105,733	91 36,668
Dispositions: Convictions: <i>Guilty Plea or Nolo Contendere</i>	39,464	9,674	18,641	2,943	23,727	7,588
By the Court By the Jury	157 677	36 115	48 40	43 6	77 28	18 11
Total Convictions Deferred Adjudication	40,298 2,422	9,825 288	18,729 10,085	2,992 1,230	23,832 11,040	7,617 2,469
Acquittals By the Court By the Jury Total Acquittals	116 273 389	11 54 65	11 42 53	7 8 15	8 	1 9 10
Dismissals	13,352	1,365	15,190	10,418	19,119	6,735
Motions to Revoke Granted/Revoked Denied/Continued	3,861 3,181	939 760	3,608 1,777	670 365	3,334 1,394	1,124 347
All Other Dispositions Total Cases Disposed	1,218 64,721	<u>183</u> 13,425	1,220 50,662	<u>169</u> 15,859	<u>1,967</u> 60,719	911 19,213
Placed on Inactive Status	10,019	2,693	16,066	6,069	12,540	3,462
Cases Pending end of year Active Cases Inactive Cases	53,190 26,954	7,845 3,627	27,123 37,223	18,608 24,858	32,353 13,619	13,983 4,084
Sentencing Information: Local Jail Probation/Comm. Supervision Fine Only Other	19,527 21,190 706 412	4,791 4,792 102 119	14,977 3,816 853 382	2,143 1,310 385 252	19,003 4,212 2,409 567	5,493 1,232 295 204

Age of Cases Disposed:	30 Days	31 to 60	61 to 90	Over 90	Total
	or Less	Days	Days	Days	Cases
Number of Cases			41,054	261,255	449,328

Information on Trafficking of Persons:	Total
Cases for Trafficking of Persons	0
Cases for Prostitution	2,849
Cases for Compelling Prostitution	0

Cases on Docket:	Family Violence Assault	Assault - Other	Traffic	DWLS/DWLI	Other Misdemeanor Cases	Total Cases
Cases Pending beginning of year						
Active Cases	22,444	12,999	12,118	11,479	64,014	291,212
Inactive Cases	10,587	8,083	8,770	7,946	39,839	187,891
Docket Adjustments	-31	-103	493	-63	888	-2,179
Cases Added:						
New Cases Filed	30,659	10,878	6,465	22,273	111,295	369,043
Appealed from Lower Courts	24	58	18,647	162	4,224	23,364
Other Cases Reaching Docket:						
Motions to Revoke Filed	2,673	1,244	715	867	7,503	36,335
Cases Reactivated	8,720	3,166	1,926	6,168	24,234	94,532
All Other Cases Added	312	182	74	23	424	1,757
Total Active Cases on Docket	64,801	28,424	40,438	40,909	212,582	814,064
Dispositions: Convictions:						
Guilty Plea or Nolo Contendere	10,321	4,583	6,027	10,933	58,683	192,584
By the Court	30	17	37	14	164	641
By the Jury	151	50	12	9	194	1,293
Total Convictions	10,502	4,650	6,076	10,956	59,041	194,518
Deferred Adjudication	5,332	2,008	9,272	1,969	16,376	62,491
Acquittals By the Court	60	24	10	4	46	298
By the Jury	243	90	16	14	227	1,001
Total Acquittals	303	114	26	18	273	1,299
Dismissals	14,927	4,960	9,545	8,474	39,865	143,950
Motions to Revoke						
Granted/Revoked	1,632	774	385	613	4,562	21,502
Denied/Continued	768	429	302	239	2,475	12,037
All Other Dispositions	967	411	1,144	1,255	4,086	13,531
Total Cases Disposed	34,431	13,346	26,750	23,524	126,678	449,328
Placed on Inactive Status	8,907	3,099	2,020	6,238	25,631	96,744
Cases Pending end of year						
Active Cases	21,285	11,907	11,453	11,773	60,159	269,679
Inactive Cases	10,842	8,038	8,897	7,283	40,911	186,336
Sentencing Information:						
Local Jail	8,186	3,848	1,918	8,855	49,528	138,269
Probation/Comm. Supervision	2,597	983	4,331	1,019	7,342	52,824
Fine Only Other	562	239	3,352	1,252	1,703	11,858
Other	232	128	261	295	1,133	3,985

Additional Court Activity:	Misdemeanor	Felony	Total Cases
Cases in Which Jury Selected	1,745	5	1,750
Cases in Which Mistrial Declared	99	1	100
Motions to Suppress Granted or Denied	1,695	7	1,702
Competency Hearings Held	2,059	0	2,059
Cases Set for Review	22,843	3	22,846
Cases in Which Attorney Appointed as Counsel	178,063	311	178,374
Cases with Retained Counsel	155,263	248	155,511

Statutory County Courts

			Injury or	Damage		
Cases on Docket:	Motor Vehicle	Medical Malpractice	Other Professional Malpractice	Product Liability - Asbestos/ Silica	Other Product Liability	Other Injury or Damage
Cases Pending beginning of year						
Active Cases	19,731	93	17	27	121	5,326
Inactive Cases	959	0	2	3	6	416
Docket Adjustments	27	3	-1	-1	2	-135
Cases Added:						
New Cases Filed	13,888	33	12	4	64	2,336
Cases Appealled from Lower Courts	23	1	0	0	0	48
Other Cases Reaching Docket:						
Cases Reactivated	279	0	1	0	2	62
All Other Cases Added	402	2	0	0	1	81
Total Active Cases on Docket	34,350	132	29	30	190	7,718
Dispositions:						
Change of Venue Transfers	77	0	0	0	0	32
Default Judgments	1,476	1	0	0	3	158
Agreed Judgments	666	2	0	0	4	163
Summary Judgments	140	0	0	0	2	76
Final Judgments:						
After Non-Jury Trial	661	2	0	0	4	159
By Jury Verdict	153	3	0	0	0	27
By Directed Verdict	15	0	0	0	1	6
Dismissed for Want of Prosecution	2,051	3	4	19	14	366
Non-Suited or Dismissed by Plaintiff	7,312	25	5	0	43	1,305
All Other Dispositions	2,519	4	2	0	19	479
Total Cases Disposed	15,070	40	11	19	90	2,771
Cases Placed on Inactive Status	611	0	0	0	2	114
Cases Pending end of year						
Active Cases	18,913	92	19	13	99	4,918
Inactive Cases	1,052	0	0	1	5	383

	Real Pr	operty	Cont	tract				
Cases on Docket:	Eminent Domain	Other Real Property	Consumer/ Commercial/ Debt	Other Contract	Civil Cases Relating to Criminal Matters	All Other Civil Cases	Tax	Total Cases
Cases Pending beginning of year								
Active Cases	3,894	1,301	100,259	6,015	29,746	20,054	4,052	190,636
Inactive Cases	15	17	7,063	1,633	199	395	1	10,709
Docket Adjustments	-312	-52	-63,336	75	52,656	-3,151	-222	-14,447
Cases Added:								
New Cases Filed	936	1,178	32,540	6,115	31,803	14,144	1,724	104,777
Cases Appealed from Lower Courts	1	146	230	3,336	22	3,301	0	7,108
Other Cases Reaching Docket:								
Cases Reactivated	31	5	782	165	19	76	0	1,422
All Other Cases Added	10	31	2,063	160	201	691	0	3,642
Total Active Cases on Docket	4,560	2,609	72,538	15,866	114,447	35,115	5,554	293,138
Dispositions:								
Change of Venue Transfers	3	4	86	22	15	67	0	306
Default Judgments	1	34	9,184	970	4,119	901	280	17,127
Agreed Judgments	272	39	2,998	1,007	5,579	1,081	230	12,041
Summary Judgments	3	13	1,027	195	64	195	70	1,785
Final Judgments:								
After Non-Jury Trial	178	146	1,383	1,835	2,548	2,022	148	9,086
By Jury Verdict	9	1	29	9	1	23	0	255
By Directed Verdict	1	0	5	3	5	49	0	85
Dismissed for Want of Prosecution	20	310	4,030	1,592	1,283	1,666	27	11,385
Non-Suited or Dismissed by Plaintiff	205	124	12,128	1,878	5,878	3,384	828	33,115
All Other Dispositions	186	348	3,144	971	9,239	6,841	164	23,916
Total Cases Disposed	878	1,019	34,014	8,482	28,731	16,229	1,747	109,101
Cases Placed on Inactive Status	57	4	1,885	304	86	165	0	3,228
Cases Pending end of year								
Active Cases	3,654	1,586	38,128	7,204	85,817	18,888	3,807	183,138
Inactive Cases	12	16	6,680	1,648	79	318	1	10,195

Age of Cases Disposed:	3 Months or Less	Over 3 to 6 Months		12 to 18 Months	Over 18 Months	Total Cases
Number of Cases	37,507	19,717	22,432	9,182	20,263	109,101

Additional Court Activity:	Total Cases
Cases in Which Jury Selected	407
Cases in Which Mistrial Declared	16
Injunction or Show Cause Order Issued	1,239
Cases in Which Plaintiff/Petitioner Represented Self	5,934

Statutory County Courts

	Dive	orce						
Cases on Docket:	Children	No Children	Parent-Child - No Divorce	Child Protective Services	Termination of Parental Rights	Adoption	Protective Orders - No Divorce	All Other Family Law Cases
Cases Pending beginning of year							•	
Active Cases	8,725	5,224	2,649	2,475	243	619	1,549	3,770
Inactive Cases	29	22	9	9	1	0	7	10
Docket Adjustments	-141	-30	-65	-54	-13	10	-25	-66
Cases Added:								
New Cases Filed	6,656	7,291	1,613	1,627	239	931	1,294	1,775
Other Cases Reaching Docket:								
Cases Reactivated	9	5	6	2	0	0	7	6
All Other Cases Added	222	71	167	33	17	9	22	521
Total Active Cases on Docket	15,471	12,561	4,370	4,083	486	1,569	2,847	6,006
Dispositions:								
Change of Venue Transfers	22	11	21	18	3	3	7	22
Default Judgments	138	203	68	9	6	5	18	21
Agreed Judgments	1,678	1,844	236	76	21	101	71	237
Summary Judgments	2	3	1	2	0	1	0	1
Final Judgments:								
After Non-Jury Trial	3,523	4,047	714	511	101	588	477	816
By Jury Verdict	28	19	6	5	1	1	6	6
By Directed Verdict	1	0	0	1	1	0	0	0
Dismissed for Want of Prosecution	671	593	302	39	13	37	160	184
Non-Suited or Dismissed by Plaintiff	479	318	162	404	9	16	177	117
All Other Dispositions	235	163	212	140	54	169	154	591
Total Cases Disposed	6,777	7,201	1,722	1,205	209	921	1,070	1,995
Cases Placed on Inactive Status	9	7	3	1	0	0	1	3
Cases Pending end of year								
Active Cases	8,688	5,351	2,644	2,878	278	648	1,773	4,007
Inactive Cases	26	26	7	7	0	0	4	8

Statutory County Court Family Cases

		Title IV-D			Post-Judgm	ent Action	5	
Cases on Docket:	Paternity	Support Order	UIFSA	Modification - Custody	Modification - Other	Enforcement	Title IV-D	Total Cases
Cases Pending beginning of year								
Active Cases	2,610	1,780	251	2,044	2,929	1,908	6,048	42,824
Inactive Cases	1	6	2	2	10	15	227	350
Docket Adjustments	-300	-264	-24	-13	-118	-93	-270	-1,466
Cases Added:								
New Cases Filed	5,008	2,573	459	878	1,229	766	5,640	37,979
Other Cases Reaching Docket:								
Cases Reactivated	0	1	0	0	4	4	148	192
All Other Cases Added	185	70	10	275	308	245	1,488	3,643
Total Active Cases on Docket	7,503	4,160	696	3,184	4,352	2,830	13,054	83,172
Dispositions:								
Change of Venue Transfers	5	7	0	52	66	19	141	397
Default Judgments	246	85	10	24	31	11	118	993
Agreed Judgments	1,017	538	41	228	241	151	1,671	8,151
Summary Judgments	0	3	0	0	0	2	0	15
Final Judgments:								
After Non-Jury Trial	1,617	1,158	109	350	477	213	1,844	16,545
By Jury Verdict	23	6	1	0	8	10	15	135
By Directed Verdict	0	0	0	0	1	2	0	6
Dismissed for Want of Prosecution	52	50	10	155	149	98	49	2,562
Non-Suited or Dismissed by Plaintiff	786	342	69	51	59	107	594	3,690
All Other Dispositions	243	221	118	153	200	160	1,027	3,840
Total Cases Disposed	3,989	2,410	358	1,013	1,232	773	5,459	36,334
Cases Placed on Inactive Status	0	2	0	0	4	1	183	214
Cases Pending end of year								
Active Cases	3,515	1,748	338	2,171	3,120	2,057	7,421	46,637
Inactive Cases	0	7	2	2	6	11	253	359

Number of Cases15,2347,6156,5372,2954Additional Court Activity:Total CasesCases in Which Jury Selected26Cases in Which Mistrial Declared1Injunction or Show Cause Order Issued2,389Protective Orders Signed753	Months Cases
Cases in Which Jury Selected 26 Cases in Which Mistrial Declared 1 Injunction or Show Cause Order Issued 2,389	4,653 36,334
Cases in Which Jury Selected26Cases in Which Mistrial Declared1Injunction or Show Cause Order Issued2,389	
Injunction or Show Cause Order Issued 2,389	
,	
Protective Orders Signed 753	
Cases Set for Review 637	
Cases in Which Plaintiff/Petitioner Represented Self 7,891	

Statutory County Courts

					Delinquer	t Conduct			
Cases on Docket:	CINS	Capital Murder	Murder	Other Homicides	Aggravated Assault or Attempted Murder	Assault	Indecency with or Sexual Assault of Child	Aggravated Robbery or Robbery	Burglary
Cases Pending beginning of year Active Cases Inactive Cases Docket Adjustments	551 69 -132	2 2 -2	4 0 4	4 0 -2	391 70 -19	1,060 177 -273	310 6 -17	107 9 6	410 25 -10
Cases Added: New Petitions Filed Petitions for Transfer to Adult Criminal Court Other Cases Reaching Docket:	99	5 2	6 2	0 0	306 2	898 1	293 11	97 13	353 0
Motions to Modify/Enforce/Proceed Filed Cases Reactivated All Other Cases Added Total Active Cases on Docket	7 0 1 526	0 0 0 7	0 0 0 16	0 0 0 2	63 4 4 751	129 46 7 1,868	56 1 13 667	16 1 3 243	101 8 8 870
Adjudications:	520	/	10	Z	751	1,000	007	245	870
Findings of Delinquent Conduct or CINS: Plea of True By the Court By the Jury	53 5 0	0 0 0	5 0 0	0 0 0	168 22 1	442 51 1	172 22 1	69 6 0	219 28 0
Total Findings of DC/CINS	58	0	5	0	191	494	195	75	247
Deferred Prosecution	5	0	0	0	16	56	4	3	17
Transferred to Adult Criminal Court		2	1	0	1	1	10	7	2
Findings of No DC or No CINS: By the Court By the Jury	1 0	0 0	0 0	0 0	0 0	7 1	0 2	0 0	1
Total Findings of No DC/No CINS	1	0	0	0	0	8	2	0	2
Dismissals	94	0	0	0	79	334	63	15	57
Motions to Modify Disposition: Denied Granted	3 3	0 0	0 0	0 0	7 45	17 83	7 36	2 7	6 72
All Other Adjudications/Findings Total Cases Adjudicated	12 176	0	0	0	25 364	<u>48</u> 1,041	<u>17</u> 334	6 115	28 431
Cases Placed on Inactive Status	1/6	2	0	0	304 8	50	334 4	4	431
Cases Pending end of year	1	0	0	0	0	50	4	4	13
Active Cases Inactive Cases	416 3	6 0	10 0	1 1	369 70	767 178	325 7	124 12	427 27
Dispositions: Cases with Finding of DC/CINS Probation Granted									
Determinate Sentence Probation All Other Probation Committed to Texas Juvenile Justice Dept.	 45	0 0	1 0	0 0	31 112	81 333	44 112	13 35	49 150
Determinate Sentence Indeterminate Sentence Final Judgment Without Any Disposition	 8	0 0 0	2 0 1	0 0 0	4 10 21	2 4 53	3 19 9	6 6 4	5 10 31
Cases with Granted Motion to Modify Disp. Probation Revoked, Child Sent to TJJD All Other Dispositions	 2	0 0	0 1	0 0	17 34	14 65	11 20	2 5	17 47
Age of Cases Adjudicated: 30 Days or Less	31 to 90 Days	91 to Day		er 180 Days	Total Cases				
Number of Cases 1,201	2,086	1,26	i9 1	,234	5,790				

Statutory County Court Juvenile Cases

			Delir	quent Con	duct				Total D	C Cases
Cases on Docket:	Theft	Auto Theft	Felony Drug Offenses	Misdemeanor Drug Offenses	DWI	Contempt of Court	All Other Offenses	Total Cases	Felonies	Misdemeanors
Cases Pending beginning of year Active Cases Inactive Cases Docket Adjustments	574 35 3	128 12 -3	194 16 -24	839 108 2	13 0 -1	22 0 -6	2,803 424 -415	7,412 953 -889	1,247 31 -68	2,275 53 -120
Cases Added: New Petitions Filed Petitions for Transfer to Adult Criminal Court	454	124 0	-24 165 1	632 0	9	-0 6 0	-413 1,220 9	4,667	1,601 25	2,014
Other Cases Reaching Docket: Motions to Modify/Enforce/Proceed Filed Cases Reactivated All Other Cases Added Total Active Cases on Docket	113 7 11	29 0 3	1 34 3 1 374	110 21 12	0 2 0 1 24	18 0 0	252 56 123	930 147 187	401 5 42	463 22 45
Adjudications: Findings of Delinquent Conduct or CINS: Plea of True By the Court By the Jury	1,163 287 24 0	281 88 11 0	94 5 0	1,616 349 17 0	6 0 0	40 5 0 0	4,048 725 72 1	12,496 2,682 263 4	3,253 982 137 2	4,704 1,007 100 2
Total Findings of DC/CINS Deferred Prosecution	311 49	99 2	99 17	366 66	6 0	5	798 98	2,949 333	1,121 83	1,109 219
Transferred to Adult Criminal Court	0	1	1	1	0	0	0	27	19	1
Findings of No DC or No CINS: By the Court By the Jury Total Findings of No DC/No CINS	15 0 15	0 0 0	2 0 2	1 0 1	0 0 0	0 0 0	5 0 5	32 4 36	0 3 3	0 1 1
Dismissals	149	21	53	139	0	11	386	1,401	340	556
Motions to Modify Disposition: Denied Granted	13 67	1 23	1 23	19 75	1 4	0 4	27 165	104 607	29 274	53 271
All Other Adjudications/Findings	46	5	13	44	1	0	88	333	125	148
Total Cases Adjudicated	650	152	209	711	12	20	1,567	5,790	1,994	2,358
Cases Placed on Inactive Status	14	1	2	47	0	1	70	215	17	49
Cases Pending end of year Active Cases Inactive Cases	504 34	127 11	156 16	891 95	12 0	20 0	2,666 146	6,821 600	1,232 11	2,311 17
Dispositions: Cases with Finding of DC/CINS Probation Granted										
Determinate Sentence Probation All Other Probation Committed to Texas Juvenile Justice Dept.	70 189	38 43	28 67	73 257	2 21	7 7	175 450	612 1,821	260 663	291 744
Determinate Sentence Indeterminate Sentence Final Judgment Without Any Disposition	2 9 28	0 3 4	0 2 7	1 2 21	0 0 2	0 0 2	8 30 37	33 95 228	20 58 95	4 9 124
Cases with Granted Motion to Modify Disp. Probation Revoked, Child Sent to TJJD All Other Dispositions	20 61	5 11	5 21	9 65	0 4	1 2	29 119	130 457	84 180	38 235

Additional Court Activity:	CINS	DC	Total Cases
Grand Jury Approvals		31	31
Release or Transfer Hearings		11	11
Detention Hearings	156	6,310	6,466
Cases Set for Review	7	785	792
Competency Hearings	0	14	14
Motions to Suppress Granted or Denied	0	6	6
Applications for Sealing Records	1	189	190
Motions for Sex Offender Un- or Deregistration	0	78	78
Cases in Which Attorney Appointed as Counsel	120	4,141	4,261
Cases with Retained Counsel	37	1,042	1,079

Statutory Courts Probate and Guardianship Case Activity Report

	Dece	edents' Est	ates	Guardia	anships		
Cases on Docket:	Independent Administration	Dependent Administration	All Other Estate Proceedings	Minor	Adult	All Other Cases	Total Cases
New Cases, Applications or Contests Filed	24,524	1,759	12,509	434	3,413	4,662	47,301
Other Cases Added:							
Ancillary Cases	404	129	60	6	71	40	710
All Other Matters	3,679	2,200	1,550	602	14,213	10,378	32,622
Inventories Filed	17,391	1,081		137	1,055		19,664
Guardianship of Person Reports Filed				654	22,994		23,648
Annual or Final Accounts Filed		1,708		1,092	5,099		7,899

Additional Activity:	Total
Guardianships	
Dismissed or Denied	211
Granted	3,360
Closed	1,578
Active	44,871
Chapter 1102 Investigations	4,170
Chapter 48 Removals	87
Hearings Held	58,386
Cases in Which Plaintiff/Petitioner Represented Self	1,575

Statutory County Courts

			Modif	ication
Cases on Docket:	Temporary Mental Health Services	Extended Mental Health Services	Inpatient to Outpatient	Outpatient to Inpatient
Intake				
New Applications Filed	40,046	243	86	85
Orders for Protective Custody Signed	36,699			
Hearings				
Probable Cause Hearings Held	27,389			
Release/Dismissal Prior to Final Hearing	28,131	7	4	7
Final Commitment Hearings Held	9,739	208	3	3
Other Information				
Disposition at Final Hearing				
Denied (Release)	5,398	13	1	0
Granted (Commit)				
Inpatient	6,367	178	3	
Outpatient	257	33		11

Order to Authorize	Total
Psychoactive Medications	
New Applications Filed	3,709
Dismissal Prior to Hearing	573
Hearings Held	2,598
Disposition at Hearing	
Denied	82
Granted	2,605

Constitutional County Courts

Criminal Case Activity Report

Cases on Docket:	DWI - First Offense	DWI - Second Offense	Theft	Theft by Check	Drug Possession - Marijuana	Drug Offenses - Other
Cases Pending beginning of year Active Cases Inactive Cases Docket Adjustments	11,938 2,089 -878	1,529 336 -5	6,554 2,109 -459	12,960 4,009 -10	6,349 1,529 175	3,967 548 -821
Cases Added: New Cases Filed Appealed from Lower Courts Other Cases Reaching Docket: <i>Motions to Revoke Filed</i> <i>Cases Reactivated</i> <i>All Other Cases Added</i>	4,495 1 554 715 14	1,203 1 207 218 6	2,760 4 484 857 7	2,082 0 178 1,214 20	7,441 6 812 1,151 50	2,503 55 298 419 37
Total Active Cases on Docket	16,839	3,159	10,207	16,444	15,984	6,458
Dispositions: Convictions: <i>Guilty Plea or Nolo Contendere</i> <i>By the Court</i> <i>By the Jury</i> Total Convictions	2,803 233 10 3,046	954 48 1,006	1,397 94 1 1,492	851 37 	2,775 196 	1,023 76 0 1,099
Deferred Adjudication	253	29	392	158	1,598	300
Acquittals By the Court By the Jury Total Acquittals	13 7 20	4 3 7	14 1 15	4 1 5	4 0 4	2 2 4
Dismissals	1,547	198	1,350	2,430	1,954	1,198
Motions to Revoke Granted/Revoked Denied/Continued	330 105	110 32	329 73	122 48	464 144	167 39
All Other Dispositions	286	56	133	92	397	90
Total Cases Disposed Placed on Inactive Status	5,587 803	1,438 260	3,784 945	3,745 997	7,533 1,400	2,897 519
Cases Pending end of year Active Cases Inactive Cases	10,497 2,074	1,454 332	5,551 2,113	11,765 3,613	7,212 1,539	3,062 606
Sentencing Information: Local Jail Probation/Comm. Supervision Fine Only Other	709 1,788 137 266	249 595 34 67	771 553 70 168	426 281 172 178	1,444 1,095 360 319	589 308 62 78

Cases on Docket:	Family Violence Assault	Assault - Other	Traffic	DWLS/DWLI	Other Misdemeanor Cases	Total Cases
Cases Pending beginning of year Active Cases Inactive Cases Docket Adjustments	2,061 422 96	3,602 390 -744	7,375 563 -977	3,826 673 294	18,860 2,536 -1,322	79,021 15,204 -4,651
Cases Added: New Cases Filed Appealed from Lower Courts Other Cases Reaching Docket: <i>Motions to Revoke Filed</i> <i>Cases Reactivated</i> <i>All Other Cases Added</i>	2,632 2 320 405 7	1,692 7 149 261 6	2,480 2,229 106 218 39	4,093 36 378 850 23	12,015 463 814 2,078 45	43,396 2,804 4,300 8,386 254
Total Active Cases on Docket	5,523	4,973	11,470	9,500	32,953	133,510
Dispositions: Convictions: Guilty Plea or Nolo Contendere By the Court By the Jury Total Convictions	964 109 <u>3</u> 1,076	671 47 3 721	808 56 872	1,943 58 5 2,006	5,034 435 23 5,492	19,223 1,389 <u>60</u> 20,672
Deferred Adjudication	318	235	1,707	545	1,107	6,642
Acquittals By the Court By the Jury Total Acquittals	1 12 13	1 5 6	3 2 5	6 0 6	14 3 17	66 36 102
Dismissals	1,086	851	2,648	1,391	5,223	19,876
Motions to Revoke Granted/Revoked Denied/Continued	203 54	86 14	47 29	175 82	524 127	2,557 747
All Other Dispositions	147	70	330	178	573	2,352
Total Cases Disposed Placed on Inactive Status	2,897 477	1,983 288	5,638 226	4,383 973	13,063 2,509	52,948 9,397
Cases Pending end of year Active Cases Inactive Cases	2,172 439	2,724 378	5,614 511	4,198 708	2,509 17,648 2,573	9,397 71,897 14,886
Sentencing Information: Local Jail Probation/Comm. Supervision Fine Only Other	532 466 68 120	343 241 56 106	185 375 286 172	733 487 489 203	3,088 1,282 480 567	9,069 7,471 2,214 2,244

Age of Cases Disposed	30 Days	31 to 60	61 to 90	Over 90	Total		
Age of Cases Disposed:	or Less	Days	Days	Days	Cases		
Number of Cases	15,385	7,743 6,964		22,856	52,948		
					_		
Additional Court Activity:			To	tal Cases			
Ca	ises in Wh	ich Jury Sel	ected	29			
Cases	in Which I	Mistrial Dec	lared	0			
Motions to S	uppress Gi	ranted or D	enied	82			
	Competen	cy Hearings	6 Held	2			
	Cases Set for Review 680						
Cases in Which Atto	rney Appo	ney Appointed as Counsel 7,507					
Ca	ases with F	Retained Co	unsel	7,294			

	Injury or	Damage		
Cases on Docket:	Motor Vehicle	Other Injury or Damage	Real Property	Civil Cases Relating to Criminal Matters
Cases Pending beginning of year				
Active Cases	301	110	32	8,248
Inactive Cases	30	6	0	302
Docket Adjustments	-8	-2	-5	-359
Cases Added:				
New Cases Filed	63	11	5	3,190
Appealed from Lower Courts	0	1	1	3
Other Cases Reaching Docket:				
Cases Reactivated	4	0	0	59
All Other Cases Added	0	0	1	262
Total Active Cases On Docket	360	120	34	11,403
Dispositions:				
Change of Venue Transfers	0	0	0	4
Default Judgments	6	0	0	105
Agreed Judgments	8	1	0	675
Summary Judgments	1	0	1	2
Final Judgments:				
After Non-Jury Trial	0	0	1	157
By Jury Verdict	0	0	0	1
By Directed Verdict	0	0	0	0
Dismissed for Want of Prosecution	5	0	0	599
Non-Suited or Dism. by Plaintiff	21	3	5	463
All Other Dispositions	5	1	3	513
Total Cases Disposed	46	5	10	2,519
Cases Placed on Inactive Status	4	0	0	65
Cases Pending end of year				
Active Cases	309	116	24	8,810
Inactive Cases	30	5	0	310

		Contract			
Cases on Docket:	Consumer/ Commercial/ Debt	Landlord/ Tenant	Other Contract	All Other Civil Cases	Total Cases
Cases Pending beginning of year					
Active Cases	2,017	74	232	7,775	18,789
Inactive Cases	150	1	8	672	1,169
Docket Adjustments	-16	-3	-23	-538	-954
Cases Added:					
New Cases Filed	510	34	34	1,546	5,393
Appealed from Lower Courts	5	15	6	66	97
Other Cases Reaching Docket:					
Cases Reactivated	4	2	0	14	83
All Other Cases Added	3	0	0	13	279
Total Active Cases On Docket	2,523	122	249	8,876	23,687
Dispositions:					
Change of Venue Transfers	3	3	0	8	18
Default Judgments	68	7	2	53	241
Agreed Judgments	43	6	1	162	896
Summary Judgments	9	4	0	8	25
Final Judgments:					
After Non-Jury Trial	11	13	5	75	262
By Jury Verdict	0	4	0	1	6
By Directed Verdict	2	1	1	0	4
Dismissed for Want of Prosecution	36	3	1	155	799
Non-Suited or Dism. by Plaintiff	89	2	4	111	698
All Other Dispositions	22	3	1	659	1,207
Total Cases Disposed	283	46	15	1,232	4,156
Cases Placed on Inactive Status	9	2	1	29	110
Cases Pending end of year					
Active Cases	2,232	73	235	7,919	19,718
Inactive Cases	153	2	7	381	888

Age of Cases Disposed:	3 Months	Over 3 to 6	Over 6 to	12 to 18	Over 18	Total
	or Less	Months	12 Months	Months	Months	Cases
Number of Cases	2,082	504	645	675	250	4,156

Additional Court Activity:	Total Cases
Cases in Which Jury Selected	2
Cases in Which Mistrial Declared	0
Injunction or Show Cause Order Issued	10
Protective Orders Signed	130
Cases in Which Plaintiff/Petitioner Represented Self	1,361

Constitutional County Courts

		Delinquent Conduct							
Cases on Docket:	CINS	Capital Murder	Murder	Other Homicides	Aggravated Assault or Attempted Murder	Assault	Indecency with or Sexual Assault of Child	Aggravated Robbery or Robbery	Burglary
Cases Pending beginning of year Active Cases Inactive Cases Docket Adjustments	160 0 -17	2 0 0	3 0 0	1 0 0	34 0 13	115 3 17	72 3 4	9 0 -4	81 2 -5
Cases Added: New Petitions Filed Petitions for Transfer to Adult Criminal Court Other Cases Reaching Docket:	22	0 0	0 0	0 0	29 0	70 2	32 2	7 2	82 0
Motions to Modify/Enforce/Proceed Filed Cases Reactivated All Other Cases Added Total Active Cases on Docket	2 0 0 167	0 0 0 2	0 0 0 3	0 0 0	4 0 1 81	13 0 5 222	3 1 0 114	1 0 1 16	14 0 3 175
	107	2	3	1	81	222	114	10	1/5
Adjudications: Findings of Delinquent Conduct or CINS: Plea of True By the Court By the Jury	6 0 0	0 0 0	0 0 0	0 0 0	18 2 0	25 6 0	9 11 0	1 0 0	42 14 0
Total Findings of DC/CINS	6	0	0	0	20	31	20	1	56
Deferred Prosecution	9	0	0	0	0	10	0	0	6
Transferred to Adult Criminal Court Findings of No DC or No CINS: By the Court	0	0	2	0	0	1	2	0	0
By the Jury Total Findings of No DC/No CINS	0	0	0	0	0	0	<u> </u>	0	0
Dismissals	6	1	0	0	6	27	12	2	11
Motions to Modify Disposition: Denied Granted	0 1	0 0	0 0	0 0	1 1	4 7	0 2	0 1	3 8
All Other Adjudications/Findings	1	0	0	0	6	11	8	1	11
Total Cases Adjudicated	23	1	2	0	34	92	45	5	95
Cases Placed on Inactive Status	4	0	0	0	0	1	1	0	0
Cases Pending end of year Active Cases Inactive Cases	144 0	1 0	1 0	1 0	47 0	127 4	70 1	11 0	79 1
Dispositions: Cases with Finding of DC/CINS Probation Granted									
Determinate Sentence Probation All Other Probation Committed to Texas Juvenile Justice Dept.	 5	0 0	0 0	0 0	8 2	11 9	10 4	1 0	27 17
Determinate Sentence Indeterminate Sentence Final Judgment Without Any Disposition Cases with Granted Motion to Modify Disp.	 0	0 0 0	0 0 0	0 0 0	0 9 0	1 3 4	1 3 1	0 0 0	2 3 0
Probation Revoked, Child Sent to TJJD All Other Dispositions	 1	0 0	0 0	0 0	0 3	0 9	0 4	1 0	3 16
Age of Cases Adjudicated: 30 Days or Less	31 to 90 Days	91 to 2 Day	180 Ove s D	er 180 Days	Total Cases				
Number of Cases 198	232	69	-	138	637				

			Delin	quent Con	duct			Total DC Cases		
Cases on Docket:	Theft	Auto Theft	Felony Drug Offenses	Misdemeanor Drug Offenses	DWI	Contempt of Court	All Other Offenses	Total Cases	Felonies	Misdemeanors
Cases Pending beginning of year Active Cases Inactive Cases Docket Adjustments	60 1 -2	17 0 -1	16 0 -2	75 1 -2	1 0 -1	3 0 -2	538 9 -97	1,187 19 -99	345 9 17	503 7 -40
Cases Added: New Petitions Filed Petitions for Transfer to Adult Criminal Court Other Cases Reaching Docket:	65 1	13 0	14 1	66 0	0 0	2 0	199 5	601 13	194 3	236 3
Motions to Modify/Enforce/Proceed Filed Cases Reactivated All Other Cases Added	2 0 0	3 0 0	5 0 0	12 0 0	1 0 0	3 0 3	34 0 13	97 1 26	28 1 4	47 0 8
Total Active Cases on Docket	126	32	34	151	1	9	692	1,826	592	757
Adjudications: Findings of Delinquent Conduct or CINS: Plea of True By the Court By the Jury Total Findings of DC/CINS	19 6 0 25	9 2 0 11	8 1 0 9	17 4 0 21	0 0 0	0 0 0	56 34 91	210 80 1 291	92 33 0 125	74 23 1 98
Deferred Prosecution	12	0	1	10	0	0	9	57	11	13
Transferred to Adult Criminal Court	0	0	0	0	0	0	4	9	1	5
Findings of No DC or No CINS: By the Court By the Jury Total Findings of No DC/No CINS	0 0 0	0 0 0	0 0 0	1 0 1	0	0 0 0	0	2 1 3	0 1 1	2 0 2
Dismissals	13	4	2	1 19	0	1	32	3 136	40	2 56
Motions to Modify Disposition: Denied Granted	13 2 0	4 0 4	0	19 6 4	0	1 1 4	15 12	32 46	40 10 13	19 21
All Other Adjudications/Findings Total Cases Adjudicated	1 53	1 20	0 14	<u>1</u> 62	0 0	<u> </u>	<u>22</u> 185	<u>63</u> 637	<u>32</u> 233	<u>17</u> 231
Cases Placed on Inactive Status	0	0	0	0	0	0	27	33	1	0
Cases Pending end of year Active Cases Inactive Cases	72 1	12 0	20 0	89 0	1 0	3 0	499 16	1,177 23	359 8	525 8
Dispositions: Cases with Finding of DC/CINS Probation Granted		_								
Determinate Sentence Probation All Other Probation Committed to Texas Juvenile Justice Dept.	11 4	36	4 4	6 7	1 1	1 0	42 20	125 79	46 46	49 31
Determinate Sentence Indeterminate Sentence Final Judgment Without Any Disposition Cases with Granted Motion to Modify Disp.	1 1 1	0 1 0	0 1 0	1 1 3	0 0 0	0 0 0	5 10 4	11 32 13	6 22 0	2 5 13
Probation Revoked, Child Sent to TJJD All Other Dispositions	0 4	1 1	0 1	1 12	0 0	0 3	2 24	8 78	5 30	1 43
Additional Court Activity:			INS	DC		Cases				
Grand J Release or Trar Deten Cases S	tion Hear Set for Rev ency Hear ted or Der valing Reco Deregistra	vals ings ings view ings nied ords tion	 13 0 9 0 1 0 7	34	1 3 6 1 9 0 2 1	1 359 1 18 0 3 1 292				
Cases in which Attorney Appoint Cases with Reta			5	11		122				

Constitutional County Courts Probate and Guardianship Case Activity Report

	Dece	dents' Est	ates	Guardia	anships		
Cases on Docket:	Independent Administration	Dependent Administration	All Other Estate Proceedings	Minor	Adult	All Other Cases	Total Cases
New Cases, Applications or Contests Filed	9,280	491	4,981	145	876	1,176	16,949
Other Cases Added:							
Ancillary Cases	15	3	26	0	6	1	51
All Other Matters	366	179	122	24	436	61	1,188
Inventories Filed	5,424	257		35	297		6,013
Guardianship of Person Reports Filed				177	3,032		3,209
Annual or Final Accounts Filed		377		211	1,200		1,788

Additional Activity:	Total
Guardianships	
Dismissed or Denied	26
Granted	695
Closed	675
Active	9,776
Chapter 1102 Investigations	396
Chapter 48 Removals	16
Hearings Held	14,330
Cases in Which Plaintiff/Petitioner Represented Self	839

			Modification				
Cases on Docket:	Temporary Mental Health Services	Extended Mental Health Services	Inpatient to Outpatient	Outpatient to Inpatient			
Intake							
New Applications Filed	7,130	200	4	2			
Orders for Protective Custody Signed	6,038						
Hearings							
Probable Cause Hearings Held	4,436						
Release/Dismissal Prior to Final Hearing	2,886	7	0	0			
Final Commitment Hearings Held	2,404	71	0	0			
Other Information							
Disposition at Final Hearing							
Denied (Release)	1,236	0	0	0			
Granted (Commit)							
Inpatient	1,442	92	0				
Outpatient	92	3		0			

Order to Authorize	Total
Psychoactive Medications	
New Applications Filed	1,274
Dismissal Prior to Hearing	46
Hearings Held	1,038
Disposition at Hearing	
Denied	28
Granted	1,144

District and Statutory County Courts

			Injury or	Damage		
Cases on Docket:	Motor Vehicle	Medical Malpractice	Other Professional Malpractice	Product Liability - Asbestos/ Silica	Other Product Liability	Other Injury or Damage
Cases Pending beginning of year						
Active Cases	54,613	1,611	471	4,956	1,022	19,433
Inactive Cases	1,866	50	40	412	79	1,064
Docket Adjustments	-137	5	-1	-293	-12	-323
Cases Added:						
New Cases Filed	41,791	1,094	233	164	331	10,570
Cases Appealed from Lower Courts	23	1	0	0	0	48
Other Cases Reaching Docket:						
Cases Reactivated	3,780	117	42	135	116	1,063
All Other Cases Added	1,096	38	16	57	18	447
Total Active Cases on Docket	719,404	21,600	5,871	44,932	11,583	243,084
Dispositions:						
Change of Venue Transfers	264	23	7	11	13	201
Default Judgments	2,249	8	5	1	13	390
Agreed Judgments	3,857	114	36	25	84	1,353
Summary Judgments	359	22	16	0	14	345
Final Judgments:						
After Non-Jury Trial	1,806	48	23	2	19	696
By Jury Verdict	644	25	1	0	13	151
By Directed Verdict	24	0	0	0	1	15
Dismissed for Want of Prosecution	5,196	88	39	29	86	1,444
Non-Suited or Dismissed by Plaintiff	20,668	545	126	898	247	4,920
All Other Dispositions	3,543	73	29	1,582	56	1,209
Total Cases Disposed	38,610	946	282	2,548	546	10,724
Cases Placed on Inactive Status	4,491	128	35	12	93	1,179
Cases Pending end of year						
Active Cases	58,236	1,801	446	2,467	842	19,387
Inactive Cases	2,400	52	31	281	49	1,110

	Real Pr	operty	Cont	tract				
Cases on Docket:	Eminent Domain	Other Real Property	Consumer/ Commercial/ Debt	Other Contract	Civil Cases Relating to Criminal Matters	All Other Civil Cases	Тах	Total Cases
Cases Pending beginning of year								
Active Cases	4,585	7,553	140,869	22,173	70,270	57,366	112,513	497,435
Inactive Cases	24	152	8,888	2,627	639	1,770	1,496	19,107
Docket Adjustments	-327	250	-63,673	-59	51,259	-1,407	-1,781	-16,499
Cases Added:								
New Cases Filed	1,247	10,225	65,263	19,010	77,510	42,010	53,944	323,392
Cases Appealed from Lower Courts	1	146	230	3,336	22	3,301	0	7,108
Other Cases Reaching Docket:								
Cases Reactivated	34	328	2,540	838	1,317	1,543	6,650	18,503
All Other Cases Added	17	178	3,155	536	968	2,093	522	9,141
Total Active Cases on Docket	55,178	136,094	1,333,948	294,737	1,319,800	747,751	1,364,997	6,298,979
Dispositions:								
Change of Venue Transfers	6	72	367	148	43	344	30	1,529
Default Judgments	8	608	15,210	3,937	8,455	3,162	11,515	45,561
Agreed Judgments	307	2,463	6,274	2,449	12,574	5,791	3,844	39,171
Summary Judgments	3	180	2,084	535	429	1,323	278	5,588
Final Judgments:								
After Non-Jury Trial	218	654	2,939	2,851	12,714	5,166	12,228	39,364
By Jury Verdict	10	24	146	54	27	121	24	1,240
By Directed Verdict	1	2	18	8	6	57	26	158
Dismissed for Want of Prosecution	34	847	7,849	3,307	2,838	4,859	3,412	30,028
Non-Suited or Dismissed by Plaintiff	363	1,773	23,492	7,008	9,524	11,624	25,972	107,160
All Other Dispositions	208	802	6,640	1,983	25,604	12,670	1,423	55,822
Total Cases Disposed	1,158	7,425	65,019	22,280	72,214	45,117	58,752	325,621
Cases Placed on Inactive Status	60	487	3,906	929	1,455	1,348	5,784	19,907
Cases Pending end of year								
Active Cases	4,337	10,760	80,998	22,592	127,930	58,156	106,544	494,496
Inactive Cases	25	308	8,672	2,738	461	1,853	1,228	19,208

Age of Cases Disposed:	3 Months	Over 3 to 6	Over 6 to	12 to 18	Over 18	Total
	or Less	Months	12 Months	Months	Months	Cases
Number of Cases	92,140	51,705	67,784	38,573	75,419	325,621

Additional Court Activity:	Total Cases
Cases in Which Jury Selected	1,719
Cases in Which Mistrial Declared	59
Injunction or Show Cause Order Issued	5,153
Cases in Which Plaintiff/Petitioner Represented Self	12,118

District and Statutory County Courts

	Divo	orce						
Cases on Docket:	Children	No Children	Parent-Child - No Divorce	Child Protective Services	Termination of Parental Rights	Adoption	Protective Orders - No Divorce	All Other Family Law Cases
Cases Pending beginning of year							0	
Active Cases	58,163	58,267	33,641	18,730	1,963	6,012	5,722	25,375
Inactive Cases	539	315	203	123	27	28	31	200
Docket Adjustments	-366	-649	-261	-371	-31	-111	-324	-430
Cases Added:								
New Cases Filed	57,479	66,310	25,215	13,271	1,909	8,706	9,507	16,931
Other Cases Reaching Docket:								
Cases Reactivated	2,104	1,173	320	408	20	154	101	494
All Other Cases Added	2,355	1,107	1,665	415	87	103	280	2,070
Total Active Cases on Docket	120,101	126,857	60,841	32,824	3,979	14,975	15,610	44,870
Dispositions:								
Change of Venue Transfers	190	75	181	158	10	54	14	224
Default Judgments	3,590	5,711	1,869	219	71	81	613	273
Agreed Judgments	21,748	24,260	6,064	698	142	953	857	2,673
Summary Judgments	10	15	99	6	1	4	0	31
Final Judgments:								
After Non-Jury Trial	19,317	24,040	6,089	4,484	1,183	5,218	2,153	8,042
By Jury Verdict	47	49	15	31	3	1	10	13
By Directed Verdict	31	34	1	3	2	1	2	1
Dismissed for Want of Prosecution	9,324	8,117	3,969	410	191	465	1,453	2,272
Non-Suited or Dismissed by Plaintiff	3,841	2,884	4,790	3,573	101	166	1,858	1,062
All Other Dispositions	2,917	2,654	1,387	1,707	188	1,441	2,263	4,598
Total Cases Disposed	61,015	67,839	24,464	11,289	1,892	8,384	9,223	19,189
Cases Placed on Inactive Status	1,780	1,150	327	453	18	134	103	214
Cases Pending end of year								
Active Cases	56,562	57,138	35,773	20,706	2,038	6,326	5,953	24,756
Inactive Cases	529	312	200	130	23	24	39	194

District and Statutory County Court Family Cases

		Title IV-D		I	Post-Judgm	ent Actions	5	
Cases on Docket:	Paternity	Support Order	UIFSA	Modification - Custody	Modification - Other	Enforcement	Title IV-D	Total Cases
Cases Pending beginning of year								
Active Cases	21,868	22,841	2,891	17,893	27,393	16,197	47,056	364,012
Inactive Cases	154	133	30	108	315	298	2,652	5,156
Docket Adjustments	-1,763	-1,128	-120	-329	-928	-688	-937	-8,436
Cases Added:								
New Cases Filed	37,105	38,706	3,764	9,501	16,916	8,956	61,039	375,315
Other Cases Reaching Docket:								
Cases Reactivated	372	68	10	152	791	241	1,984	8,392
All Other Cases Added	709	1,454	87	2,509	2,461	1,736	8,239	25,277
Total Active Cases on Docket	60,054	63,069	6,752	30,055	47,561	27,130	118,318	772,996
Dispositions:								
Change of Venue Transfers	67	77	18	525	812	234	1,472	4,111
Default Judgments	3,242	2,293	265	616	911	203	1,898	21,855
Agreed Judgments	7,906	11,169	674	3,227	6,170	2,666	24,811	114,018
Summary Judgments	6	9	3	1	6	9	6	206
Final Judgments:								
After Non-Jury Trial	7,048	7,492	936	2,933	3,038	2,094	14,807	108,874
By Jury Verdict	32	11	2	11	16	17	45	303
By Directed Verdict	0	4	0	1	8	9	5	102
Dismissed for Want of Prosecution	2,823	2,815	318	1,634	2,547	1,571	2,878	40,787
Non-Suited or Dismissed by Plaintiff	7,520	7,188	743	680	1,357	1,492	6,265	43,520
All Other Dispositions	3,258	5,529	553	944	3,140	1,111	7,346	39,036
Total Cases Disposed	31,902	36,587	3,512	10,572	18,005	9,406	59,533	372,812
Cases Placed on Inactive Status	112	91	25	185	771	274	2,239	7,876
Cases Pending end of year								
Active Cases	26,033	25,310	3,102	18,944	27,827	16,769	55,980	383,217
Inactive Cases	125	96	35	138	297	303	2,516	4,961

Age of Cases Disposed:	3 Months or Less	Over 3 to 6 Months	Over 6 to 12 Months	12 to 18 Months	Over 18 Months	Total Cases
Number of Cases	139,787	80,888	81,652	29,567	40,918	372,812
Additional Court Activity	:			Total Cases		
	Cas	es in Which J	ury Selected	199		
	Cases ir	n Which Mist	rial Declared	6		
Inj	junction or	Show Cause	Order Issued	37,077		
	Protective Orders Signed					
		Cases Se	et for Review	17,857		
Cases in Which	Plaintiff/Pe	titioner Repr	resented Self	79,191		

TEXAS JUDICIARY • FY 2016 ANNUAL STATISTICAL REPORT

District and Statutory County Courts

Cases on Docket:	Capital Murder	Murder	Other Homicides	Aggravated Assault or Attempted Murder	Sexual Assault of Adult	Indecency with or Sexual Assault of Child	Family Violence Assault	Aggravated Robbery or Robbery
Cases Pending beginning of year	700	4 650	1.010	10 504	1.004		4 600	6.267
Active Cases Inactive Cases	766 107	1,650 770	1,018 448	16,591 5,100	1,964 783	7,696	4,609	6,267 1,837
Docket Adjustments	4	-50	-564	-315	-78	4,174 -101	1,307 520	-161
Cases Added:								
Filed by Indictment or Information	426	777	874	21,534	1,509	5,173	7,687	7,353
Other Cases Reaching Docket:			0, 1		2,000	0,270	,,	,,
Motions to Revoke Filed	3	20	287	6,258	275	985	2,096	2,400
Cases Reactivated	54	162	427	5,178	324	1,468	2,611	2,042
All Other Cases Added	30	32	15	595	72	164	142	322
Total Active Cases on Docket	1,279	2,641	2,621	50,156	4,144	15,486	17,145	18,384
Dispositions:								
Convictions:								
Guilty Plea or Nolo Contendere	162	294	373	7,340	485	1,743	3,478	3,759
By the Court	18	9	17	313	23	129	144	89
By the Jury	75	147	31	299	72	294	72	154
Total Convictions	255	450	421	7,952	580	2,166	3,694	4,002
Placed on Deferred Adjudication	4	12	157	6,770	303	934	1,853	1,626
Acquittals:								
By the Court	1	4	2	74	7	20	6	4
By the Jury	5	26	10	112	37	97	38	21
Total Acquittals	6	30	12	186	44	117	44	25
Dismissals	111	175	211	5,153	515	1,610	1,601	1,348
Motions to Revoke:								
Granted/Revoked	0	10	121	2,571	98	426	1,010	1,010
Denied/Continued	3	16	163	3,091	140	400	796	1,165
All Other Dispositions	16	31	17	995	57	142	158	308
Total Cases Disposed	395	724	1,102	26,718	1,737	5,795	9,156	9,484
Cases Placed on Inactive Status	81	164	517	6,127	382	1,688	2,805	2,220
Cases Pending end of year								
Active Cases	785	1,680	671	17,022	1,922	7,763	5,331	6,495
Inactive Cases	124	760	299	5,734	838	4,398	1,802	1,967
Cases in Which								
Death Penalty Sought	17							
Death Penalty Not Sought	146							
Sentencing Information:								
Prison	218	410	235	3,618	473	1,867	1,468	3,078
State Jail	11	17	21	418	13	86	91	293
Local Jail	3	1	25	2,828	45	39	1,577	405
Probation/Community Supervision	6	5	142	1,496	45	210	743	313
Shock Probation	0	1	3	12	0	1	4	30
Fine Only	1	0	0	19	0	0	6	3
Other	8	8	6	123	21	35	40	28

Age of Cases Disposed:	90 Days	91 to 180	181 to 365	Over 365	Total
Age of Cases Disposed.	or Less	Days	Days	Days	Cases
Number of Cases	111,960	54,020	49,580	53,879	269,439

Information on Trafficking of Persons:	Total Filed
Cases for Trafficking of Persons	78
Cases for Prostitution	3,575
Cases for Compelling Prostitution	93

District and Statutory County Court Felony Cases

Cases on Docket:	Burglary	Theft	Auto Theft	Drug Sale or Manufacture	Drug Possession	Felony DWI	Other Felony	Total Cases
	7			e or ture	ion	×	× 7	v i —
Cases Pending beginning of year								
Active Cases	11,540	18,919	3,917	12,866	33,632	10,674	40,741	172,850
Inactive Cases	4,200	9,993	1,459	3,381	12,692	3,762	15,988	66,001
Docket Adjustments	-379	-227	-539	-158	-183	16	-926	-3,141
Cases Added:								
Filed by Indictment or Information	12,629	22,604	5,190	12,479	52,496	10,035	46,266	207,032
Other Cases Reaching Docket:								
Motions to Revoke Filed	6,304	6,649	1,252	3,688	16,267	3,689	11,435	61,608
Cases Reactivated	5,360	8,739	1,666	3,783	15,465	3,037	14,729	65,045
All Other Cases Added Total Active Cases on Docket	433 36,266	<u>563</u> 57,474	88 12,113	445 33,261	<u>1,283</u> 119,143	<u>601</u> 28,036	<u>1,346</u> 114,517	6,131 512,666
	50,200	57,474	12,115	55,201	119,145	26,050	114,517	512,000
Dispositions:								
Convictions:								
Guilty Plea or Nolo Contendere	6,699 361	13,975 397	2,658	6,227 168	24,091 843	8,538	21,055 805	100,877
By the Court By the Jury	86	397 82	77 12	168	843 147	404 66	348	3,797 1,971
Total Convictions	7,146	14,454	2,747	6,481	25,081	9,008	22,208	106,645
	,							
Placed on Deferred Adjudication	3,417	5,590	967	3,527	16,065	218	10,727	52,170
Acquittals:								
By the Court	11	8	2	5	63	4	66	277
By the Jury	22	22	1	18	38	7	71	525
Total Acquittals	33	30	3	23	101	11	137	802
Dismissals	2,333	4,449	1,181	2,542	9,689	923	12,125	43,966
Motions to Revoke:								
Granted/Revoked	3,095	3,557	694	1,450	7,669	1,602	5,526	28,839
Denied/Continued	2,638	2,495	380	1,953	6,146	1,742	4,651	25,779
All Other Dispositions	572	780	128	478	1,571	593	1,706	7,552
Total Cases Disposed	19,234	31,355	6,100	16,454	66,322	14,097	57,080	265,753
Cases Placed on Inactive Status	5,776	9,451	1,936	4,353	17,850	3,500	16,732	73,582
Cases Pending end of year								
Active Cases	10,924	16,810	3,479	12,382	35,069	10,381	40,182	170,896
Inactive Cases	4,463	10,250	1,585	3,792	14,321	4,094	17,162	71,589
Cases in Which								
Death Penalty Sought								17
Death Penalty Not Sought								146
Sentencing Information:								
Prison	3,288	1,992	397	4,079	5,514	3,230	10,025	39,892
State Jail	1,827	6,786	1,507	1,065	7,860	515	4,380	24,890
Local Jail	1,019	4,021	661	626	8,120	563	4,366	24,299
Probation/Community Supervision	1,241	2,015	316	993	5,162	4,385	4,038	21,110
Shock Probation	46	17	2	24	42	20	39	241
Fine Only	9	34	2	1	81	5	87	248
Other	99	188	8	148	446	329	355	1,842

Additional Court Activity:	Felony
Cases in Which Jury Selected	2,458
Cases in Which Mistrial Declared	129
Motions to Suppress Granted or Denied	2,003
Competency Hearings Held	2,948
Cases Set for Review	21,003
Cases in Which Attorney Appointed as Counsel	147,438
Cases with Retained Counsel	69,021

County-Level Courts

Cases on Docket:	DWI - First Offense	DWI - Second Offense	Theft	Theft by Check	Drug Possession - Marijuana	Drug Offenses - Other
Cases Pending beginning of year	67.057	10.005		25 027	27.645	46.057
Active Cases Inactive Cases	67,357 31,012	10,005 3,872	44,264 39,598	35,827 30,306	37,645 14,061	16,357 4,437
Docket Adjustments	-5,808	-360	-2,898	1,722	-531	-1,147
Cases Added:						
New Cases Filed	58,806	12,629	38,474	10,781	65,598	21,804
Appealed from Lower Courts Other Cases Reaching Docket:	41	19	59	5	33	159
Motions to Revoke Filed	8,527	2,005	6,288	1,019	5,999	2,059
Cases Reactivated	10,427	2,710	16,841	8,875	12,465	3,624
All Other Cases Added	172	124	211	41	200	128
Total Active Cases on Docket	145,330	27,492	106,137	56,548	121,940	44,131
Dispositions:						
Convictions: Guilty Plea or Nolo Contendere	42,280	10,648	20,062	3,789	26,549	8,628
By the Court	42,280	10,648	142	5,789 80	20,549	8,028 94
By the Jury	687	120	41	8	29	11
Total Convictions	43,357	10,852	20,245	3,877	26,851	8,733
Deferred Adjudication	2,679	323	10,484	1,387	12,650	2,772
Acquittals						
By the Court	129	15	25	11	12	3
By the Jury	279	57	43	<u>9</u> 20	25	11
Total Acquittals	408	72	68	-	37	14
Dismissals	14,902	1,567	16,545	12,850	21,078	7,936
Motions to Revoke						
Granted/Revoked Denied/Continued	4,195	1,053 793	3,946	789 414	3,801	1,293 386
,	3,288		1,850		1,539	
All Other Dispositions Total Cases Disposed	1,504 70,333	239 14,899	<u>1,353</u> 54,491	261 19,598	<u>2,365</u> 68,321	1,001 22,135
Placed on Inactive Status	10,831	2,961	17,016	7,063	13,959	3,985
Cases Bonding and of year		·				
Cases Pending end of year Active Cases	63,688	9,299	32,754	30,293	39,564	17,045
Inactive Cases	29,027	3,959	39,339	28,469	15,158	4,690
Sentencing Information:						
Local Jail	20,244	5,052	15,771	2,568	20,494	6,100
Probation/Comm. Supervision	22,988 843	5,399 136	4,372 923	1,591 557	5,310	1,542
Fine Only Other	678	136	923 550	430	2,769 886	357 282

County-Level Courts

Cases on Docket:	Family Violence Assault	Assault - Other	Traffic	DWLS/DWLI	Other Misdemeanor Cases	Total Cases
Cases Pending beginning of year Active Cases Inactive Cases Docket Adjustments	24,505 11,009 4	16,601 8,473 -1,401	19,493 9,333 -641	15,305 8,619 212	82,874 42,375 -652	370,233 203,095 -11,500
Cases Added: New Cases Filed Appealed from Lower Courts Other Cases Reaching Docket: <i>Motions to Revoke Filed</i> <i>Cases Reactivated</i>	33,308 26 2,994 9,129	12,576 65 1,394 3,428	8,976 20,884 822 2,151	26,380 198 1,245 7,023	123,379 4,688 8,324 26,329	412,711 26,177 40,676 103,002
All Other Cases Added Total Active Cases on Docket	319 70,281	<u>188</u> 34,252	<u> </u>	46 50,197	<u>469</u> 246,063	2,011 954,810
Dispositions: Convictions:	70,201	5 1)252	52,155	50,157	210,000	55 1,610
Guilty Plea or Nolo Contendere By the Court By the Jury	11,298 139 154	5,261 64 53	6,854 93 20	12,894 72 14	63,789 599 218	212,052 2,030 1,355
Total Convictions	11,591	5,378	6,967	12,980	64,606	215,437
Deferred Adjudication	5,650	2,243	10,981	2,514	17,503	69,186
Acquittals By the Court By the Jury Total Acquittals	61 255 316	25 95 120	13 18 31	10 14 24	60 230 290	364 1,036 1,400
Dismissals	16,016	5,812	12,197	9,865	45,104	163,872
Motions to Revoke Granted/Revoked Denied/Continued	1,838 822	861 443	432 331	788 321	5,093 2,602	24,089 12,789
All Other Dispositions	1,114	481	1,474	1,433	4,659	15,884
Total Cases Disposed Placed on Inactive Status	37,347 9,388	15,338 3,388	32,413 2,255	27,925 7,219	139,857 28,155	502,657 106,220
Cases Pending end of year Active Cases Inactive Cases	23,457 11,281	14,631 8,416	17,067 9,408	15,972 7,990	77,807 43,484	341,577 201,221
Sentencing Information: Local Jail Probation/Comm. Supervision Fine Only Other	8,731 3,067 630 352	4,195 1,228 295 234	2,115 4,707 3,643 433	9,606 1,506 1,741 498	52,680 8,640 2,184 1,700	147,556 60,350 14,078 6,229

Age of Cases Disposed:	30 Days	31 to 60	61 to 90	Over 90	Total
	or Less	Days	Days	Days	Cases
Number of Cases	117,657	52,714	48,041	284,245	502,657

Additional Court Activity:	Misdemeanor
Cases in Which Jury Selected	1,775
Cases in Which Mistrial Declared	99
Motions to Suppress Granted or Denied	1,778
Competency Hearings Held	2,061
Cases Set for Review	23,523
Cases in Which Attorney Appointed as Counsel	185,610
Cases with Retained Counsel	162,653

	Dece	dents' Est	ates	Guardia	anships		
Cases on Docket:	Independent Administration	Dependent Administration	All Other Estate Proceedings	Minor	Adult	All Other Cases	Total Cases
New Cases, Applications or Contests Filed	33,804	2,250	17,490	579	4,289	5,838	64,250
Other Cases Added:							
Ancillary Cases	419	132	86	6	77	41	761
All Other Matters	4,045	2,379	1,672	626	14,649	10,439	33,810
Inventories Filed	22,815	1,338		172	1,352		25,677
Guardianship of Person Reports Filed				831	26,026		26,857
Annual or Final Accounts Filed		2,085		1,303	6,299		9,687

Additional Activity:	Total
Guardianships	
Dismissed or Denied	237
Granted	4,055
Closed	2,253
Active	54,647
Chapter 1102 Investigations	4,566
Chapter 48 Removals	103
Hearings Held	72,716
Cases in Which Plaintiff/Petitioner Represented Self	2,414

	_	_	Modifi	cation	
Cases on Docket:	Temporary Mental Health Services	Extended Mental Health Services	Inpatient to Outpatient	Outpatient to Inpatient	Total Cases
Intake					
New Applications Filed	47,176	443	90	87	47,796
Orders for Protective Custody Signed	42,737				42,737
Hearings					
Probable Cause Hearings Held	31,725				31,725
Release/Dismissal Prior to Final Hearing	31,017	14	4	7	31,042
Final Commitment Hearings Held	12,143	279	3	3	12,428
Other Information Disposition at Final Hearing					
Denied (Release)	6,634	13	1	0	6,648
Granted (Commit)					
Inpatient	7,809	270	3		8,082
Outpatient	349	36		11	396

Order to Authorize	Total
Psychoactive Medications	
New Applications Filed	4,983
Dismissal Prior to Hearing	619
Hearings Held	3,636
Disposition at Hearing	
Denied	110
Granted	3,749

Justice and Municipal Courts

Criminal Case Activity Report

	Nor	РЧ	ç ,	Nor Per	Nor	Nor	
Cases on Docket	Traffic - Non-Parking	Traffic - Parking	Traffic - Ordinance	Non-Traffic - Penal Code	Non-Traffic - Other State Law	Non-Traffic - Ordinance	Total
Cases Pending beginning of year							
Active Cases	6,684,077	384,420			1,161,657		10,009,576
Inactive Cases	6,056,054	160,742	31,209	1,198,855	838,648		
Docket Adjustments	47,587	-6,561	204	9,075	-44,227	5,518	11,596
Cases Added							
New Cases Filed	5,434,795	158,008	57,718	469,879	399,676	297,260	6,817,336
Cases Reactivated	1,685,021	21,742	10,769	320,725	210,710	134,685	2,383,652
All Other Cases Added	20,702		52	8,005	2,496	,	
Total Cases On Docket	13,872,182	584,107	117,410	1,961,123	1,730,312	1,018,365	19,283,499
Dispositions							
Dispositions Prior to Court Appearance or Trial							
Uncontested Dispositions	1,884,952	63,893	23,088	164,931	178,896	84,606	2,400,366
Dismissed by Prosecution	445,824	40,181	4,491	80,401	120,883	57,167	
Total Dispositions Prior to Court Appearance or Trial	2,330,776	104,074	27,579	245,332	299,779	141,773	3,149,313
Dispositions at Court Appearance or Trial Convictions							
Guilty Plea or Nolo Contendere	661,992	5,885	5,729	79,119	45,144	47,709	845,578
By the Court	126,413	1,593	3,072	9,711	10,320	8,900	160,009
By the Jury Acquittals	6,282	35	19	641	189		,
By the Jury	30,066	248	1,541	811	799		
By the Court	374	7	3	118	31		
Dismissed by Prosecution	415,872	7,917	1,816	67,997	29,064		
Total Dispositions at Court Appearance or Trial	1,240,999	15,685	12,180	158,397	85,547	111,426	1,624,234
Compliance Dismissals							
After Driver Safety Course	545,017						545,017
After Deferred Disposition	684,224		9,621	33,202	35,556		
After Teen Court	3,939	12		1,146	532		· ·
After Tobacco Awareness Course					588		588
After Treatment for Chemical Dependency After Proof of Financial Responsibility	141,803			1,457	1,537		2,994 141,803
All Other Transportation Code Dismissals	294,814		3,488	8,690	44,983		
Total Compliance Dismissals	1,669,797			44,495	83,196		1
	151.074			25 200			
All Other Dispositions	154,874	5,114	1,185	25,300	28,354		
Total Cases Disposed	5,396,446	134,051	54,065	473,524	496,876	295,099	6,850,061
Cases Placed on Inactive Status	1,839,795	20,668	13,865	260,713	203,644	122,162	2,460,847
Cases Pending end of year							
Active Cases	6,548,171	424,707					
Inactive Cases	6,105,746	155,777	32,197	1,133,504	816,607	358,348	8,602,179
Show Cause Hearings Held	397,584	3,984	3,695	26,640	35,155	15,946	483,004
Cases Appealed							
After Trial	15,161			546	5,473		
Without Trial	26,916	289	248	685	3,225	1,670	33,033

Juvenile/Minor Activity

Beginning of Year through End of Year	Total Cases
Transportation Code Cases Filed	60,105
Non-Driving Alcoholic Beverage Code Cases Filed	22,695
Driving Under the Influence of Alcohol Cases Filed	1,888
Drug Paraphernalia Cases Filed	5,377
Tobacco Cases Filed	2,830
Failure to Attend School Cases Filed	6,146
Education Code (Except Failure to Attend) Cases Filed	740
Violation of Local Daytime Curfew Ordinance Cases Filed	4,092
All Other Non-Traffic Fine-Only Cases Filed	21,447
Transfer to Juvenile Court	
Mandatory	228
Discretionary	492
Accused of Contempt and Referred to Juvenile Court (Delinquent Conduct)	227
Held in Contempt by Criminal Court (Fined and/or Denied Driving Privileges)	3,677
Juvenile Statement Magistrate Warnings	
Warnings Administered	1,818
Statements Certified	675
Detention Hearings Held	3,078
Orders for Non-Secure Custody Issued	2,261
Parent Contributing to Nonattendance Cases Filed	14,717

Justice and Municipal Courts

Beginning of Year through End of Year	Number Given	Requests for Counsel
Magistrate Warnings		
Class C Misdemeanors	344,294	
Class A and B Misdemeanors	281,365	75,586
Felonies	180,297	61,589

Beginning of Year through End of Year	Total Cases
Arrest Warrants Issued:	
Class C Misdemeanors	2,042,167
Class A and B Misdemeanors	67,762
Felonies	59,836
Capiases Pro Fine Issued	731,417
Search Warrants Issued	17,408
Warrants for Fire, Health and Code Inspections Filed	3,095
Examining Trials Conducted	2,499
Emergency Mental Health Hearings Held	11,750
Magistrate's Orders	
Emergency Protection Issued	17,296
Ignition Interlock Device Issued	8,912
All Others Issued Requiring Conditions for Release on Bond	36,069
Driver's License Denial, Revocation or Suspension Hearings Held	12,499
Disposition of Stolen Property Hearings Held	3,446
Peace Bond Hearings Held	680
Cases in Which Fine and Court Costs Satisfied by Community Service	
Partial Satisfaction	9,905
Full Satisfaction	56,875
Cases in Which Fine and Court Costs Satisfied by Jail Credit	641,670
Cases in Which Fine and Court Costs Waived for Indigency	33,742
Amount of Fines and Court Costs Waived for Indigency	\$8,496,039
Fines, Court Costs and Other Amounts	
Kept by City or County	\$645,202,226
Remitted to State	\$318,923,722
Total Collected	\$982,293,819

Justice Courts

Cases on Docket	Traffic - Non-Parking	Traffic - Parking	Traffic - Ordinance	Non-Traffic Penal Code	Non-Traffic Other State Law	Non-Traffic Ordinance	Total
	c - rking	ng	nce	ìffic - ìode	ıffic - er .aw	nffic - nce	=
Cases Pending beginning of year							
Active Cases	2,319,459			352,169	660,252		
Inactive Cases	1,239,874		542	210,646	337,402		
Docket Adjustments	10,420	-5,033	-205	-3,880	-52,012	4,384	-46,326
Cases Added							
New Cases Filed	1,638,572		4,335	97,982	148,573		
Cases Reactivated	271,991		164		57,689		
All Other Cases Added	933			360	280		1,579
Total Cases On Docket	4,241,375	74,165	14,073	487,918	814,782	25,852	5,658,165
Dispositions							
Dispositions Prior to Court Appearance or Trial							
Uncontested Dispositions	604,029				79,891		
Dismissed by Prosecution	99,045		365	14,891	76,088		
Total Dispositions Prior to Court Appearance or Trial	703,074	9,461	3,077	58,793	155,979	4,385	934,769
Dispositions at Court Appearance or Trial Convictions							
Guilty Plea or Nolo Contendere	163,524	1,778	71	6,640	9,395	728	182,136
By the Court	23,445		43	2,309	9,595 3,806		-
By the Jury	351		45	2,309	3,800		432
Acquittals	551	Ū		55	51	5	452
By the Court	859	27	1	213	256	332	1,688
By the Jury	78			25	18		125
Dismissed by Prosecution	169,637	3,717	21	8,060	15,402	1,590	198,427
Total Dispositions at Court Appearance or Trial	357,894	5,787	136	17,282	28,908	2,734	412,741
Compliance Dismissals							
After Driver Safety Course	142,832						142,832
After Deferred Disposition	123,530	1,201	184	6,383	13,580	434	145,312
After Teen Court	296	2		28	91	4	421
After Tobacco Awareness Course					114		114
After Treatment for Chemical Dependency				22	102		124
After Proof of Financial Responsibility	35,341						35,341
All Other Transportation Code Dismissals	70,104		32		37,496		
Total Compliance Dismissals	372,103	3,466	216	12,654	51,383	801	440,623
All Other Dispositions	36,723	1,594	88	7,965	12,792		
Total Cases Disposed	1,469,794	20,308	3,517	96,694	249,062	8,686	1,848,061
Cases Placed on Inactive Status	396,879	1,928	151	40,672	47,122	1,562	488,314
Cases Pending end of year							
Active Cases	2,357,584	48,976	4,978	342,523	518,878	15,356	3,288,295
Inactive Cases	1,318,621	9,695	432	205,646	309,024	4,542	1,847,960
Show Cause Hearings Held	107,507	516	120	5,883	13,073	520	127,619
Cases Appealed							
After Trial	719	2		23	97	1	842
Without Trial	16,071	23	224	285	847	9	17,459

Justice Courts

	Debt Claim	Landlord/Tenant	Small Claims	Total
Cases Pending beginning of year				
Active Cases	89,146	95,054	217,023	401,223
Inactive Cases	3,225	3,687	4,039	10,951
Docket Adjustments	3,105	-3,612	-8,431	-8,938
Cases Added				
New Cases Filed	113,507	229,621	69,039	412,167
Cases Reactivated	474	174	630	1,278
All Other Cases Added	416	599	1,412	2,427
Total Cases On Docket	206,648	321,836	279,673	808,157
Dispositions				
Default Judgments	34,286	69,414	10,253	113,953
Agreed Judgments	10,986	1,747	2,574	15,307
Trial/Hearing by Judge/Hearing Officer	11,358	68,199	23,830	103,387
Trial by Jury	58	237	424	719
Cases Dismissed for Want of Prosecution	5,565	19,392	15,020	39,977
Cases Non-Suited or Dismissed by Plaintiff	41,192	55,265	17,202	
All Other Dispositions	4,807	14,246	11,657	30,710
Total Cases Disposed	108,252	228,500	80,960	417,712
Cases Placed on Inactive Status	1,151	1,971	1,832	4,954
Cases Pending end of year				
Active Cases	96,722	90,086	194,779	381,587
Inactive Cases	3,262	4,590	4,268	12,120
Cases Appealed				
After Trial	266	4,378	1,085	5,729
Without Trial	164	399	250	813

Juvenile/Minor Activity

Beginning of Year through End of Year	Total Cases
Transportation Code Cases Filed	17,798
Non-Driving Alcoholic Beverage Code Cases Filed	6,900
Driving Under the Influence of Alcohol Cases Filed	829
Drug Paraphernalia Cases Filed	1,594
Tobacco Cases Filed	674
Failure to Attend School Cases Filed	5,605
Education Code (Except Failure to Attend) Cases Filed	450
Violation of Local Daytime Curfew Ordinance Cases Filed	187
All Other Non-Traffic Fine-Only Cases Filed	4,603
Mandatory Transfer to Juvenile Court	89
Discretionary Transfer to Juvenile Court	55
Accused of Contempt and Referred to Juvenile Court (Delinquent Conduct)	56
Held in Contempt by Criminal Court (Fined and/or Denied Driving Privileges)	334
Juvenile Statement Magistrate Warnings Administered	1,069
Juvenile Statements Certified by Judge	399
Detention Hearings Held	3,042
Orders for Non-Secure Custody Issued	2,109
Parent Contributing to Nonattendance Cases Filed	13,015

Beginning of Year through End of Year	Number Given	Requests for Counsel
Magistrate Warnings		
Class C Misdemeanors	58,391	
Class A and B Misdemeanors	144,075	41,308
Felonies	107,241	39,693

Beginning of Year through End of Year	Total Cases
Arrest Warrants Issued:	
Class C Misdemeanors	471,327
Class A and B Misdemeanors	24,647
Felonies	28,283
Capiases Pro Fine Issued	61,752
Search Warrants Issued	1,607
Warrants for Fire, Health and Code Inspections Filed	48
Examining Trials Conducted	1,224
Emergency Mental Health Hearings Held	10,424
Magistrate's Orders	
Emergency Protection Issued	7,763
Ignition Interlock Device Issued	5,532
All Others Issued Requiring Conditions for Release on Bond	30,602
Driver's License Denial, Revocation or Suspension Hearings Held	11,819
Handgun License Denial, Revocation or Suspension Hearings Held	224
Disposition of Stolen Property Hearings Held	2,031
Peace Bond Hearings Held	622
Inquests Conducted	21,373
Cases in Which Fine and Court Costs Satisfied by Community Service	
Partial Satisfaction	2,585
Full Satisfaction	9,968
Cases in Which Fine and Court Costs Satisfied by Jail Credit	121,867
Cases in Which Fine and Court Costs Waived for Indigency	5,373
Amount of Fines and Court Costs Waived for Indigency	\$1,208,710
Fines, Court Costs and Other Amounts	
Kept by City	\$187,272,135
Remitted to State	\$98,009,342
Total Collected	\$302,873,028

Municipal Courts

Cases on Docket	Traffic - Non-Parking	Traffic - Parking	Traffic - Ordinance	Non-Traffic - Penal Code	Non-Traffic - Other State Law	Non-Traffic - Ordinance	Total
Cases Pending beginning of year							
Active Cases	4,364,618	329,049	38,888	801,270		566,314	
Inactive Cases	4,816,180	150,863	30,667	988,209	501,246	382,580	
Docket Adjustments	37,167	-1,528	409	12,955	7,785	1,134	57,922
Cases Added							
New Cases Filed	3,796,223	136,095	53,383	371,897	251,103	287,902	
Cases Reactivated	1,413,030	19,831	10,605	279,438	153,021	133,580	
All Other Cases Added	19,769	26,495	52	7,645	2,216	3,583	59,760
Total Cases On Docket	9,630,807	509,942	103,337	1,473,205	915,530	992,513	13,625,334
Dispositions							
Dispositions Prior to Court Appearance or Trial							
Uncontested Dispositions	1,280,923	55,687	20,376	121,029		81,538	
Dismissed by Prosecution	346,779	38,926	4,126	65,510		55,850	
Total Dispositions Prior to Court Appearance or Trial	1,627,702	94,613	24,502	186,539	143,800	137,388	2,214,544
Dispositions at Court Appearance or Trial Convictions	400.400	4 4 9 7	5 650	72 470	25 740	46.004	cc2 442
Guilty Plea or Nolo Contendere	498,468	4,107	5,658	72,479	35,749	46,981	
By the Court	102,968	1,334 29	3,029 19	7,402 606	6,514 158	8,829	
By the Jury Acquittals	5,931	29	19	000	129	614	7,357
By the Jury	29,207	221	1,540	598	543	923	33,032
By the Court	296	7	3	93	13	54	
Dismissed by Prosecution	246,235	4,200	1,795	59,937	13,662	51,291	377,120
Total Dispositions at Court Appearance or Trial	883,105	9,898	12,044	141,115	56,639	108,692	1,211,493
Compliance Dismissals							
After Driver Safety Course	402,185						402,185
After Deferred Disposition	560,694	3,391	9,437	26,819	21,976	19,006	
After Teen Court	3,643	10	12	1,118	441	312	
After Tobacco Awareness Course				0	474		474
After Treatment for Chemical Dependency				1,435	1,435		2,870
After Proof of Financial Responsibility	106,462						106,462
All Other Transportation Code Dismissals	224,710	2,311	3,456	2,469	7,487	11,191	
Total Compliance Dismissals	1,297,694	5,712	12,905	31,841	31,813	30,509	1,410,474
All Other Dispositions	118,151	3,520	1,097	17,335	15,562	9,824	165,489
Total Cases Disposed	3,926,652	113,743	50,548	376,830			
Cases Placed on Inactive Status	1,442,916	18,740	13,714	220,041	156,522	120,600	
Cases Pending end of year							
Active Cases	4,190,587	375,731	41,024	851,700	481,484	588,124	6,528,650
Inactive Cases	4,787,125	146,082	31,765	927,858		353,806	
Show Cause Hearings Held	290,077	3,468	3,575	20,757	22,082	15,426	355,385
Cases Appealed							
After Trial	14,442	294	22	523	5,376	1,741	22,398
Without Trial	10,845	266	24	400	2,378	1,661	

	Total
Cases Pending beginning of year	
Active Cases	674,126
Inactive Cases	592,699
Docket Adjustments	21,212
Cases Added	
New Cases Filed	633,049
Cases Reactivated	10,195
All Other Cases Added	90
Total Cases On Docket	1,338,672
Dispositions	
Uncontested Civil Fines or Penalties	335,008
Default Judgments	160,830
Agreed Judgments	4,640
Trial/Hearing by Judge/Hearing Officer	58,974
Trial by Jury	1
Cases Dismissed for Want of Prosecution	39,618
All Other Dispositions	4,138
Total Cases Disposed	603,209
Cases Placed on Inactive Status	43,154
Cases Pending end of year	
Active Cases	717,043
Inactive Cases	575,884
Cases Appealed	
After Trial	57
Without Trial	101

Juvenile/Minor Activity

Beginning of Year through End of Year	Total Cases
Transportation Code Cases Filed	42,307
Non-Driving Alcoholic Beverage Code Cases Filed	15,795
Driving Under the Influence of Alcohol Cases Filed	1,059
Drug Paraphernalia Cases Filed	3,783
Tobacco Cases Filed	2,156
Failure to Attend School Cases Filed	541
Education Code (Except Failure to Attend) Cases Filed	290
Violation of Local Daytime Curfew Ordinance Cases Filed	3,905
All Other Non-Traffic Fine-Only Cases Filed	16,844
Transfer to Juvenile Court	
Mandatory	139
Discretionary	437
Accused of Contempt and Referred to Juvenile Court (Delinquent Conduct)	171
Held in Contempt by Criminal Court (Fined and/or Denied Driving Privileges)	3,343
Juvenile Statement Magistrate Warnings	
Warnings Administered	749
Statements Certified	276
Detention Hearings Held	36
Orders for Non-Secure Custody Issued	152
Parent Contributing to Nonattendance Cases Filed	1,702

Beginning of Year through End of Year	Number Given	Requests for Counsel
Magistrate Warnings		
Class C Misdemeanors	285,903	
Class A and B Misdemeanors	137,290	34,278
Felonies	73,056	21,896

Beginning of Year through End of Year	Total Cases
Arrest Warrants Issued:	
Class C Misdemeanors	1,570,840
Class A and B Misdemeanors	43,115
Felonies	31,553
Capiases Pro Fine Issued	669,665
Search Warrants Issued	15,801
Warrants for Fire, Health and Code Inspections Filed	3,047
Examining Trials Conducted	1,275
Emergency Mental Health Hearings Held	1,326
Magistrate's Orders for Emergency Protection Issued	9,533
Magistrate's Orders for Ignition Interlock Device Issued	3,380
All Other Magistrate's Orders Issued Requiring Conditions for Release on Bond	5,467
Driver's License Denial, Revocation or Suspension Hearings Held	680
Disposition of Stolen Property Hearings Held	1,415
Peace Bond Hearings Held	58
Cases in Which Fine and Court Costs Satisfied by Community Service	
Partial Satisfaction	7,320
Full Satisfaction	46,907
Cases in Which Fine and Court Costs Satisfied by Jail Credit	519,803
Cases in Which Fine and Court Costs Waived for Indigency	28,369
Amount of Fines and Court Costs Waived for Indigency	\$7,287,329
Fines, Court Costs and Other Amounts	
Kept by City	\$457,930,091
Remitted to State	\$220,914,380
Total Collected	\$679,420,791

Appendix

Case Status and Clearance Rate Definitions	
Case Status	
Clearance Rate	
Case Type Categories	III
District Courts	
Criminal Docket	
Civil Docket	
Family Law Docket	IV
Juvenile Docket	
Statutory County Courts	V
Misdemeanor Case Docket	V
Felony Case Docket	V
Civil Docket	V
Family Law Docket	VI
Juvenile Docket	VI
Probate and Guardianship Docket	VI
Constitutional County Courts	VI
Criminal Docket	VI
Civil Docket	VI
Juvenile Docket	VII
Probate and Guardianship Docket	VII
Court-Ordered Mental Health Cases	VII
Justice Courts	VII
Criminal Docket	VII
Civil Docket	VIII
Municipal Courts	VIII
Criminal Docket	VIII
Civil Docket	VIII

Case Status and Clearance Rate Definitions

ALL TRIAL COURTS

CASE STATUS

For more specific information about the case status categories listed below, as well as definitions of the various disposition types, refer to the reporting instructions posted at http://www.txcourts.gov/reporting-to-oca/judicial-council-trial-court-activity-reports.aspx.

Cases Pending Beginning of Month-Active: The number of cases that were awaiting disposition at the beginning of the reporting period.

Cases Pending Beginning of Month–Inactive: The number of cases that had been classified as inactive at the beginning of the reporting period.

New Cases Filed: The number of cases that were filed with the court for the first time during the reporting period.

Reactivated: The number of cases that had previously been placed on inactive status, but were restored to the court's control during the reporting period. Further court proceedings in these cases could be resumed during the reporting period and proceed toward disposition. The rules for reactivating a case are the reverse of those for placing a case on inactive status, (e.g., the lifting of a stay, arrest of a defendant with an outstanding warrant, etc.).

All Other Cases Added (Reopened): The number of cases in which a judgment had previously been entered but which were restored to the court's pending caseload during the reporting period. These cases come back to the court due to the filing of a request to modify or enforce that existing judgment and a hearing before a judicial officer is requested to review the status of the case or initiate further proceedings in the case.

Total Cases on Docket: The sum of the number of new cases filed, cases appealed from lower courts, reactivated and reopened cases.

Total Dispositions: The number of cases for which an original entry of judgment has been entered during the reporting period. For cases involving multiple parties/issues, the disposition is not to be reported until all parties/issues have been resolved.

Placed on Inactive Status: The number of cases whose status was administratively changed to inactive during the reporting period due to events beyond the court's control. These cases were removed from court control, and the court could take no further action until an event restored the case to the court's active pending caseload. Examples include cases in which a warrant of arrest was issued, a stay was issued while a defendant undergoes temporary or extended inpatient mental health treatment, or a stay was issued due to bankruptcy.

Cases Pending End of Month-Active: The number of cases that were awaiting disposition at the end of the reporting period.

Cases Pending End of Month-Inactive: The number of cases that had been classified as inactive at the end of the reporting period.

CLEARANCE RATE

Clearance Rate: The number of cases disposed or placed on inactive status divided by the number of cases added to the docket (including reactivated cases). The clearance rate is a measure of how effectively a court is disposing the cases added to its docket.

A clearance rate of 100 percent indicates that the court disposed of the same number of cases during the year as were added to the docket during the year, resulting in no changes to the court's case backlog.

Formula:

Number of cases disposed + number of cases placed on inactive status

divided by

number of new cases filed + number of cases reactivated + cases appealed from lower courts + all other cases added

Case Type Categories

DISTRICT COURTS

CRIMINAL DOCKET

A criminal case is counted as one defendant per indictment or information. For example, if an indictment names more than one defendant, there is more than one case; three defendants named in one indictment equals three cases. If the same defendant is charged in more than one indictment, even if for the same criminal episode, there is more than one case; the same person named in four indictments equals four cases. Finally, if an indictment contains more than one count (Art. 21.24, Code of Criminal Procedure), only one case per person named in the indictment is reported. The case is reported under the classification for the most serious offense alleged.

The case type categories are:

CAPITAL MURDER: An offense under Penal Code Sec. 19.03 (Capital Murder).

MURDER: An offense under Penal Code Sec. 19.02 (Murder).

OTHER HOMICIDES: An offense under Penal Code Sec. 19.04 (Manslaughter), 19.05 (Criminally Negligent Homicide), or 49.08 (Intoxication Manslaughter).

ASSAULT OR ATTEMPTED MURDER: A felony offense under Penal Code Sec. 22.01 (Assault), 22.04 (Injury to a Child, Elderly Individual or Disabled Individual), 22.05 (Deadly Conduct), 22.07 (Terroristic Threat), or 22.08 (Aiding Suicide); an offense under Penal Code Sec. 22.015 (Coercing, Soliciting or Inducing Gang Membership), 22.02 (Aggravated Assault), 22.041 (Abandoning or Endangering Child), 22.09 (Tampering with Consumer Product), or 22.11 (Harassment by Persons in Certain Correctional Facilities; Harassment of Public Servant); or an offense of Attempt (as defined in Sec. 15.01) to Commit: Murder (19.02) or Capital Murder (19.03).

SEXUAL ASSAULT OF AN ADULT: An offense under Penal Code Sec. 22.011 (Sexual Assault) or 22.021 (Aggravated Sexual Assault) where the victim is an adult (17 years or older).

INDECENCY OR SEXUAL ASSAULT OF A CHILD: An offense under Penal Code Secs. 22.011 (Sexual Assault) or 22.021 (Aggravated Sexual Assault) where the victim is a child (younger than 17 years); an offense under Sec. 21.02 (Continuous Sexual Abuse of Young Child or Children); an offense under Sec. 21.11 (Indecency with a Child); or an offense under Sec. 21.12 (Improper Relationship Between Educator and Student).

FAMILY VIOLENCE ASSAULT: A **felony** offense under Penal Code Sec. 22.01(b)(2) against a person whose relationship to the defendant is described by Sec. 71.0021(b), 71.003, or 71.005 of the Family Code.

AGGRAVATED ROBBERY OR ROBBERY: An offense under Penal Code Sec. 29.03 (Aggravated Robbery) or 29.02 (Robbery).

BURGLARY: A **felony** offense under Penal Code Sec. 30.02 (Burglary) or 30.04 (Burglary of Vehicles).

THEFT: A **felony** offense under Ch. 31 of the Penal Code, **except** when the property involved is a motor vehicle; or a **felony** offense under Sec. 32.31 (Credit Card Abuse or Debit Card Abuse) or 33A.04 (Theft of Telecommunications Service).

AUTOMOBILE THEFT: A **felony** offense under Penal Code Sec. 31.03 (Theft) if the property involved is a motor vehicle, or an offense under Sec. 31.07 (Unauthorized Use of a Vehicle).

DRUG SALE OR MANUFACTURE: A **felony** offense under the Texas Controlled Substances Act (Ch. 481, Health and Safety Code), Ch. 482, Health and Safety Code (Simulated Controlled Substances), the Texas Dangerous Drugs Act (Ch. 483, Health and Safety Code), or Ch. 485, Health and Safety Code (Abusable Volatile Chemicals) for the manufacture, delivery, sale, or possession with intent to deliver or sell a drug or controlled substance.

DRUG POSSESSION: A **felony** offense for possession under the Texas Controlled Substances Act (Ch. 481, Health and Safety Code) or the Texas Dangerous Drugs Act (Ch. 483, Health and Safety Code), other than possession with intent to deliver or sell.

FELONY D.W.I.: A **felony** offense under Penal Code Sec. 49.04 (Driving While Intoxicated), 49.045 (Driving While Intoxicated with Child Passenger), or 49.09 (Enhanced Offenses and Penalties). Also include an offense under Penal Code Sec. 49.07 (Intoxication Assault) when the case involves a motor vehicle.

OTHER FELONIES: A **felony** offense not clearly identifiable as belonging in one of the preceding categories, including cases previously categorized as forgery.

ALL MISDEMEANORS: Any offense classified as a misdemeanor.

CIVIL DOCKET

A civil case, unlike a criminal case, does not depend on the number of persons involved. Instead, each separate suit, normally commenced by the filing of the plaintiff's original petition, defines an individual civil case.

The case type categories are:

INJURY OR DAMAGE—MOTOR VEHICLE: All cases for damages associated in any way with a motor vehicle (automobile, truck, motorcycle, etc.), with or without accompanying personal injury. Examples include personal injury, property damage, and wrongful death cases that involve motor vehicles.

INJURY OR DAMAGE—MEDICAL MALPRACTICE: Cases that allege misconduct or negligence by a person or entity in the medical profession (doctors, nurses, physician assistants, dentists, etc. and their firms: hospitals, nursing homes, etc.) acting in a professional capacity, thereby causing physical or financial harm.

INJURY OR DAMAGE—OTHER PROFESSIONAL MALPRACTICE: Cases that allege misconduct or negligence by a person or entity not in the medical profession (lawyers, accountants, architects, etc. and their firms) acting in a professional capacity, thereby causing physical or financial harm.

INJURY OR DAMAGE—PRODUCT LIABILITY—ASBESTOS/SILICA: Cases involving the alleged responsibility of the manufacturer or seller for an injury caused to a person or property by exposure to, or ingestion

of, asbestos or silica or an alleged breach of duty to provide suitable instructions to prevent injury.

INJURY OR DAMAGE—OTHER PRODUCT LIABILITY: All other cases, not involving asbestos or silica, involving the alleged responsibility of the manufacturer or seller of an article for an injury caused to a person or property by a defect in, or the condition of, the article sold or an alleged breach of duty to provide suitable instructions to prevent injury.

OTHER INJURY OR DAMAGE: All other cases not falling into categories above alleging an injury or wrong committed against a person, their reputation, or their property by a party who either did something that he was obligated not to do or failed to do something that he was obligated to do. Examples include damages on premises, "slip-and-fall" cases, construction damages, assault, battery, animal attack, vandalism, slander/libel/defamation, malicious prosecution, and false imprisonment.

REAL PROPERTY—**EMINENT DOMAIN:** Suits by a unit of government or a corporation with the power of eminent domain for the taking of private land for public use; or cases in which a property owner challenges the amount of remuneration offered by the government for the taking of a parcel of land.

OTHER REAL PROPERTY: All other cases involving real property. Examples include disputes over the ownership, use, boundaries, or value of real property, including trespass to try title.

CONTRACT—**CONSUMER/COMMERCIAL/DEBT:** Cases involving a buyer of goods or services bringing a suit against the seller for failure either to deliver said goods or services or to honor a warranty as promised in an expressed or implied contract. Also, cases involving a seller of goods or services bringing a suit against a buyer for failure to pay for said goods or services as promised in an expressed or implied contract (debt collection). Examples include agreements, breach of contract, contracts, fraud, notes, sworn accounts, debts, and assignment of creditors.

OTHER CONTRACT: All other cases involving a dispute over an agreement, express or implied, between two parties. Examples include employment cases (including discrimination, retaliation, termination, and other employment cases), landlord/tenant disputes, mortgage foreclosures, homeowners association disputes, etc.

CIVIL CASES RELATING TO CRIMINAL MATTERS: All civil cases associated with criminal matters, including bond forfeiture, expunction, nondisclosure, occupational license, seizure and forfeiture, extradition, contempt (in criminal cases only), and writ of habeas corpus (in criminal cases only) cases. Include petitions for relief from a firearms disability related to criminal cases (Sec. 574.088, Health and Safety Code).

OTHER CIVIL CASES: All non-tax civil cases not clearly identifiable as belonging in one of the preceding categories. Include occupational license cases in civil and family matters and cases appealing the finding of a lower court, department, or administrative agency (e.g., workers' compensation, business dissolution, liquor license appeal, etc.).

TAX CASES: Suits brought by governmental taxing entities against an individual or business for the collection of taxes.

FAMILY LAW DOCKET

A family law case is counted and reported when: 1) an original petition is filed (no matter how many parties or children are involved); 2) a show cause motion, motion to modify, or similar motion is filed following entry of original judgment; or 3) some other case is filed.

The case type categories are:

DIVORCE—CHILDREN: Suits brought by a party to a marriage to dissolve the marriage pursuant to Ch. 6, Family Code that also include a suit affecting the parent-child relationship due to the existence of children born or adopted of the marriage who are under 18 years of age or who are otherwise entitled to support as provided by Ch. 154, Family Code. Include petitions for annulment and petitions to declare a marriage void.

DIVORCE—**NO CHILDREN:** Suits brought by a party to a marriage to dissolve the marriage pursuant to Ch. 6, Family Code. Include petitions for annulment and petitions to declare a marriage void.

PARENT-CHILD—**NO DIVORCE:** Cases involving issues of custody, support, paternity, visitation (by parents, grandparents or other family members) that do not involve a current or previously decided divorce/marriage dissolution case. Include voluntary legitimation of paternity (Sec. 160.201, Family Code).

CHILD PROTECTIVE SERVICES: Cases filed under Ch. 262 of the Family Code on behalf of the Department of Family and Protective Services; a motion in aid of investigation filed under Sec. 261.303 of the Family Code; a motion to participate filed under Sec. 264.203 of the Family Code; or a civil action filed by the Department requesting a determination of an at-risk child under Sec. 264.303 of the Family Code.

TERMINATION OF PARENTAL RIGHTS: Cases filed under Ch. 161 of the Family Code requesting that the court extinguish the legal relationship of parent and child.

ADOPTION: Cases filed under Ch. 162 of the Family Code requesting the establishment of a new, permanent relationship of parent and child between persons not having that relationship naturally. Include gestation agreements.

PROTECTIVE ORDERS—**NO DIVORCE:** Cases filed under Ch. 82, Family Code, requesting an order designed to limit or eliminate contact between two or more family/household members or individuals involved in a dating relationship.

TITLE IV-D—PATERNITY: Cases filed by the Title IV-D Agency (Office of Attorney General) requesting a determination of parentage under Ch. 160, Family Code and the setting of a child support obligation. These cases may also involve custody and visitation issues.

TITLE IV-D—SUPPORT ORDER: Cases filed by the Title IV-D Agency (Office of Attorney General) requesting the setting of a child support obligation where the parentage of the child has been established by an Acknowledgment of Paternity or the child was born during the marriage. These cases may also involve custody and visitation issues.

TITLE IV-D—UIFSA: Cases filed by the Title IV-D Agency (Office of the Attorney General) seeking to establish a Texas child support order. The issue of paternity may be addressed. UIFSA cases are distinguished by the fact that not all parties reside in Texas. Issues of custody and visitation are not generally involved.

ALL OTHER FAMILY CASES: Includes all cases filed under the Family

Code that are not reported elsewhere, including, but not limited to:

- Judicial bypass of parental notification of abortion (Sec. 33.003); Changes of name (Ch. 45);
- Adult adoptions (Sec. 152.502);
- Removal of disability of minority (Ch. 31);
- Removal of disability of minority for marriage (Sec. 2.103);
- Suits for parental liability for damages caused by conduct of child (Ch. 41); and
- Suits for liability for interference with possession of a child (Ch. 42).

POST-JUDGMENT MODIFICATION—CUSTODY: Post-judgment suits or motions filed pursuant to Subchapter B, Ch. 156, Family Code, for modification of an order that provides for the conservatorship of, possession of, or determination of residence of a child (e.g., motions to modify conservatorship [custody], motions to modify right to determine primary residence of child, motions for further orders of the court).

POST-JUDGMENT MODIFICATION—OTHER: Post-judgment suits or motions requesting modification of orders not involving custody of a child, including, but not limited to:

- Suits filed pursuant to Subchapter B, Ch. 156, Family Code for modification of an order that provides for the access to a child (motions to modify visitation privileges; motions to modify rights, privileges and duties of conservator);
- Suits filed pursuant to Subchapter C, Ch. 156, Family Code for modification of an order that provides for the support of a child (motions to modify or set child support; motions to terminate wage withholding; motions for further orders of the court); and
- Suits filed pursuant to Sec. 8.057, Family Code for modification of an order that provides for spousal maintenance (petition to terminate/modify order/writ of income withholding).

POST-JUDGMENT ENFORCEMENT: Post-judgment suits or motions requesting the enforcement of a final order, including, but not limited to:

- Motions filed pursuant to Ch. 157, Family Code to enforce a final order for conservatorship, child support, possession of or access to a child, property provisions, injunctions, or other provisions of a final order (e.g., motions for contempt; motions for enforcement of judgments or prior orders; motions to revoke community supervision/probation for failure to pay child support);
- Suits to enforce a divorce or annulment decree filed pursuant to Ch. 9, Family Code (petition for enforcement of property division; petitions to divide assets not divided on divorce or annulment; post-decree qualified domestic relations orders); and
- Suits to enforce spousal maintenance filed pursuant to Ch. 8, Family Code.

POST-JUDGMENT TITLE IV-D: Suits or motions filed by the Title IV-D agency (Office of the Attorney General) pursuant to Chs. 156, 157 or 159, Family Code, to enforce and/or modify a child support obligation.

TITLE IV-D—PATERNITY: Cases filed by the Title IV-D Agency (Office of Attorney General) requesting a determination of parentage under Ch. 160, Family Code and the setting of a child support obligation. These cases may also involve custody and visitation issues. The pleading is most often styled *Petition to Establish the Parent-Child Relationship*.

TITLE IV-D—SUPPORT ORDER: Cases filed by the Title IV-D Agency (Office of Attorney General) requesting the setting of a child support obligation where the parentage of the child has been established by an Acknowledgment of Paternity or the child was born during the marriage. These cases may also involve custody and visitation issues. The pleading is most often styled *Suit Affecting the Parent-Child Relationship*.

TITLE IV-D—UIFSA: Cases filed by the Title IV-D Agency (Office of the Attorney General) seeking to establish a Texas child support order. The issue of paternity may be addressed. UIFSA cases are distinguished by the fact that not all parties reside in Texas. Issues of custody and visitation are not generally involved.

JUVENILE DOCKET

Juvenile cases are based upon petitions for adjudication of a child alleged to have engaged in delinquent conduct or conduct indicating a need for supervision (C.I.N.S.) as governed by Title 3 of the Texas Family Code.

Delinquent conduct cases are further broken down into case categories similar to the ones used in the Criminal section. See OCA's Required Reporting webpage (<u>http://www.txcourts.aov/reporting-to-oca/judicial-council-trial-court-activity-reports.aspx</u>) for full definitions.

STATUTORY COUNTY COURTS MISDEMEANOR CASE DOCKET

A criminal case is counted as one defendant per information or complaint. For example, if an information names more than one defendant, there is more than one case; three defendants named in one information equals three cases. If the same defendant is charged in more than one information, even if for the same criminal episode, there is more than one case; the same person named in four informations equals four cases. Finally, if an information contains more than one count (Art. 21.24, Code of Criminal Procedure) only one case per person named in the information is reported. The case is reported under the classification for the most serious offense alleged.

Case categories are identical to the ones used in the **CRIMINAL SECTION OF THE CONSTITUTIONAL COUNTY COURT REPORTS**.

FELONY CASE DOCKET

A criminal case is counted as one defendant per indictment or information. For example, if an indictment names more than one defendant, there is more than one case; three defendants named in one indictment equals three cases. If the same defendant is charged in more than one indictment, even if for the same criminal episode, there is more than one case; the same person named in four indictments equals four cases. Finally, if an indictment contains more than one count (Art. 21.24, Code of Criminal Procedure), only one case per person named in the indictment is reported. The case is reported under the classification for the most serious offense alleged.

Case categories are identical to the ones used in the **CRIMINAL SECTION OF THE DISTRICT COURT REPORTS**.

CIVIL DOCKET

A civil case, unlike a criminal case, does not depend on the number of persons involved. Instead, each separate suit, normally commenced by the filing of the plaintiff's original petition, defines an individual civil case.

Case categories are identical to the ones used in the CIVIL SECTION OF THE DISTRICT COURT REPORTS.

FAMILY LAW DOCKET

A family law case is counted and reported when: 1) an original petition is filed (no matter how many parties or children are involved); 2) a show cause motion, motion to modify, or similar motion is filed following entry of original judgment; or 3) some other case is filed.

Case categories are identical to the ones used in the **FAMILY SECTION OF THE DISTRICT COURT REPORTS**.

JUVENILE DOCKET

Juvenile cases are based upon petitions for adjudication of a child alleged to have engaged in delinquent conduct or conduct indicating a need for supervision (C.I.N.S.) as governed by Title 3 of the Texas Family Code.

Delinquent conduct cases are further broken down into case categories similar to the ones used in the Criminal section. See OCA's Required Reporting webpage (<u>http://www.txcourts.gov/reporting-to-oca/iudicial-council-trial-court-activity-reports.aspx</u>) for full definitions.

PROBATE AND GUARDIANSHIP DOCKET

These cases are governed by the Texas Probate Code, and include matters involving the probate of wills, the administration of estates, and guardianships. A single probate case may involve more than one person.

Case categories are identical to the ones used in the **PROBATE AND GUARDIANSHIP SECTION OF THE CONSTITUTIONAL COUNTY COURT REPORTS**.

COURT-ORDERED MENTAL HEALTH CASES

Sec. 574.014 of the Health and Safety Code requires a report to the Office of Court Administration on the number of applications for involuntary mental health commitment orders filed and the disposition of those cases. Information is also collected on applications seeking an order to authorize psychoactive medications.

Case categories are identical to the ones used in the **COURT-ORDERED MENTAL HEALTH SERVICES SECTION OF THE CONSTITUTIONAL COUNTY COURT REPORTS**.

CONSTITUTIONAL COUNTY COURTS

CRIMINAL DOCKET

A criminal case is counted as one defendant per information or complaint. For example, if an information names more than one defendant, there is more than one case; three defendants named in one information equals three cases. If the same defendant is charged in more than one information, even if for the same criminal episode, there is more than one case; the same person named in four informations equals four cases. Finally, if an information contains more than one count (Art. 21.24, Code of Criminal Procedure) only one case per person named in the information is reported. The case is reported under the classification for the most serious offense alleged.

The case type categories are:

D.W.I.—**FIRST OFFENSE**: An offense under Sec. 49.04, Penal Code (Driving While Intoxicated).

D.W.I.—SECOND OFFENSE: A second offense of driving while intoxicated (Sec. 49.04, Penal Code) under Sec. 49.09, Penal Code (Enhanced Offenses and Penalties).

THEFT: A misdemeanor offense under Ch. 31 (Theft) of the Penal Code,

except Sec. 31.06, or an offense under Penal Code Sec. 33A.04 (Theft of Telecommunications Service).

THEFT BY CHECK: Any offense of theft or theft of service in which the defendant allegedly obtained property or secured performance of service by issuing or passing a check or similar sight order for the payment of money, when the issuer did not have sufficient funds in or on deposit with the bank or other drawee for the payment in full of the check or order as well as all other checks or orders then outstanding (Sec. 31.06, Penal Code). Also included are appeals of cases brought under Sec. 32.41, Penal Code (Issuance of Bad Checks).

DRUG POSSESSION—MARIJUANA: A misdemeanor offense under Sec. 481.120 (Delivery of Marijuana), Sec. 481.121 (Possession of Marijuana) or Sec. 481.134(f) (Drug Free Zones), Health and Safety Code.

DRUG POSSESSION—OTHER: Any other misdemeanor offense for possession, manufacture, delivery, sale, or possession with intent to deliver or sell a drug or controlled substance under the Texas Controlled Substances Act (Ch. 481, Health and Safety Code), the Texas Dangerous Drug Act (Ch. 483, Health and Safety Code), or Ch. 485 (Abusable Volatile Chemicals), Health and Safety Code.

FAMILY VIOLENCE ASSAULT: A misdemeanor offense under Penal Code Sec. 22.01(a)(1) against a person whose relationship to the defendant is described by Sec. 71.0021(b), 71.003, or 71.005 of the Family Code.

ASSAULT—OTHER: Any other **misdemeanor** offense under Ch. 22 of the Penal Code.

TRAFFIC: Violations of the provisions of Title 7, Transportation Code and related statutes, **except** D.W.I. Sec. 49.04 (or Sec. 49.09 for a subsequent offense), Penal Code, and Sec. 521.457, Transportation Code (Driving While License Invalid).

D.W.L.S./D.W.L.I.: An offense under Sec. 521.457, Transportation Code (Driving While License Invalid).

OTHER MISDEMEANOR CASES: A misdemeanor not clearly identifiable as belonging in one of the preceding categories.

CIVIL DOCKET

A civil case, unlike a criminal case, does not depend on the number of persons involved. Instead, each separate suit, normally commenced by the filing of the plaintiff's original petition, defines an individual civil case.

The case type categories are:

INJURY OR DAMAGE—MOTOR VEHICLE: All cases for damages associated in any way with a motor vehicle (automobile, truck, motorcycle, etc.), with or without accompanying personal injury. Examples include personal injury, property damage, and wrongful death cases that involve motor vehicles.

OTHER INJURY OR DAMAGE: All other cases alleging an injury or wrong committed against a person, their reputation, or their property by a party who either did something that he was obligated not to do or failed to do something that he was obligated to do. Examples include damages on premises, "slip-and-fall" cases, construction damages, assault, battery, animal attack, vandalism, slander/libel/defamation, malicious prosecution, and false imprisonment.

REAL PROPERTY: Cases involving disputes over the ownership, use, boundaries, or value of real property.

CONTRACT—**CONSUMER/COMMERCIAL/DEBT:** Cases involving a buyer of goods or services bringing a suit against the seller for failure either to deliver said goods or services or to honor a warranty as promised in an expressed or implied contract. Also, cases involving a seller of goods or services bringing a suit against a buyer for failure to pay for said goods or services as promised in an expressed or implied contract (debt collection). Examples include agreements, breach of contract, contracts, notes, sworn accounts, debts, and assignment of creditors.

CONTRACT—LANDLORD/TENANT: Cases alleging a breach of contract (lease) between a landlord and tenant, including unlawful detainer.

OTHER CONTRACT: All other cases involving a dispute over an agreement, express or implied, between two parties. Examples include employment cases (including discrimination, retaliation, termination, and other employment cases), fraud, mortgage foreclosures, homeowners association disputes, etc.

CIVIL CASES RELATING TO CRIMINAL MATTERS: All civil cases associated with criminal matters, including bond forfeiture, nondisclosure, occupational license, seizure and forfeiture, contempt (in criminal cases only), and writ of habeas corpus (in criminal cases only) cases. Include petitions for relief from a firearms disability related to a criminal case (Sec. 574.088, Health and Safety Code).

ALL OTHER CIVIL CASES: All other civil cases not clearly identifiable as belonging in one of the preceding categories. Include petitions for relief from a firearms disability related to an involuntary mental health commitment case (Sec. 574.088, Health and Safety Code).

JUVENILE DOCKET

Juvenile cases are based upon petitions for adjudication of a child alleged to have engaged in delinquent conduct or conduct indicating a need for supervision (C.I.N.S.) as governed by Title 3 of the Texas Family Code.

Delinquent conduct cases are further broken down into case categories similar to the ones used in the Criminal section. See OCA's Required Reporting webpage (<u>http://www.txcourts.gov/reporting-to-oca/iudicial-council-trial-court-activity-reports.aspx</u>) for full definitions.

PROBATE AND GUARDIANSHIP DOCKET

These cases are governed by the Texas Probate Code, and include matters involving the probate of wills, the administration of estates, and guardianships. A single probate case may involve more than one person.

The case type categories are:

INDEPENDENT ADMINISTRATION: A proceeding to probate a will and for issuance of letters testamentary under Probate Code Sec. 145(b), or an estate opened under Probate Code Secs. 145(c), 145(d) or 145(e).

DEPENDENT ADMINISTRATION: An estate opened under Probate Code Sec. 178. These estate cases require court monitoring. Also include applications to appoint a temporary administrator under Ch. VI, Probate Code.

ALL OTHER ESTATE PROCEEDINGS: Other proceedings involving the handling or transfer of property by reason of the death of an individual.

GUARDIANSHIP: Cases involving the establishment of, or a controversy over, the relation existing between a person (guardian) lawfully invested with the power and charged with the duty of taking care of the rights of a minor or adult (ward) who is considered by the court as incapable of caring for himself/herself.

ALL OTHER CASES: All other cases not clearly identifiable as belonging in one of the preceding categories. Include petitions for relief from a firearms disability related to a guardianship case (Sec. 574.088, Health and Safety Code).

COURT-ORDERED MENTAL HEALTH CASES

Sec. 574.014 of the Health and Safety Code requires a report to the Office of Court Administration on the number of applications for involuntary mental health commitment orders filed and the disposition of those cases. Information is also collected on applications seeking an order to authorize psychoactive medications.

The case type categories are:

TEMPORARY MENTAL HEALTH SERVICES: Applications for commitment under Sec. 574.034(a) or 574.034(b), Health and Safety Code for not longer than 90 days. Do not include requests for modification of existing commitment orders.

EXTENDED MENTAL HEALTH SERVICES: Applications for commitment under Sec. 574.035(a) or 574.035(b), Health and Safety Code for greater than 90 days, but not longer than 12 months. Do not include requests for modification of existing commitment orders.

MODIFICATION—INPATIENT TO OUTPATIENT: Applications for the modification of an existing order for commitment for inpatient services to provide for commitment for outpatient services (Sec. 574.061, to provide for commitment for outpatient services (Sec. 574.061, Health and Safety Code).

MODIFICATION—OUTPATIENT TO INPATIENT: Applications for the modification of an existing order for commitment for outpatient services to provide for commitment for inpatient services (Sec. 574.065(d)(2), Health and Safety Code).

ORDER TO AUTHORIZE PSYCHOACTIVE MEDICATIONS: Applications seeking an order authorizing, reauthorizing or modifying the administration of psychoactive medication (Sec. 574.106, Health and Safety Code).

JUSTICE COURTS

CRIMINAL DOCKET

A criminal case is reported based on the number of defendants named in a complaint. For example, if one defendant is charged in more than one complaint, it is counted as more than one case; the same person named in four separate complaints equals four cases. When a clerk receives a citation with multiple offenses listed, each offense is a separate charge and must be alleged on separate complaints; each complaint is therefore counted as a separate case.

The case type categories are:

TRAFFIC MISDEMEANORS: Cases relating to motor vehicle operation or ownership for which the maximum punishment does not involve confinement in jail or prison (i.e., class C misdemeanors).

Non-Parking. Cases involving violations of the provisions of Title 7, Transportation Code and related statutes that do not involve parking (e.g., speeding, passing a school bus, driving without a valid inspection sticker, driving with an expired or no driver's license).

Parking. Cases involving violations of Secs. 545.301 through 545.304,

Ch. 681 or Ch. 683, Transportation Code and related statutes concerning the improper stopping, standing, or parking of a vehicle (e.g., parking in an intersection, parking within 15 feet of a fire hydrant, parking where an official sign prohibits parking).

County Ordinance. Cases involving violations of traffic or parking-related ordinances enacted by the county (e.g., vehicle weight limitations set by the county pursuant to Transportation Code, Sec. 621.301).

NON-TRAFFIC MISDEMEANORS: Cases not involving traffic or parking violations for which the maximum punishment does not involve confinement in jail or prison.

Penal Code. Cases involving laws enacted by the Texas Legislature that are set out in the Penal Code (e.g., disorderly conduct, public intoxication, theft of property valued at less than \$50).

Other State Law. Cases involving laws enacted by the Texas Legislature that are set out in statutes other than the Penal Code (e.g., Alcoholic Beverage Code, Education Code, Health and Safety Code, Occupations Code, Parks and Wildlife Code, etc.).

County Ordinance. Cases involving ordinances enacted by the county (e.g., building codes, zoning, sanitation, and animal ordinances).

CIVIL DOCKET

A civil case, unlike a criminal case, does not depend on the number of persons involved. Instead, each separate suit, normally commenced by the filing of the plaintiff's original petition, defines an individual civil case.

The case type categories are:

SMALL CLAIMS SUITS: Includes all suits for the recovery of money (damages or debt up to \$10,000) brought to the justice of the peace as judge of the Small Claims Court in accordance with Ch. 28 of the Government Code.

FORCIBLE ENTRY AND DETAINER (EVICTIONS): Includes all suits for eviction (recovery of possession of premises) brought under the authority of Government Code, Sec. 27.031; Property Code, Secs. 24.001-24.011; and Rules of Civil Procedure, Rules 738-755.

OTHER CIVIL SUITS: Includes all other suits within the civil jurisdiction of the justice court, including those for recovery of money (damages or debt up to \$10,000) and for foreclosure of mortgages and enforcement of liens on personal property in cases in which the amount in controversy is otherwise within the justice court's jurisdiction as provided by Sec. 27.031 of the Government Code.

MUNICIPAL COURTS

CRIMINAL DOCKET

A criminal case is reported based on the number of defendants named in a complaint. For example, if one defendant is charged in more than one complaint, it is counted as more than one case; the same person named in four separate complaints equals four cases. When a clerk receives a citation with multiple offenses listed, each offense is a separate charge and must be alleged on separate complaints; each complaint is therefore counted as a separate case.

The case type categories are:

TRAFFIC MISDEMEANORS: Cases relating to motor vehicle operation or ownership for which the maximum punishment does not involve

confinement in jail or prison (i.e., class C misdemeanors).

Non-Parking. Cases involving violations of the provisions of Title 7, Transportation Code and related statutes that do not involve parking (e.g., speeding, passing a school bus, driving without a valid inspection sticker, driving with an expired or no driver's license).

Parking. Cases involving violations of Sec. 545.301 through 545.304, Ch. 681 or Ch. 683, Transportation Code and related statutes concerning the improper stopping, standing, or parking of a vehicle (e.g., parking in an intersection, parking within 15 feet of a fire hydrant, parking where an official sign prohibits parking).

City Ordinance. Cases involving violations of traffic or parking-related ordinances enacted by municipalities.

NON-TRAFFIC MISDEMEANORS: Cases not involving traffic or parking violations for which the maximum punishment does not involve confinement in jail or prison.

Penal Code. Cases involving laws enacted by the Texas Legislature that are set out in the Penal Code (e.g., disorderly conduct, public intoxication, theft of property valued at less than \$50).

Other State Law. Cases involving laws enacted by the Texas Legislature that are set out in statutes other than the Penal Code (e.g., Alcoholic Beverage Code, Education Code, Health and Safety Code, Occupations Code, etc.).

City Ordinance. Cases involving ordinances enacted by municipalities (e.g., building codes, zoning laws, dog ordinances). Ordinance violations involving litter, fire safety, zoning, public health, and sanitation are punishable by fines only, up to a maximum of \$2,000. Punishment for violation of other types of city ordinances is limited to fines only, not to exceed \$500.

CIVIL DOCKET

A civil case, unlike a criminal case, does not depend on the number of persons involved. Instead, each separate suit, normally commenced by the filing of the plaintiff's original petition, defines an individual civil case.

Civil cases are those involving all complaints, citations or suits within the civil or administrative jurisdiction of the municipal court, including red light camera, vehicle parking and stopping (Transportation Code, Ch. 682), dangerous dog, substandard building, and abandoned motor vehicle cases, as well as any other cases involving the enforcement of health and safety and nuisance abatement ordinances. Bond forfeiture (nisi) proceedings conducted pursuant to Code of Criminal Procedure, Art. 22.02 are also included.



Published by the OFFICE OF COURT ADMINISTRATION DAVID SLAYTON, ADMINISTRATIVE DIRECTOR 205 W. 14TH STREET, SUITE 600 POST OFFICE BOX 12066 AUSTIN, TEXAS 78711-2066 (512) 463-1625 FAX: (512) 463-1648



<u>www.txcourts.gov</u> <u>www.facebook.com/TXOCA</u> <u>www.linkedin/company/texas-office-of-court-administration</u>

www.twitter.com/TXCourts

The Office of Court Administration is an equal opportunity employer and does not discriminate on the basis of race, color, national origin, sex, religion, age or disability in employment or the provision of services.