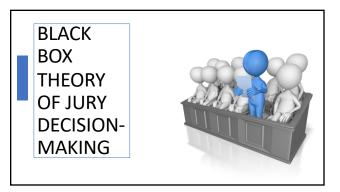
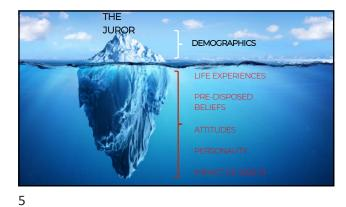


## Jury Decision-Making Basics



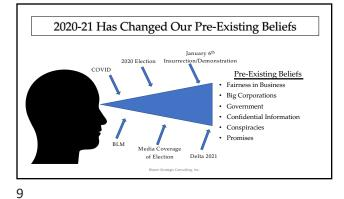












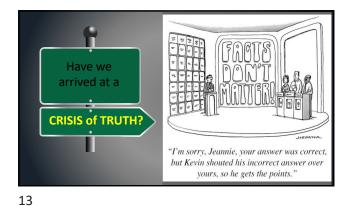


## Political Polarization – go with political alliance Fake News Has Infected Everything Information Speed & Amount – too much Social Media as Echo Chamber- No Consequences Desire for Certainty in Uncertain Times Rise of Conspiracy Theories to fill in Blanks Financial Hardships create an "us vs. them" Manifestation of the "Trump Effect" Distrust of Experts/Authority

10

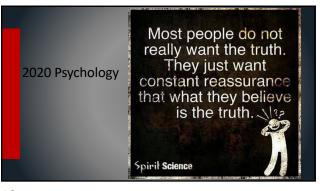


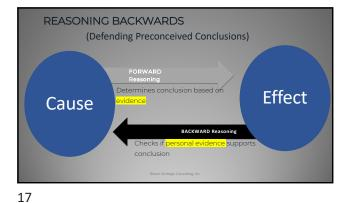


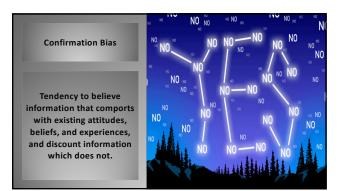






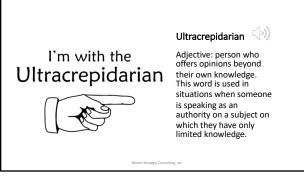






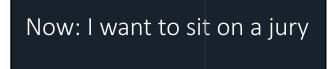














Now: Corporations have all the money and can do what they want

Then: The Defendant follow policy – they WIN

27

Now: The Defendant should change the policy – they LOSE



30

26

Now: Death of the Expertone's own beliefs are more powerful than another's expertise Then: Damages ingredients – "make them mad, make them sad"

32

Now: Another ingredient – "hold them accountable" Then: What does the Defense have to say about the money

34

Now: A Defendant offering an alternative damages calculation is an admission of wrongdoing

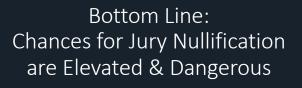


36



37

35



"Tyranny of the should's"

## What Kinds of Cases are Most Impacted?

- 1. Employment
  2. Patent & Trade
- Secret
- 3. Negligence
- 4. Defamation/Media

39

What Can We Do

How Does this Impact My Themes?

**Recent Texas Verdicts** 

Ft Bend, TX

Bell, TX

Tyler, TX

Reeves, TX

Plano, TX

Houston, TX

Houston, TX

Ft. Worth. TX

San Jacinto, TX

Wrongful Death

Wrongful Death

Wrongful Death

Gunshot Wound

Premise Liability/Assault

Dog bite

Back Injury

Paraplegia

Burn

\$220M

\$10M

\$5M

\$2.5M

\$21M

\$352M

\$85M

\$45M

Ś8M

• June '21

• July '21

• Aug '21

• Sept '21

• Oct '21

• Oct '21

• Oct '21

• Nov'21

• Nov '21

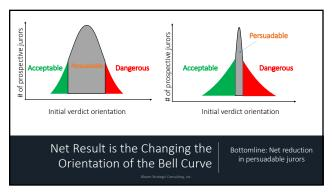
40

How Does this Impact Damages?

## How Does this Impact Jury Selection?

44





46

What Questions are Predictive Now from mock review-

- 1. If given the chance to lie or cheat, most people would? Strongly Agree – Agree – Disagree - Strongly Disagree
- 2. Lawsuits are necessary to keep companies honest when doing business?

Strongly Agree – Agree – Disagree - Strongly Disagree

- 3. Are you more guided by spirit or letter of the law?
- 4 Are you detail-oriented or a hig nicture thinker?

What's Predictive Now –

5. Do you feel like you are someone who worries a great deal about getting taken advantage of?

Strongly Agree – Agree – Disagree - Strongly Disagree

6. Do you believe that individuals or small businesses have little chance of protecting their interests when they conflict with large corporations?

Strongly Agree – Agree – Disagree - Strongly Disagree

48

How Does this Impact Witness Preparation? How Does this Impact Witness Preparation?





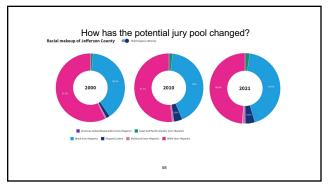
Notecard Justice
I voted for the:
Plaintiff/Prosecution
Defendant
Because:

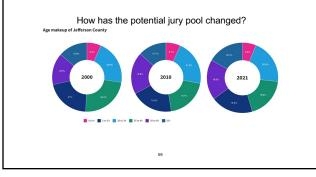


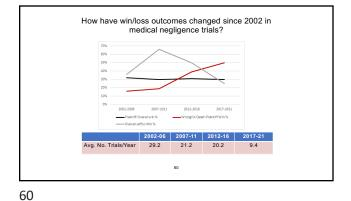


			o iurv n
At Topics	United States	Q Jofferson County, Alabama D	Q Alabama D
O Presidention par segure mile. 2020	93.4	637.0	49.2
1 HEOPLE			
Appointion			
O Provident Estimates, July 1 2021, (V2021)	A 335,493,745	A 167 523	A 5109.477
C Provintine estimates have And 1 2028 (20021)	A 111 440 101	A 414 TIT	
Propulation, percent change - April 1, 2020 (retimates basis) to July 1, 2021, (V3021)	0.015	6-1.05	
O Provision, Census, April 5, 2020	335,449,281	674.721	5.824.279
O Population, Census, April 1, 2010	208,718,838	455,468	4,778,736
top and Rex			
C Persona under 5 years, percent	A 175	Ó 1275	d 1.85
O Persons under 18 years, percent	A 22.2%	-A 22.8%	₫ 22.3N
O Persona 65 years and over, percent	@ 16.0%	0 79.7%	Q 17.67
O Fenale persona, persent	A 10.3%	A 12.11	A 15.45
Race and Hispanie Origin			
O White abree, percent	@ 75.8%		A 65.05
O Black or Alrican Jamerican alone, percent (a)	d 13.0%	& 43.8%	▲ 25.9 h
O American Indian and Aboka Native alone, percent (a)	Å 1.9%	Å 0.3%	4 9.7%
O Asian atome, percent (a)	@ 6.5%		& 5.65
Netve Hexaian and Other Pacific Islander alone, percent. [4]	<b>▲</b> 52%		
O Two or Mare Races, percent	@ 2.9%		
O Hapario ar Lalino, pansant (k)	@ 16.9%		
O White alone, not Hispanic or Latino, percent	▲ 58.2%	▲ 48.9%	△ 04.9%
Population Characteristics			
O VMerana, 2016-2022	17,635,450		
Forsign born persons, persent, 2916-2020	13.5%	3.8%	0.4%
Hausing			
C Housing units, July 1, 2925, (V2925)	542, 553,030		
O Owner-occupted housing unit rate, 2018-2020	04.4%		
Missian value of annum scoupied housing units, 2016-2020	\$229,800	\$165,000	\$143,600
O Median selected monthly owner costs with a montpage, 2016- 2020	81,621	1.342	15,18
Ø Median selected monthly owner costs -without a mortgage. 2016-2020	\$509		
O Median gross vert, 2016-2020	\$1.095		
O Building permits, 2021			

	DOIGHIU	ai Jeno	o iurv ı
An Nopice	United States	Q. Jafferson County, Alabama	Q Antono 🛛
O Population per sepure mile, 2020	93.8	607.0	99.2
Families & Uving Amangements			
O Households, 2019-2022	122,304,219	263.801	1,000,004
O Persona per household, 2016-2022	2.00	2.44	2.52
Corregin same house 1 year ago, percent of persons age 1     sears, 2010-2020	86.2%	84.5%	86.8%
C Language other than English spoken at home, percent of persons age 3 years+, 2010-2020	21.5%	5.8%	5.2%
Computer and Internet Use			
O Households with a computer, percent, 2010-2020	91.9%	875	87.9%
Households with a broadband internet subscription, percent, pres-2000	85.2%	83.0%	76.9%
Education			
High school graduate or higher, percent of persons age 25 yearsh, 2779-2020	86.5%	10.5%	86.9%
Backetor's degree or higher, percent of persons age 25 years+, 2016 2020	32.9%	24.1%	26.2%
Path			
O WITH a cloadeline under age 10 years, percent, 2210-2020	1/5	10.8%	
O Persons without health insurance, under ane 53 years, serviced	0.935	0.1115	@ 11.8%
Eccentry			
O In children factor Rosee, Israel, percent of population age 70 years*, 2016–2020	63.0%	11.05	17.2%
In cluitan labor force, female, percent of population age 15 yearsh, 2010-2020	38.4%	8125	\$2.5%
Total accommodation and facel services sales, 2211 (\$1,000)     O	998,297,877	1,810,889	14,527,647
Kote health care and social assistance receptorevenue, 2017     (\$1,000) 101	2.527.903.275	5,542,593	31,236,872
Cold transportation and warehousing receipturesesse, 2017 (\$1,0001 12)	895,225,411	1.912,855	6,990,180
O Yoshi vatari soles. 2017 (\$1,000) 101	4.548.001.481	16,346,528	03,740,433
O Total relationates per capita, 2017 111	\$11,224	111.002	\$13,067
Transportation			
Mean travel time to work (minutes), workers age 10 years+, 2016-2020	26.0	24.3	28.2
Income & Powerty			
O Median household morrie in 2020 dollars), 2010-2020	204,304	\$10,000	\$32,033
Per sapila inserve in past 12 membra (n 2020 dellars), 2016     2020	\$31,364	\$33,343	\$26,934
O Pesara in poverts, percent	A 11475	A 11/1	A 16.1%







	Average	Average	Average
	Plaintiff	Wrongful	Jeffco
	Award	Death Award	Award
2002-06	\$1,588,060	\$4,086,363	\$1,341,092
	(47)	(11)	(14)
2007-11	\$2,354,578	\$5,366,363	\$2,412,500
	(32)	(11)	(11)
2012-16	\$7,823,307	\$10,786,842	\$3,313,502
	(31)	(19)	(10)
2017-21	\$4,108,285	\$5,408,888	\$2,750,000
	(14)	(9)	(2)

